COMMINSURE PROTECTION

SUPPLEMENTARY COMBINED PRODUCT DISCLOSURE STATEMENT AND POLICY

Issue date: 8 April 2018

This Supplementary Combined Product Disclosure Statement (SPDS) and Policy supplements the information contained in the CommInsure Protection Combined Product Disclosure Statement (PDS) and Policy with issue date 17 September 2017. This SPDS should be read together with the PDS.

The following changes are made to the PDS:

1. Page 2

The fourth bullet point under the heading 'Risks' is deleted and replaced with the following:

If a Confirmation of Alternative Policy Terms is required from you and we don't receive it in time, your policy automatically ends and you won't be covered for future events.

2. Page 24

The section 'Important: confirming electronic applications' under the heading 'How to apply.' is deleted and replaced with the following:

Important: Electronic applications

If you applied for your policy electronically through your financial adviser via our online application process and alternative policy terms applied before the application was made, you'll need to provide us with a Confirmation of Alternative Policy Terms.

Please make sure you provide us with the Confirmation within 28 days of your policy commencing. If you don't, your policy will end. Your adviser can help you with this.

Also, if we accept your application online, your application documents, including the personal statement, will be made available to you. Please check that all information provided to us during the application process is accurate. If you don't believe it is, please contact us as soon as possible on **13 1056** between 8 am and 8 pm (Sydney time), Monday to Friday or by sending an email to LNBReturnedCorro@cba.com.au.

3. Page 49

Under the heading 'Option to convert', the second paragraph under 'Written Notice' is deleted.

4. Page 104

The fourth bullet point of 'General conditions for Continuation options' is deleted.

5. Page 105

The section 'Confirmation of Electronic Application and Personal Statement' is deleted and replaced with the following:

Confirmation of Alternative Policy Terms under electronic applications

This policy terminates at midnight on the date which is 28 days after the *date insured from* ('termination date') if:

- this policy was applied for electronically via our online application process and, before the application was made, alternative policy terms applied to the application as part of the process; and
- we did not receive, on or before the termination date, a Confirmation of Alternative Policy Terms in the form, and signed by the persons, required by us.

This Supplementary Combined Product Disclosure Statement (SPDS) and Policy is issued by the insurer, The Colonial Mutual Life Assurance Society Limited ABN 12 004 021 809 AFSL 235035 and Colonial First State Investments Limited ABN 98 002 348 352 AFSL 232468, the trustee of the Colonial First State FirstChoice Superannuation Trust ABN 26 458 298 557.





Combined Product Disclosure Statement (PDS) and Policy.

Issue date: 17 September 2017



Product Disclosure Statement

insurer, The Colonial Mutual Life Assurance Society Limited ABN 12 004 021 809 AFSL 235035 (referred to as 'CMLA', 'we', 'us' and 'our') and Colonial First State Investments Limited ABN 98 002 348 352 AFSL 232468, Superannuation Trust ABN 26 458 298 557 (the 'Trust', 'FirstChoice Trust'), (referred to as 'the trustee', or 'the trustee of the FirstChoice Trust').

CMLA and the trustee of the FirstChoice Trust take full responsibility for the whole of the PDS. A description of the cover available under each of these products is contained

This PDS helps you understand the various products which make up Commlnsure Protection. It provides important information about:

- Comminsure Protection.


owned but non-guaranteed subsidiaries of Commonwealth Bank of Australia ABN 48 123 123 124 (CBA). Apart from CMLA and the trustee of the FirstChoice Trust, neither CBA nor its subsidiaries are responsible for any of the statements Group) don't guarantee the Comminsure Protection products. Contributions to the Trust aren't deposits or other liabilities of CBA and its subsidiaries.

Trust, their principal office of administration is: Level 1, 11 Harbour Street Sydney NSW 2000 Phone: 13 1056 between 8 am and 8 pm (Sydney time), Monday to Friday

CMLA is responsible for the administration of Total Care Plan Super on behalf of the trustee of the FirstChoice Trust and provides insurance benefits to the FirstChoice Trust.

Changes in the law may result in changes to the information in this PDS. The examples and illustrations provided in this PDS are only intended to demonstrate how certain benefits are calculated. All benefits are determined in accordance with the relevant policy conditions and, for Total Care Plan Super, the FirstChoice Trust Deed.

After reading this PDS, you can apply for the products described in the PDS by following the steps outlined in 'How enters into or becomes insured under a contract of life insurance with Commlnsure, they have a 'Duty of Disclosure' as described on page 25.



Risks

There are a number of risks you should be aware of, including:

- the insurance cover you select may not provide the appropriate cover for all your needs.
- if you don't pay your premiums on time, we can cancel the policy and decline any claim for an event which arises after the cancellation.
- we may vary or may not pay a benefit if you have not complied with your duty of disclosure.
- if a Confirmation of Electronic Application and Personal Statement is required from you and we don't receive it in time, your policy automatically ends and you won't be covered for future events.
- income protection benefits won't be paid inside super if you are not gainfully employed when the disability occurs.
- if you have Total and Permanent Disablement (TPD) cover, from the policy anniversary date before your 65th birthday you are only covered for loss of independent existence (as defined on page 149) and no other condition.
- if you have Trauma Cover, from the policy anniversary date before your 70th birthday you are only covered for loss of independent existence (as defined on page 149) and no other condition.



Does a stepped or level premium structure suit me? 13 Ways to structure your cover - including examples of how a claim could impact other benefits or income 16 Waiting period 22 What exclusions apply? 23 Cooling off period 24 How to make a claim 100 How to make a complaint 111

Contents.

Risks	2
Overview	
Why Comminsure?	5
Getting started	6
Our insurance summary	8
Choosing the insurance that's right for you	12
How our insurance works	14
Setting up your policy	16
What exclusions apply?	23
How to apply	24
Cooling off period	24
Your duty of disclosure	25
Part A. Protecting your life	26
Life Care	28
TPD Cover	42
Trauma Cover	50
Part B. Protecting your income	
or your business	64
Income protection	66
Options and features	82
Benefit offsets, limitations and exclusions	88
Business Overheads Cover – Protecting your business	92

Port O Other relies conditions	0.0
Part C. Other policy conditions	96
Paying premiums How to make a claim	
Flexi-linking, split TPD and split IP	
General policy conditions	
Part D. Other things you need to know	
Taxation	
Changes and enquiries	
Changes to this PDS	
Responsible investment	
How to make a complaint	
Privacy of personal information	112
Part E. More information about	
Total Care Plan Super	114
Paying your premiums	115
Restrictions on access to benefits	116
Nominating beneficiaries	117
Information we send you	119
Providing your Tax File Number (TFN)	119
The trustee of the FirstChoice Trust	
Eligible Rollover Fund	
Family Law	121
Anti-Money Laundering and Counter Terrorism	101
Financing laws	121
Part F. Differences in insurance inside	
and outside super	122
Major differences between our insurance in and out	
of super	123
Definitions	126
General definitions	
Life insurance (lump sum) definitions	
Income protection and Business Overheads	
Cover definitions	
Medical definitions	
Interim Accident Cover Certificates	155

Overview.

This part contains

Why Comminsure?	5
Getting started	6
Our insurance summary	8
Choosing the insurance that's right for you	12
How our insurance works	14
Setting up your policy	16
What exclusions apply?	23
How to apply	24
Cooling off period	24
Your duty of disclosure	25



Why Comminsure?

Comminsure is one of the largest insurance providers in Australia with over four million customers. With roots dating back over 140 years, we have a history of financial strength, security and reliability.

Claims

In 2016, CommInsure paid more than \$1 billion in claims. That's over \$19 million in claims paid on average each week.

We paid these claims under our Retail. Direct and Group insurance policies.

Life Insurance Code of Practice

The Life Insurance Code of Practice (the Code) is the life insurance industry's commitment to customer service standards.

The Code has been voluntarily developed by the life insurance industry through the Financial Services Council to protect life insurance customers by:

- 1. Promoting higher standards of service
- 2. Providing benchmarks of consistency within the industry
- 3. Establishing a framework for professional behaviour and responsibilities.

The Code sets the standards life insurers are expected to meet when providing services to their customers. One such standard is the requirement for life insurers to be open, fair and honest. The Code also sets out timeframes for insurers to respond to claims, complaints and requests for information from customers.

The Code covers many aspects of a customer's relationship with their insurer, including:

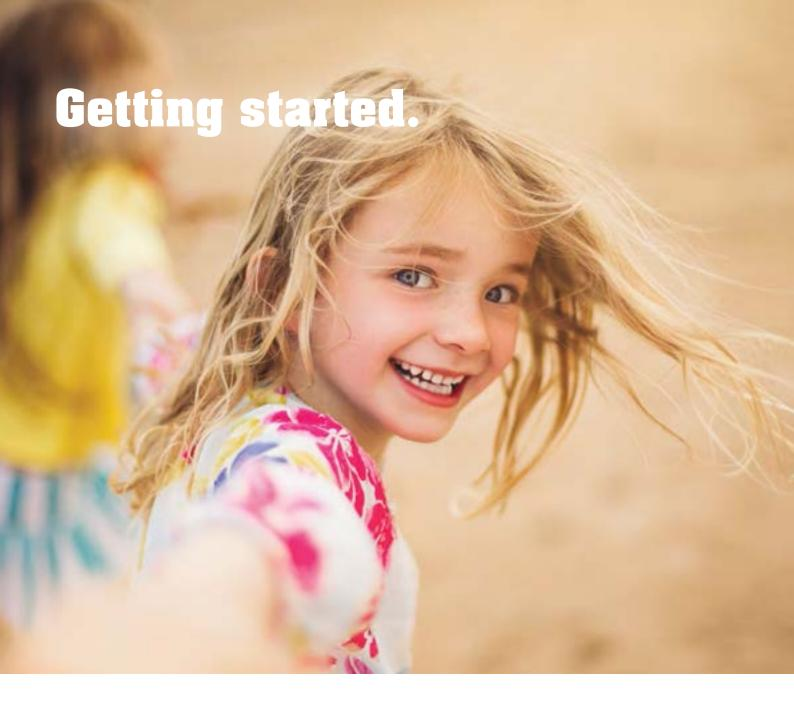
- communication standards
- product design and disclosure requirements
- sales practices and advertising
- buying, altering or policy cancellation practices
- claims practices
- providing assistance to those experiencing financial hardship or have additional needs
- complaint and dispute resolution.

Our Commitment

Comminsure is proud to be a signatory to the Code and is committed to doing the right thing for its customers. The Code is monitored by an independent committee, to ensure effective compliance by life insurers. Insurers can be sanctioned if they do not correct breaches of the Code.

For more information on the Code visit https://www.commbank.com.au/personal/insurance/life-insurance/life-insurance-code-of-practice.html





How to use this document

This is a combined PDS and Policy document. The entire document is a PDS but only certain parts of it contain the policy terms. The policy terms, which are our contract with you if a policy is issued, are in parts A, B, C and the Definitions section of this document.

This document has eight parts:

- Overview gives an overview of the types of insurance we offer and also explains how to choose cover combinations.
- Part A explains how our life, total and permanent disability (TPD) and trauma cover works. It also sets out the policy terms for these types of cover. Refer page 26.
- Part B explains how our income protection works, including our Business Overheads Cover. It also sets out the policy terms for this cover. Refer page 64.
- Part C tells you about the policy terms common to all our insurance products. Refer page 96.
- Part D tells you about other things you need to know, such as taxation and privacy. Refer page 106.

- Part E provides additional information on Total Care Plan Super. Refer page 114.
- Part F explains important considerations in taking your insurance inside super. Refer page 122.
- Definitions sets out our meanings of certain words and expressions used in this combined PDS and Policy document. Refer page 126.

Follow the colours

We've colour coded the different types of insurance described in this document to help you find what's relevant to you. (See opposite page)

If you already know what type of insurance you need, and you want to get straight into the details, the colour code will help you find the information you're looking for.

Need some help?

Your financial adviser will be able to help you choose the most appropriate insurance for you. If you don't have a financial adviser, simply call **1800 241 996** between 8.30 am to 6 pm (Sydney time), Monday to Friday or visit **commbank.com.au** to arrange for a financial adviser to contact you.





TPD Cover.

Pages 42-49



Trauma Cover.

Pages 50-63



Income protection.

Pages 66-91



Business Overheads.

Pages 92-95

Our insurance summary.

Put simply, we offer two main types of insurance:

- Life insurance which can cover you for death, terminal illness, total and permanent disability (TPD) and trauma (critical illness).
- Income protection which can cover you for loss of income or your business's fixed operating expenses in the event of disability.

Protecting your life

Life Care - leave something behind

Life Care pays a lump sum if you die or are terminally ill and likely to die within 24 months. On death, we provide an advance payment in some circumstances to help cover funeral expenses.

You can also take out Accidental Death Cover, which pays a lump sum if you die due to an accident.

If you have children you can take out Child Cover. Child Cover pays a lump sum if your child dies or is diagnosed with a child trauma condition (see page 61 for child trauma conditions).

If you're involved in a business, you can use Life Care to insure the key people and your investment in the business. You can also protect your business loan.

Life Care

	_
Entry age (next birthday)	
Stepped premium	16 to 71
Level premium	18 to 55
Expires on the policy anniversary before	you turn
Total Care PlanTotal Care Plan SuperSMSF Plan	99 80 99
Amount of cover	
Minimum	No minimum
Mandania	
Maximum	No maximum
Included benefits and features	No maximum
 Life Care benefit Terminal Illness benefit Advance Payment benefit 	Page 31 Page 31 Page 31
Included benefits and features Life Care benefit Terminal Illness benefit	Page 31 Page 31

Life Care

Available options	
Accidental Death Cover	Page 35
 Plan Protection 	Page 36
 Guaranteed Insurability (personal events) 	Page 36
 Guaranteed Insurability (business events) 	Page 38
 Business Safe Cover 	Page 38
 Child Cover 	Page 60

Accidental Death Cover

Entry age (next birthday)	
Stepped premium	16 to 71
Level premium	18 to 55
Expires on the policy anniversary before you turn	
◆ Total Care Plan	99
 Total Care Plan Super 	80

SMSF Plan Amount of cover

In super, Accidental Death Cover must be taken with Life Care and it can't exceed the amount of Life Care. Indexation may cause cover to exceed the maximum

99

Minimum	\$10,000
Maximum	\$1 million

Child Cover

Entry age (next birthday)

3 to 17

Expires on the policy anniversary before the child turns

18

Page 35

Amount of cover

Must be the same amount of cover for each child. Indexation may cause cover to exceed the maximum.

Minimum	\$10,000
Maximum	\$250,000

Nominating beneficiaries

Total and Permanent Disability (TPD) Cover – because sickness and accidents happen

TPD Cover pays a lump sum if you're totally and permanently disabled. There are different definitions of total and permanent disability that can apply, for example, if you're totally and permanently unable to engage in either your own or any occupation or you suffer loss of use of limbs or sight or loss of independent existence.

For the full definitions of TPD please refer to the definitions starting on page 128.

TPD Cover

Entry age (next birthday)	
Stepped premium	16 to 61
Level premium	18 to 55
Expires on the policy anniversary before you turn	
→ Total Care Plan	99
 Total Care Plan Super 	75
SMSF Plan	99

From the policy anniversary before you turn 65

- TPD only covers loss of independent existence. Please refer to the definition of loss of independent existence on page 149.
- TPD Cover under a split TPD policy outside super ends (see page 18 for an explanation of split TPD).

Amount of cover

If TPD Cover is a rider to Life Care it can't exceed the amount of Life Care. Indexation may result in cover exceeding the maximum.

Minimum	No minimum
Maximum	\$5 million

Available definitions

- Own occupation
- Any occupation
- Domestic duties

To be eligible for 'any' or 'own' occupation, you must be working outside the home for at least 20 hours per week. If you don't meet this requirement, you may be eligible for domestic duties TPD.

Included benefits and features	
→ TPD Cover benefit	Page 44
 Death benefit 	Page 45
 Severe Hardship Booster benefit 	Page 47
 Financial Planning benefit 	Page 47
 Loyalty Bonus benefit 	Page 47
 Accommodation benefit 	Page 48
 Automatic indexation 	Page 48
 Continuation option 	Page 48
Option to convert	Page 49

TPD Cover

Available options	
Plan Protection	Page 49
 Guaranteed Insurability (business events) 	Page 49
Business Safe Cover	Page 49

Trauma Cover - health is everything

Trauma Cover pays a lump sum if you are diagnosed with any one of our defined trauma conditions such as cancer, heart attack or stroke. Trauma Cover and Child Cover are not available inside super.

For the full range of trauma conditions covered and their specific meanings please refer to the 'Medical definitions' starting on page 146.

Trauma Cover

Entry age (next birthday)	
Stepped premium	16 to 66
Level premium	18 to 55

Expires on the policy anniversary before you turn

80

From the policy anniversary before you turn 70

Trauma only covers loss of independent existence. Please refer to the definition of loss of independent existence on page 149.

Amount of cover

Child Cover

If Trauma Cover is a rider to Life Care, it can't exceed the amount of Life Care. Indexation may result in cover exceeding the maximum.

Minimum	\$10,000	
Maximum	\$2 million	
Included benefits and features		
 Trauma Cover benefit 	Page 55	
 Loyalty Bonus benefit 	Page 56	
 Severe Hardship Booster benefit 	Page 57	
 Trauma Buy Back benefit 	Page 57	
 Financial Planning benefit 	Page 59	
 Accommodation benefit 	Page 59	
 Automatic indexation 	Page 59	
Available options		
 Trauma Plus Cover 	Page 55	
 Trauma Buy Back Plus 	Page 57	
Plan Protection	Page 60	
 Guaranteed Insurability (personal events) 	Page 60	
 Guaranteed Insurability (business events) 	Page 60	
 Business Safe Cover 	Page 60	

Page 60

Protecting your income

Income Protection - works when you can't

At its most basic, income protection pays up to 75% of your income when you're unable to perform all or part of your occupation due to sickness or injury. It can also pay up to 100% of your super to your nominated fund.

It also offers a host of features to help cover other costs that might come up in this situation.

If you don't qualify for full income protection because of your health, you may instead be eligible for our Essential Cover which is income protection for accidents only (not sickness). It's also generally a cheaper income protection option. Refer to page 77.

Income Protection

Entry age (next birthday)	
Stepped premium	
for expiry at policy anniversary before age 60	18 to 55
for expiry at policy anniversary before age 65	18 to 61
for expiry at policy anniversary before age 70	18 to 64
Level premium	18 to 55
Aviation	20 to 55
Specialist risk	18 to 50

Depending on the benefit period you have chosen, expires on the policy anniversary before you turn

60, 65 or 70

Monthly cover (based on occupational group)

Maximum cover includes any cover for super contributions. Indexation may cause cover to exceed these maximums. For more information on IP with a benefit period to age 70 please see page 22.

Occupation group	Minimum	Maximum
Occupations other than those in the groups below.		\$30,000*
Specialist risk – medium	\$1,500	\$10,000
Specialist risk – high		\$7,000
Heavy risk		\$7,000

*Note:

- In certain circumstances a higher maximum may apply.
- Some mining occupations have a maximum of \$10,000.

For more information, please speak to your adviser.

Income Protection

Work eligibility

You must be working full time or permanent part time for at least 20 hours per week.

Income Care Plus and Income Care Platinum aren't available for occupations we classify as heavy risk or specialist risk – high.

Benefit period to age 70 isn't available for occupations we classify as light manual, manual, heavy risk, aviation, specialist risk – medium and specialist risk – high.

Cover type

Inside super (aligned to superannuation law)

- Indemnity
- Agreed value

Outside super

- Indemnity
- Extended indemnity
- Agreed value
- Guaranteed agreed value

Waiting periods available

◆ 1 month
◆ 6 months

Benefit periods available

Most occupations

- 2 years
- 5 years
- to age 60, 65 or 70

Aviation

- 2 years
- 5 years
- to age 60

Heavy risk or Specialist risk

- 2 years
- 5 years

Income Protection

Income Care – included benefits and features		
Total Disability benefit	Page 72	
 Partial Disability benefit 	Page 72	
 Recurrent Disability benefit 	Page 73	
 Boosted Total Disability benefit 	Page 73	
 Medical Professionals benefit 	Page 74	
 Reward Cover benefit 	Page 75	
 Rehabilitation benefit 	Page 75	
 Unemployment Cover benefit for CBA Group loans 	Page 76	
 Death benefit 	Page 77	
 Waiving premiums while paying benefits 	Page 84	
 Premium waivers for personal circumstances 	Page 84	
 Waiver of waiting period for specific conditions 	Page 85	
 Automatic indexation 	Page 85	
 Guaranteed insurability 	Page 86	
 Reduced waiting period 	Page 86	
 Extended cover 	Page 87	
Continuation option	Page 87	

Income Care Plus - included benefits and features

All benefits in Income Care and:

 Specific Injuries benefit 	Page 78
 Crisis benefit 	Page 79
 Accommodation benefit 	Page 79
Family Support benefit	Page 80
 Home Care benefit 	Page 80
Rehabilitation Expenses benefit	Page 81
Bed Confinement benefit	Page 81
 Death benefit 	Page 81
 Transportation benefit 	Page 81
 Overseas Assist benefit 	Page 82
 Domestic Help benefit 	Page 82

Available options

Permanent Disablement Cover	Page 82
 Increasing Claim 	Page 83
 Accident 	Page 83
 Super Continuance 	Page 83

Income Care Platinum - included benefits and features

All benefits in Income Care Plus but with:

 a three-tier definition of Total Disability that allows you to claim the Total Disability benefit even if you're working in a reduced capacity 	Page 143
 a more flexible waiting period 	Page 71
 a more rigorous method of determining a partial disability benefit 	Page 72

Business Overheads Cover – keeps your business up when you're down

If you run your own business, taking time off because you're sick or injured can be disastrous.

Business Overheads Cover keeps things ticking over by helping to pay your business' regular fixed operating expenses while you're unable to work.

Business Overheads Cover can pay up to 100% of your fixed operating expenses.

Business Overheads

Entry age (next birthday)	
Stepped premium	18 to 61
Level premium	18 to 55
Expires on the policy anniversary before you turn	n
60 or 65	
Monthly cover	
Minimum	\$1,500
Maximum	\$40,000
Policy types	

Business Overheads Cover (not available in super)

Work eligibility

You must:

- be a self-employed business owner
- not be working from home and
- be responsible for the payment of eligible business expenses.

Business Overheads Cover isn't available for occupations we classify as heavy risk or specialist risk.

Waiting periods available			
A choice of:	1 month	3 months	
14 days	2 months	6 months	

Benefit period

Not applicable

Maximum payable

Up to twelve times the monthly benefit

Included benefits and features	
Business Overheads monthly benefit	Page 94
Reward Cover	Page 95
Waiving premiums	Page 95
Automatic indexation	Page 95

Choosing the insurance that's right for you.

When deciding which insurance is right for you, ask yourself these questions:

- 1. What type(s) of insurance do I need right now?
- 2. Should I hold insurance inside or outside of the superannuation environment?
- 3. Does a stepped or level premium structure suit me?
- 4. Would I like optional extras?
- 5. Have my circumstances and needs changed since I took out my current insurance?

I. What type(s) of insurance do I need right now?

Your financial adviser can help you decide which types of insurance you need, taking into account your individual objectives and financial situation.

Consider the following with your adviser:

If you're	Then
Single	safeguard your ability to earn an income if you're injured or sick
Double income, no kids	don't risk your current lifestyle if injury or sickness strikes
Family	with children depending on you for everything, protecting them and your partner against the financial impact of your death, sickness or injury becomes a priority
Retired	protect your nest egg, take care of yourself financially and leave something behind if you die
Running your own business	help make sure you can meet every day operating expenses as well as insuring your key staff

2. Should I hold insurance inside or outside of the superannuation environment?

You have the option to buy insurance inside or outside of super.

If you buy insurance outside of super, the policy is held by you in your name. If, on the other hand, you buy insurance inside super, the policy is held by a trustee of a super fund and you are a member of the fund and a life insured under the policy. Insurance inside super is governed by super law and the rules of the super fund.

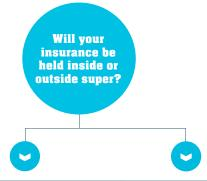
The following table helps explain the different structures.

What 'policy' applies?	Who is the policy owner?	Who is the life insured?
Outside super		
Total Care Plan Income Care Income Care Plus Income Care Platinum	An individual or company that is not a super fund trustee	An individual, whether the policy owner or another person
Inside super		
SMSF Plan	The trustee of a self-managed super fund (SMSF)	A member of the SMSF
Total Care Plan Super	Colonial First State Investments Limited, the trustee of the FirstChoice Trust	A member of the FirstChoice Trust

If you want to buy insurance inside super, you have two options:

- a) You can become a member of the Total Care Plan Super division of the FirstChoice Trust and the trustee of the FirstChoice Trust will hold the Total Care Plan Super insurance policy on your behalf. Your membership of the Total Care Plan Super division of the FirstChoice Trust provides insurance cover only and has no savings component.
- b) Have your SMSF purchase our SMSF Plan. The trustee of your SMSF buys the insurance policy from Commlnsure and holds the policy on your behalf. The payment of premiums for the SMSF Plan must be sourced from super and it's the SMSF trustee's responsibility to ensure this happens.

The diagram below explains the insurance outcomes you can access inside and outside super.



Inside		Outside
If owned by the trustee of the FirstChoice Trust Policy: Total Care Plan Super	If owned by the trustee of the SMSF Policy: SMSF Plan	If owned by an individual or company Policies: Total Care Plan Income Care Income Care Plus Income Care Platinum

Differences in the cover available inside super

Due to super law, we can't offer Trauma Cover, Child Cover, Business Overheads Cover and some of the features of our other cover types inside super. We explain the differences in more detail in Part F starting on page 122.

Why hold insurance inside super?

The main benefit is that you can pay your premiums using pre-tax income paid as a contribution to the super fund or with rollover money from another super fund – this can help improve cash flow. If you are taking out the SMSF Plan, premiums must be paid by the SMSF out of the fund's super monies.

Your financial adviser can help you decide whether to take all or part of your cover inside super. In the meantime, we've put all the information about this in the one place, so before making a decision please read Part F on page 122.

Total Care Plan Super rollover rebate

If you have insurance under Total Care Plan Super and you pay your premium using the super payment method, you may qualify for the rollover rebate of 15% (see page 115 for further details).

3. Does a stepped or level premium structure suit me?

You can choose between paying stepped or level premium rates.

Stepped premium

A stepped premium generally increases as you get older, reflecting the greater risk to us associated with age.

Level premium

Unlike a stepped premium rate, a level premium rate doesn't increase with your age. Level premium rates can change if you change your cover or if we adjust our premium rates, as explained on page 97.

If we increase premium rates, we will tell you before the increase occurs.

Making a choice

Whether you choose a stepped or level premium rate is a matter of preference.

While a level premium rate may cost more initially than a stepped premium rate, it offers more certainty than a stepped premium rate over the life of the policy, making it easier for you to plan your budget.

Depending on the duration of the policy, it's possible the comparative cost of a stepped premium rate will overtake the cost of a level premium rate.

Your financial adviser can show you how the premium rate type you choose affects the premiums you pay.

Your choice also affects the age at which you're eligible for entry to the different types of insurance protection (see 'Our insurance summary' starting on page 8).

For more information on your premium, please refer to page 97.

4. Would I like optional extras?

You can add a wide range of optional benefits to your CommInsure Protection insurance. These options usually cost more but some don't. You can find the optional benefits listed in the cover summary tables in Part A and Part B. For example, Plan Protection option is listed on page 36. Your financial adviser can help you understand which options suit your needs.

5. Have my circumstances and needs changed since I took out my current insurance?

When life changes, so can your insurance needs. A significant life event like changing jobs, starting a business, getting married, having a child, buying property or retiring is usually a good time to review your insurance needs. This may result in a change in the amount or type of protection that best supports you. To review your insurance needs, please speak to your financial adviser.

How our insurance works.

Before choosing your insurance it's important to understand the cover combinations that are available to you.

To help you get the right combination of benefits, options and features, we've grouped our various types of insurance into six separate and distinct policies which each have their own policy terms. If you take out two or more policies we'll provide you with a policy schedule for each policy.

The diagrams below describe the combinations of cover available under our policies.

Your financial adviser can help

Your adviser can help you work out how best to structure your cover and the number of policies you need to protect your financial wellbeing.

Total Care Plan



Total Care Plan is our policy that provides Life Care, TPD and Trauma Cover, as well as optional Child Cover and Accidental Death Cover.

You can take one or more of Life Care, TPD and Trauma Cover all under the umbrella of one Total Care Plan policy or you can take two or more of them on a stand-alone basis under separate Total Care Plan policies.

If you take out two or more policies, we'll provide you with a policy schedule for each. Each of these policies have their own separate policy terms.

Example

If you want both Life Care and TPD Cover each on a standalone basis, we'll issue you with two Total Care Plan policies – one for the Life Care and the other for the TPD Cover.

Note: we charge separate premiums, policy fees and frequency charges for each policy.

If, on the other hand, you want Life Care and TPD Cover together we'll issue you with one Total Care Plan policy.

Note: if you add TPD or Trauma Cover as a rider to Life Care under the one Total Care Plan policy, the amount of TPD and/or Trauma Cover can't be greater than your amount of Life Care. If we pay a TPD or Trauma Cover claim, Life Care is reduced by the amount paid. See 'Setting up your policy' on page 16 for an explanation of how rider cover works.

Income Care, Income Care Plus and Income Care Platinum



Income Care is our basic income protection policy. It offers a range of income protection benefits including Business Overheads Cover and Essential Cover.



Our Income Care Plus policy provides all the features of Income Care (except for Essential Cover), plus a wide range of extra benefits.



Our Income Care Platinum policy provides all the features of Income Care Plus (except for Essential Cover) as well as a three-tier definition of Total Disability and a more flexible waiting period. Income Care Platinum also includes a more rigorous method of determining a partial disability benefit which allows us to take into account not only the income you are actually earning but also the income you're capable of earning.

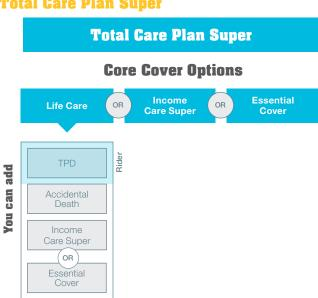
You can take Business Overheads Cover by itself but, if you choose it with Income Care, Income Care Plus or Income Care Platinum you receive a 10% discount on the Business Overheads Cover premiums.

Income Care, Income Care Plus, Income Care Platinum and Business Overheads Cover provide cover outside of super.

You can take Essential Cover under an Income Care policy or inside super under Total Care Plan Super or the SMSF Plan. Essential Cover is an option if your health prevents you from qualifying for our comprehensive income protection cover.

If you would like income protection inside super, Total Care Plan Super or the SMSF Plan may be for you.

Total Care Plan Super

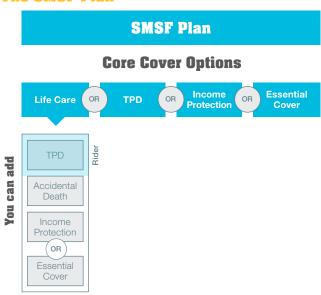


Total Care Plan Super is the policy, owned by the trustee of the FirstChoice Trust, that provides Life Care, TPD Cover, Accidental Death Cover and Income Care Super.

Due to super law, Total Care Plan Super doesn't include Trauma Cover, Child Cover, Business Overheads Cover and some of the features of our other cover types available outside super.

You can add income protection to Total Care Plan Super in combination with Life Care or without Life Care.

The SMSF Plan



The SMSF Plan provides insurance cover to an SMSF with the SMSF trustee(s) as the policy owner. As the policy provides insurance inside the super environment, like Total Care Plan Super, the core benefits under the SMSF Plan are limited to Life Care, TPD Cover, Accidental Death Cover and income protection cover. The SMSF Plan also offers TPD Cover on a stand-alone basis (if you are considering stand-alone TPD Cover you need to ensure the cover satisfies the sole purpose test under super legislation).

Setting up your policy.

Ways to structure your cover

We offer different ways to structure your insurance cover:

Policy structure	What is this	What does this mean for my cover?	Example
Stand-alone	Cover that isn't linked to other cover.	A benefit paid under your stand-alone cover doesn't affect or reduce any other cover you have with us. Equally, your stand-alone cover isn't affected or reduced by a benefit paid under the other cover. With stand-alone cover, you're buying just one type of cover without paying more to cover other risks you're not concerned about or have covered elsewhere.	Minico has \$1,000,000 of stand- alone Life Care and \$500,000 of stand-alone Trauma cover. We pay Minico a \$500,000 Trauma benefit and her Life Care remains at \$1,000,000.
Rider cover	Cover that is linked to other cover under the same policy.	A benefit paid under rider cover reduces the other cover the rider cover is linked to. For instance, you can link TPD Cover to your Life Care. The TPD Cover is the rider cover and, when a benefit is paid under it, the Life Care is reduced by the amount paid. Provides different types of cover at a cheaper premium than what you'd pay if the cover was held across two policies on a standalone basis.	John has \$1,000,000 of Life Care with a TPD Cover rider of \$600,000. He receives a TPD benefit of \$600,000 which reduces his Life Care to \$400,000.
Flexi-linking	Links cover inside super to different cover outside super across two separate policies.	When a benefit is paid under the policy outside super, the cover under the policy inside super reduces by the amount paid. Provides cover both inside and outside super at a cheaper premium than what you'd pay if the cover was held across two policies on a stand-alone basis.	Supriya has \$1,000,000 of Life Care under Total Care Plan Super and \$400,000 of Trauma Cover under Total Care Plan. As Supriya has flexi-linked the two policies, payment of her \$400,000 trauma claim under Total Care Plan reduces her Life Care under Total Care Plan Super to \$600,000.
Split TPD	Instead of having all your TPD Cover under one policy, split TPD splits your cover across two separate policies, one issued inside super to the super fund and the other outside super to you or another person.	Split TPD provides the extra protection of the 'own occupation' TPD Cover that is only available outside super, while still allowing you to use your super to pay for some of your TPD Cover. The policy a TPD benefit is paid under depends on whether the definition of 'any occupation' or 'own occupation' TPD is met. If a TPD benefit is paid in full under one of the policies, no TPD benefit will be payable under the other. Provides TPD cover both inside and outside super for no more than the cost of having only 'own occupation' TPD Cover outside super.	Refer to the split TPD example on page 18.
Split Income Protection (IP)	Instead of having all your IP cover under one policy, split IP splits your cover across two separate policies, one issued inside super to the super fund and the other outside super to you.	Split IP provides the extra protection of benefits only available outside super, while still allowing you to use your super to pay for some of your IP cover. With a split IP arrangement the total benefits paid under both policies will be the same as the total benefits that would have been paid under the policy outside super had it been taken out alone. Provides IP cover both inside and outside super at the same cost as just having the same cover outside super.	Refer to split IP the example on page 20.

For more information about how your cover works when flexi-linking, split TPD or split IP applies, see pages 17, 18 and 20 under the sections 'Do you want flexi-linking to apply?', 'Do you want split TPD?' and 'Will a split IP arrangement apply?'. Please also refer to the policy terms in parts A, B, C and the Definitions. It's important that you read this information and consult your financial adviser to work out which, if any, of these structures suit your needs.

Setting up your Life Care, TPD or Trauma cover:

If you choose a Life Care, TPD or Trauma policy, you need to set up a few important things at the start, including:

- who will own the policy?
- who do you want the policy to cover?
- will the policy be held inside or outside super?
- do you want a flexi-linking arrangement to apply?
- for TPD, which TPD definition do you want?
- do vou want split TPD?
- the amount of Life Care, TPD or Trauma cover you need
- do you want to add any options?
- what type of premium (stepped or level) do you want to pay?

When we issue the policy, these details are shown on your policy schedule.

Who will own the policy?

Generally, the only person who can make changes or be paid a benefit under the policy is the policy owner.

The table below helps you understand who is the policy owner for each policy type.

Who can be the policy owner	Who can contact us
-----------------------------	-----------------------

Total Care Plan

The person covered under the policy, another person, a company.

The policy owner.

There can be more than one policy owner, in which case the policy is held jointly. This means that, on a policy owner's death, their interest in the policy passes automatically to the surviving policy owner/s and not to the deceased's estate.

Total Care Plan Super

The trustee of the FirstChoice Trust.

The member covered under the policy.

SMSF Plan

The trustee(s) of the SMSF.

The policy owner.

Generally, we pay benefits to the person who owned the policy when the insured event occurred.

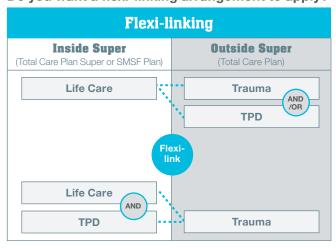
Who do you want the policy to cover?

Up to two adults can be covered under one policy. You may also be able to cover your children on the same policy using the Child Cover option.

Will the policy be held inside or outside super?

The right strategy will depend on your individual circumstances. Speak to your financial adviser to determine what's best for you.

Do you want a flexi-linking arrangement to apply?



Flexi-linking lets you link Life Care under:

- Total Care Plan Super or
- SMSF Plan.

to TPD and/or Trauma Cover under a Total Care Plan policy held by you outside of super. We call the TPD and/or Trauma Cover the 'flexi-linked rider cover'.

For more information about how your cover works when flexi-linking applies, see the policy terms in parts A, B, C and the Definitions.

Example

You may want to have your Life Care inside super and your TPD Cover outside super. Although in this case there will be two policies (one for Life Care held within super by the trustee and one for the TPD Cover in your or another person's name), flexi-linking lets you link the TPD Cover to Life Care, allowing you to take advantage of some of the benefits you can normally only enjoy if you have all your cover held under the one policy.

Which TPD definition do you want?

There are 3 definitions of TPD available under Total and Permanent Disability cover. They are 'any occupation', 'own occupation' or 'domestic duties'.

If you are working 20 hours or more a week outside the home, we offer you the choice of an 'any occupation' or 'own occupation' TPD definition. Of these TPD definitions, the 'own occupation' definition is generally the easiest to satisfy if you claim but the 'any occupation' definition costs less.

If you don't qualify for 'own' or 'any' occupation TPD, you may be eligible for 'domestic duties' TPD.

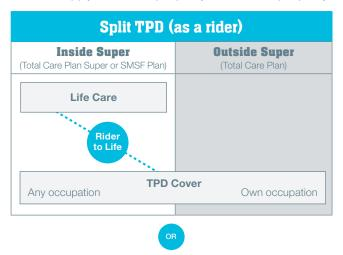
Your financial adviser can help you work out which TPD definition you're eligible for and which is right for you.

For more information about the different TPD definitions, please refer to the definition of total and permanent disablement starting on page 130.

Do you want split TPD?

Split TPD - two policies, one easy package

The diagrams below show how split TPD works and how TPD cover can apply across a super policy and a non-super policy.





Note: split TPD can't apply to 'domestic duties' TPD.

While certain TPD definitions, such as the 'own occupation' definition are not available under Total Care Plan Super or the SMSF Plan, our split TPD arrangement allows you to link these definitions to the TPD 'any occupation' definition available inside super. Split TPD is structured so that you enjoy the benefits of having TPD Cover both inside and outside super for no more than the cost of having 'own occupation' cover outside super.

Although there is separate TPD Cover under two different policies, the linking of the cover across the two policies means we only ever pay a full TPD benefit under one of the policies and never both. The policy we pay a TPD benefit on depends on whether you're assessed as TPD under the policy inside super or the policy outside super. For example, if you're assessed as 'own occupation', but not 'any occupation' TPD, we will pay the TPD benefit outside super. If, on the other hand, you're assessed as 'any occupation' TPD (which by definition means you're also 'own occupation' TPD) the benefit we pay will be inside super.

Note: We always assess a TPD claim under the TPD definitions inside super first. If one of these definitions is met, the benefit must be paid from inside super and will be subject to super taxation rules. You should seek taxation advice from your tax adviser as to the appropriate tax treatment of TPD benefits.

Example

Olivia wants to enjoy the benefits of having TPD Cover inside super but also wants the extra protection offered by having 'own occupation' TPD Cover, which is available only outside super.

Split TPD allows Olivia to achieve this, as two policies are issued – one within super held by the trustee for \$200,000 of 'any occupation' TPD Cover and one outside super held by Olivia for the same amount of 'own occupation' TPD Cover.

If Olivia makes a TPD claim, we first assess her claim under the 'any occupation' TPD definition. If Olivia satisfies this definition and we accept the claim, the \$200,000 TPD benefit is paid under the policy inside super to the super fund trustee (who will then deal with that payment under the rules of the super fund and subject to super and tax laws). If this happens, the \$200,000 of 'own occupation' TPD Cover under the policy owned by Olivia outside super ends and no benefit is ever payable for that cover.

If, however, Olivia does not satisfy the 'any occupation' TPD definition, we then assess her claim under the 'own occupation' TPD definition. If Olivia satisfies the 'own occupation' definition and we accept the claim, the \$200,000 TPD benefit is paid directly to Olivia under the policy in her name outside super. If this happens, the \$200,000 of 'any occupation' TPD Cover under the policy within super ends and no benefit is ever payable for that cover.

If Olivia does not satisfy the 'own occupation' TPD definition, no benefit is payable under either policy and the TPD Cover under each policy continues as if Olivia had not made a claim. If Olivia makes another TPD claim in the future, the steps above are repeated in assessing Olivia's claim.

If, in this example, Life Care applied under the policy within super, a payment of the TPD benefit under either policy reduces the amount of the Life Care (and any other cover linked to the Life Care) by the amount paid.

TPD inside super

The TPD Cover under a Total Care Plan Super policy must always be a rider to Life Care under that policy.

The TPD Cover under an SMSF Plan can be held as a:

- rider to Life Care under the same SMSF Plan, or
- standalone benefit.

If the TPD Cover is a rider to Life Care under a split TPD arrangement, any payment of a TPD benefit reduces the amount of Life Care under the super policy, even if the TPD benefit is paid under the non-super policy.

Important: If split TPD Cover is held under an SMSF Plan, premiums for the cover outside super (under the Total Care Plan policy) must not be paid from SMSF monies. Please consult your financial adviser if you require advice in relation to the payment of premiums for split TPD.

For more information about how your cover works when split TPD applies, see the policy terms in parts A, B, C and the Definitions.

The amount of Life Care, TPD or Trauma cover you need

The amount of cover you need depends on your individual circumstances. Some things you may want to consider are your mortgage repayments, credit card debt, childcare or education for your children and how much income your family will need to live comfortably. Generally, the higher the amount of cover, the higher the premiums will be. Your adviser can help you determine the amount of cover that suits your circumstances.

Do you want to add any options?

There are a number of options available to help you and your adviser customise your cover. See 'Our insurance summary', which starts on page 8, for a list of the options available on your cover.

What type of premium (stepped or level) do you want to pay?

See 'Does a stepped or level premium structure suit me?' on page 13.

Setting up your income protection policy

If you choose any of our income protection products or Business Overheads Cover, you need to set up a few things at the start. These include:

- who will own the policy and who will it cover?
- will the policy be held inside or outside super?
- will a split IP arrangement apply?
- monthly benefit
- waiting period
- cover expiry date
- benefit period
- policy type
- do you want to add any options?
- what type of premium (stepped or level) do you want to pay?
- occupation group.

We print all of these details on your policy schedule we send you.

Who will own the Policy and who will it cover?

Generally, the only person who can make changes or be paid a benefit under the policy is the policy owner. The policy owner is the only person we'll deal with in relation to the policy.

The person who is covered under an income protection policy is usually also the owner of the policy.

We do, however, allow the policy owner to be a company, trust or SMSF. For a company or trust, the person who is to be covered under the policy must have a controlling interest in the company or trust that is satisfactory to us. For an SMSF, the person who is to be covered under the policy must be a member of the fund.

For income protection under Total Care Plan Super, the policy owner is the trustee of the FirstChoice Trust. You become a member of the FirstChoice Trust and the life insured under the policy.

Will the policy be held inside or outside super?

The right strategy will depend on your individual circumstances. Speak to your financial adviser to determine what's best for you.

Will a split IP arrangement apply?

Split IP is IP cover that is split over 2 policies:



How split income protection (split IP) works

As the benefits on offer inside super are restricted by super law, certain income protection benefits aren't available under Total Care Plan Super or the SMSF Plan or are not as generous as those under Income Care, Income Care Plus or Income Care Platinum.

Our split IP arrangement allows you to structure your income protection cover so you enjoy the benefits of having cover both inside and outside super. Under split IP you can access benefits not available inside super, while still paying part of your premiums from super.

Under a split IP arrangement we issue two policies. A policy inside super, owned by a super trustee, and a policy outside super, owned by an individual or company.

Although the income protection cover is split across two policies, the total benefits we'll pay under the cover will be the same as, but no greater than, what we would pay under the policy outside super had split IP not applied.

At time of claim, benefits are first assessed under the policy inside super.

We only then assess benefits under the policy outside super if:

- you don't qualify for a payment inside super or these benefits aren't available inside super due to super law restrictions or
- the benefits are more generous in amount if paid outside super, in which case we first pay the benefit inside super and then pay the difference outside super.

For example, if a total disability benefit isn't payable under the policy inside super because you were unemployed when you became totally disabled, we'll pay the benefit under the policy outside super, as long as the conditions of that policy are fully met. If, on the other hand, you were gainfully employed when you became totally disabled, we'll pay the benefit under the policy inside super and a total disability benefit won't be payable under the policy outside super. Or, if a larger total disability benefit is payable under the policy outside super, we'll pay the difference outside super.

Note: Under split IP, we always assess a claim under the policy inside super first. If the claim is payable under the policy inside super, the benefit must be paid from inside super and will be subject to super taxation rules. You should seek taxation advice from your tax adviser as to the appropriate tax treatment of income protection benefits.

If the policy outside super ends for any reason (e.g. the policy is cancelled by you or cancelled by us for non-payment of premium), the policy inside super continues to provide income protection cover (as a 'non-split' Income Care Super or SMSF Plan policy only) until it ends. If, on the other hand, the income protection cover inside super ends for any reason, the cover outside super also ends.

Example

Peter wants to enjoy the benefits of having income protection cover inside super but also wants the extra protection offered by having cover outside super.

Split IP offers Peter the best of both worlds. Two policies are issued – an SMSF Plan in Peter's self-managed super fund trustee's name for 'Agreed Value' cover of \$5,000 per month and an Income Care policy in Peter's name for the same amount of cover but on a 'Guaranteed Agreed Value' basis.

If Peter's income remains the same

If a claim is made for the total disability benefit, we first assess the claim under the SMSF Plan. If we accept the claim, the total disability benefit (say, \$5,000, in this example) is paid under the SMSF Plan to the trustee of Peter's SMSF (who will then deal with that payment under the rules of the super fund and subject to super and tax laws). As the same amount of total disability benefit would've been payable under the Income Care policy, that benefit is not payable under the Income Care policy.

If Peter's income has reduced

If, however, Peter's monthly income had decreased to \$4,000 a month between taking out the income protection cover and making the claim, we would not be able to pay \$5,000 a month under the SMSF Plan because, under super law, insurance inside super cannot pay more than Peter's pre-disability income (in this example, \$4,000 a month). So, in this case, we would pay Peter's SMSF a total disability benefit of \$4,000 a month under the SMSF Plan (i.e. Peter's pre-disability income of \$4,000) and pay Peter a separate total disability benefit of \$1,000 a month under the Income Care policy (representing the difference between the 'Guaranteed Agreed Value' benefit under the Income Care policy (i.e. \$5,000) and the 'Agreed Value' benefit payable under the SMSF Plan (i.e. \$4,000)).

When we waive premiums

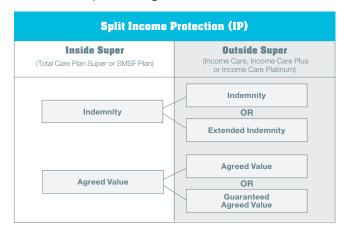
While we're paying the total disability benefits for Peter, we waive premiums for the income protection cover under both the SMSF Plan and the Income Care policy.

Split IP - Two policies, one easy package

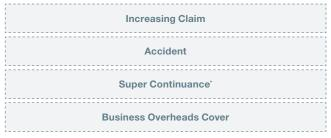
When you use split IP, both policies must have the same policy structure. For example, they will have the same monthly benefit, waiting period, benefit period, cover expiry date and policy anniversary date.

With split IP, the policy inside super will be either a Total Care Plan Super (Income Care Super) policy or an SMSF Plan policy. The policy outside super will be an Income Care, Income Care Plus or Income Care Platinum policy. If you require Essential Cover only, then the policy inside super and the policy outside super will be Essential Cover.

The diagram below shows what policy combinations can be selected for a split IP arrangement:



You can add



^{*} available on the split IP ordinary policy only

If the policy outside super is agreed value or guaranteed agreed value, the policy inside super must be agreed value. If the policy outside super is indemnity or extended indemnity, the policy inside super must be indemnity.

Note: If split IP is held under a SMSF Plan, premiums for the cover outside super (under the Income Care, Income Care Plus or Income Care Platinum policy) must not be paid from SMSF monies. Please consult your financial adviser if you require advice in relation to the payment of premiums for split IP.

For more information about how your cover works when split IP applies, see the policy terms in parts A, B, C and the Definitions.

Monthly benefit

This is the monthly amount that you want to be covered for. This can be up to 75% of your insurable income.

For Business Overheads Cover this can be up to 100% of your business's regular fixed operating expenses.

Waiting period

This is the length of time you have to wait before you become eligible to receive a benefit. Following the waiting period, benefits are paid monthly in arrears. The shorter the waiting period, the more your cover costs.

You can choose:

Waiting period	Income Protection	Business Overheads Cover		
14 days	v .	✓		
1 month	V	v		
2 months	V	V		
3 months	·	v		
6 months	V	V		
1 year	V			
2 years	V			

^{*} The 14 day waiting period isn't available if you work in aviation, a heavy risk or specialist risk occupation group.

Cover expiry date

This is how long your cover will last. You can choose a cover expiry date on the policy anniversary before your:

- 60th birthday
- 65th birthday
- 70th birthday.

Benefit period

This is the longest period over which we keep paying benefits for a claim. You can choose:

- two years
- five years
- to the cover expiry date which applies i.e. the policy anniversary before your 60th, 65th or 70th birthday.

Benefit periods of two years and five years are not available if you want your cover to expire on the policy anniversary before your 70th birthday. A benefit period to the policy anniversary before your 70th birthday isn't available under Essential Cover.

Also, if you work in certain occupations you can only choose certain benefit periods. These are:

- aviation two years, five years or to the policy anniversary before you turn 60
- specialist risk or heavy risk two or five years
- light manual or manual all benefit periods except to the policy anniversary before your 70th birthday.

If you are 60 or older, you can only apply for a benefit period to policy anniversary before your 70th birthday if:

- your occupation is classified as S, K, J, P, G or C and
- you hold income protection cover with Commlnsure or another insurer.

Also, your monthly benefits are capped at \$30,000.

For Business Overheads Cover you don't need to choose a benefit period – we'll pay up to twelve times the monthly benefit.

Policy type

The policy type determines how we work out the monthly benefit. You can choose:

- indemnity
- extended indemnity (not available for cover inside super)
- agreed value
- guaranteed agreed value (not available for cover inside super).

You don't need to choose a policy type for Business Overheads Cover. Refer to page 94 for how we work out the Business Overheads Cover benefit.

For Essential Cover you can only choose an 'indemnity' policy type.

Indemnity policy

If you choose an indemnity policy, we base your Total or Partial Disability benefit on the monthly benefit which is the lesser of:

- the amount of your cover (including any indexation increases)
- 75% of your average monthly income in the 12 months before the claim.

Extended indemnity policy

If you choose an extended indemnity policy, we base your Total or Partial Disability benefit on the monthly benefit which is the lesser of:

- the amount of your cover (including any indexation increases)
- 75% of your highest average monthly income in any consecutive 12 month period in the 36 months before the claim.

Agreed value policy

If you choose an agreed value policy, we base your Total or Partial Disability benefit on the monthly benefit you have been insured for (including any indexation increases). This is regardless of any reduction in your income. If, however, the cover is inside super, the Total or Partial Disability Benefit we pay (excluding indexation increases under the Increasing Claim Option) won't ever exceed 100% of your average monthly income in the 12 months before the claim.

At claim time we will require you to satisfy us that your income in the 12 month period before you applied for cover justified the amount of cover that we provided you. If you can't do this the monthly benefit (on which we base your Total or Partial Disability Benefit) will be the lesser of the amount of your cover (including any indexation increases) or 75% of your pre-disability income.

Guaranteed agreed value policy

If you provide us with the required evidence of your income or if you're an eligible medical graduate*, you can apply for a guaranteed agreed value policy. With this type of policy we pay the monthly benefit chosen and don't ask you to justify that amount when you claim.

Note: if you're an eligible medical graduate* you don't need to provide us with evidence of your income when you apply for a monthly benefit of no more than \$6,250. Benefit levels will be based on your current income. To check if you're eligible for this type of cover please ask your financial adviser.

* Eligible medical graduates are registered, full time degree qualified medical practitioners (with unrestricted registration), dentists and dental surgeons who graduated within the last three years.

Occupation group

The type of work you do affects how much premium you pay for your income protection. It also affects which types of cover and options are available to you, as well as the monthly benefit, benefit period, waiting period, maximum age and other factors.

Your financial adviser can help you work out how your occupation affects your eligibility for cover.

When we receive your application, we work out which occupation group best describes what you do, and print this on your policy schedule. The groups are:

Occupati	ion Groups
S	Super professional
K	Medical
J	Legal
P	Professional
G	Managerial
С	Clerical
L	Light manual
М	Manual
Н	Heavy risk
A	Aviation
X	Specialist risk – medium
Υ	Specialist risk – high

Do you want to add any options?

There are a number of options available to help you and your adviser customise your cover. See 'Our insurance summary', which starts on page 8, for a list of the options.

What type of premium (stepped or level) do you want to pay?

See 'Does a stepped or level premium structure suit me?' on page 13.

What exclusions apply?

To understand the exclusions that apply to your policy you need to:

- review the 'special provisions' section of your policy schedule. If any conditions are excluded when we assess your application (e.g. you may have an exclusion for back related conditions), the policy schedule will note that your "policy is issued subject to Special Provisions, terms or conditions". You will also have a provisional offer letter from us that details any exclusions.
- review each benefit, feature, option and definition that applies to your cover under this combined PDS and policy. They may contain exclusions you need to be aware of.
- 3. for income protection, you must also review the exclusions on page 88 of this PDS.

How to apply.

To apply for insurance, please make an appointment with your financial adviser. They can help you by working out things like:

- whether you can apply for insurance (which depends on a few things including your age, work status, pastimes, health and financial circumstances)
- the type of insurance and the amount of cover that suits your needs
- an upfront estimate of the premium you're likely to pay
- any additional requirements we might have (e.g. requests for medical information).

If you don't have a financial adviser, simply call **1800 241 996** between 8:30 am to 6 pm (Sydney time), Monday to Friday or visit **commbank.com.au** to arrange for a financial adviser to contact you.

Step I - Complete the application form

Your financial adviser will help you to complete the application form, which they may send to us electronically.

As you complete the form it's important you tell us everything that's relevant to your application. For more information about what you need to tell us, please refer to 'Your duty of disclosure' in this PDS.

This gives us a better overall picture of your situation and means that we can assess your application faster. If you only give brief answers it will take us longer to process the application.

Step 2 - We assess your application

When we receive your application, we go through a process called underwriting. Our underwriters consider all relevant factors before we decide whether to accept your application, including the type of cover you want, your income, health, occupation, pastimes, etc.

When we assess your application, we may exclude certain medical conditions or dangerous pastimes from cover, and/or apply an extra charge depending on the risk assessed in your application. If we do, we'll send a provisional offer for you to consider.

Step 3 - We send you a policy schedule

If we accept your application we'll send you a policy schedule for each policy you applied for (noting that you may have applied for more than one policy).

The policy schedule lists all the details of your policy, including things like:

- the name of the policy you have (e.g. Total Care Plan)
- name of the policy owner
- the people whose lives are insured under the policy
- the types of cover we've agreed to and the amount of each type of cover
- when the cover starts
- the premium amount, type and the date the first payment is due

- for income protection, the waiting period and benefit period that applies
- any options you've selected
- whether flexi-linking, split TPD or split IP applies
- whether special conditions apply (please also refer to the provisional offer, if applicable).

Once you receive your policy schedule, it's important to go to the relevant 'Benefits' summary shown at the beginning of Part A or B (i.e. on pages 29 and 43) as this will show which features apply to your policy, based on what's listed in your policy schedule.

All the features in the 'Benefits' summary apply if your policy schedule shows you have the relevant type of cover. For example, if your policy schedule shows you have Trauma Cover, the following features and policy terms listed on page 51 apply:

- Trauma Cover benefit
- Severe Hardship Booster benefit
- Trauma Buy Back benefit
- Financial Planning benefit
- Accommodation benefit
- Loyalty Bonus benefit.

If an option isn't listed on your policy schedule, it doesn't apply to your policy.

Once you've worked out which features and options apply, you should read the detailed terms and conditions in Part A or B, as applicable. Part A or B together with Part C and the relevant definitions is your policy document and must be read together with your policy schedule.

You should keep your policy schedule(s), this document and any Provisional Offer together in a safe place. If you need to make a claim you'll need to refer to these documents.

Important: confirming electronic applications

If your application for your policy, including the personal statement, is provided to us electronically through your financial adviser, you'll need to provide us with a Confirmation of Electronic Application and Personal Statement.

Please make sure you provide us with the Confirmation within 30 days of your policy commencing. If you don't, your policy will end.

Cooling-off period

You have a 28 day cooling-off period during which you can cancel your policy. The cooling off period starts when you receive your policy schedule. If you do cancel, we'll refund any money you've paid less any taxes or government charges (and, for Total Care Plan Super, subject to superannuation laws).

If you wish to cancel, we ask that you put your request in writing and send it to us with this document and your policy schedule.

Interim Accident Cover while you wait

While we're considering your application for cover, or for an increase in cover, we'll insure you against accidents, free of charge, for up to 90 days. Please see the relevant Interim Accident Cover Certificate at the back of this document for details.

Interim accident cover begins when we receive your fully completed application with valid payment details.

When your insurance starts

Your insurance starts from the date we've accepted your application. This date appears on the policy schedule we send you. Your duty of disclosure continues up to that date.

Cancelling an existing policy

There are important considerations you need to be aware of when you cancel an existing policy. Please ensure you read and fully understand 'Cancellation of an existing policy' on page 105.

Guaranteed renewable

Your policy is guaranteed renewable.

This means that once the policy is issued we won't, because of the number of claims you make or changes in your health, occupation or pastimes:

- cancel your policy
- increase your premium rates, or
- place any further restrictions on your cover.

Your duty of disclosure.

Before a person enters into a life insurance contract (i.e. the applicant) in respect of their life or the life of another person (i.e. the life to be insured), they have a duty to tell the insurer anything that they know, or could reasonably be expected to know, that may affect the insurer's decision to provide the insurance and on what terms.

The person entering into the contract has this duty of disclosure until the insurance is provided.

The person who has entered into the contract has the same duty before they extend, vary or reinstate the contract.

The person entering into the contract does not need to tell the insurer anything that:

- reduces the risk of the insurance; or
- is common knowledge; or
- the insurer knows or should know as an insurer; or
- the insurer waives the duty to tell the insurer about.

If the insurance is for the life of another person and that person does not tell the insurer something that they know, or could reasonably be expected to know, may affect the insurer's decision to provide the insurance and on what terms, this may be treated as a failure by the person entering into the contract to comply with their duty of disclosure.

If the person entering into the contract or the life to be insured does not tell the insurer something

In exercising the following rights, the insurer may consider whether different types of cover can constitute separate contracts of life insurance. If the insurer does, it may apply the following rights separately to each type of cover.

If the person entering into the contract or the life to be insured does not tell the insurer anything they are required to, and the insurer would not have provided the insurance if they had been told, the insurer may avoid the contract within three years of entering into it.

If the insurer chooses not to avoid the contract, it may, at any time, reduce the amount of insurance provided. This would be calculated using a formula that takes into account the premium that would have been payable if the person entering the contract had told the insurer everything they should have. However, if the contract provides cover on death, the insurer may only exercise this right within three years of entering into the contract.

If the insurer chooses not to avoid the contract or reduce the amount of insurance provided, it may, at any time, vary the contract in a way that places the insurer in the same position it would have been in if the person entering the contract had told the insurer everything they should have. However, this right does not apply if the contract provides cover on death only.

If the failure to comply with the duty of disclosure is fraudulent, the insurer may refuse to pay a claim and treat the contract as if it never existed.

PART A. Protecting your life.

This part contains



Life Care ______28



TPD Cover ______42



Trauma Cover 50





What the words mean

Some of the words we use are defined terms that have a particular meaning. These words are italicised and are explained in the definitions section that starts on page 126.

We strongly recommend that you refer to the definitions as you read the policy terms, so you understand what we mean by terms such as *total and permanent disablement, terminally ill* and so on.

What we mean by 'you'

One word that gets used a lot in the policy terms is 'you'. 'You' means the person or persons who apply for the policy and become the policy owner/s when we issue the policy. The policy owner may also be the person whose life is insured under the policy, i.e. the *life insured*, but this won't always be the case.

If the policy is a *super policy*, the trustee of the super fund is always the policy owner and the fund member is always the *life insured*. So, for Total Care Plan Super, 'you' means the trustee of the FirstChoice Trust and for the SMSF Plan, 'you' means the trustee of the SMSF. The person who is the policy owner is shown in the policy schedule.

Flexi-linking

If this policy is a *primary policy* under *flexi-linking* and it refers to a term, expression or feature under the *flexi-linked policy*, then that term, expression or feature has the meaning it has under the *flexi-linked policy*.

If, on the other hand, this policy is a *flexi-linked policy* under *flexi-linking* and it refers to a term, expression or feature under the *primary policy*, then that term, expression or feature has the meaning it has under the *primary policy*.

Split TPD

If this policy is a *split TPD policy* and it refers to a term, expression or feature under the other *split TPD policy*, then that term, expression or feature has the meaning it has under the other policy.







Life Care pays a lump sum if you die or are diagnosed with a terminal illness and are likely to die from the illness within 24 months.

On death we provide an advance payment in some circumstances to help cover funeral expenses.

You can also take out Accidental Death Cover, which pays a lump sum if you die due to an accident.

If you have children you can insure them with Child Cover. Child Cover pays a lump sum if your child dies or is diagnosed with a child trauma condition.

If you're involved in a business, you can use Life Care to insure the key people and your investment in the business. You can also protect your business loan.

In Summary

In this section we set out the built in benefits, features and optional extras which apply if you have Life Care.

Included benefits

		Outside super	Inside	super	
Benefit	A brief explanation	Total Care Plan	Total Care Plan Super	SMSF Plan	For full details see page
Life Care benefit	A lump sum on death	·	·	~	31
Terminal Illness benefit	A lump sum if you are terminally ill and likely to die from the illness within 24 months	V	V	V	31
Advance Payment benefit	An advance of up to \$30,000 to help with the cost of funeral expenses	V	_	-	31
Severe Hardship Booster benefit	Doubles the lump sum if you die, or are likely to die within 24 months, from meningococcal disease, legionnaires' disease or motor neurone disease	V	V	V	32
Life Care Buy Back benefit	Automatically reinstates Life Care if we pay a TPD or Trauma claim	V	V	V	32
Financial Planning benefit	Up to \$5,000 to help cover the costs of financial advice	V	_	-	32
Accommodation benefit	Helps cover the accommodation costs of an immediate family member who needs to stay nearby if you are terminally ill and confined to bed a long way from home	V	-	-	33
Loyalty Bonus benefit	Once cover is held for five years, automatically increases payment of the Life Care or Terminal Illness benefit by 5%	V	V	V	33

Included features

		Outside super	e super Inside super			
Feature	A brief explanation	Total Care Plan	Total Care Plan Super	SMSF Plan	For full details see page	
Automatic indexation	Automatically increases Life Care each year to help keep pace with inflation	V	V	V	33	
Continuation option	Lets you continue Life Care outside super without having to provide further health evidence	-	V	-	35	
Nominating beneficiaries	Allows you to nominate who will receive benefits on your death	V	~ *	٨	35	

 $^{^{\}star}\,$ Refer to page 117 for information about nominating beneficiaries in Total Care Plan Super.

Optional extras (at an additional cost)

The optional extras only apply to your policy if they appear in your policy schedule.

		Outside super	Inside	super	Fantall
Option	A brief explanation	Total Care Plan	Total Care Plan Super	SMSF Plan	For full details see page
Accidental Death Cover	A lump sum if you die due to an accident	V	Life Care is a pre-requisite	Life Care is a pre-requisite	35
Plan Protection	You don't pay premiums while you are totally and temporarily disabled	V	~	~	36
Guaranteed Insurability (personal events)	Lets you increase cover without providing more health information if you experience certain personal events	V	-	~	36
Guaranteed Insurability (business events)	Lets you increase cover without providing more health information if certain business events occur	V	-	_	38
Business Safe Cover	When assessing your application we'll allow for future increases in cover. So, if certain business events occur, you can increase your cover without having to provide more health information	V	-	-	38
Child Cover	A lump sum if your child dies or suffers a specified trauma	V	-	-	60

[^] Beneficiary nominations are not accepted by CommInsure. Please refer to the trustee of your SMSF.



Life Care benefit

A lump sum on death.

When we pay it

We pay the *Life Care benefit* if the *life insured* dies while *Life Care* applies to them.

What exclusions apply

We won't pay this benefit if the *life insured* commits suicide (whether they're sane or insane) within one year from:

- the date insured from
- the date Life Care came into force
- the date on which the policy was last reinstated, or
- the date of an increase to your cover (the exclusion will then apply only to the amount of the increase).

If replacing other death cover

In this situation, we only apply the *Life Care* suicide exclusion if the suicide occurs during the period that is one year minus the expired period of the suicide exclusion which applied under the death cover replaced.

If the suicide exclusion period which applied to the death cover replaced is at least one year and has expired, then the *Life Care* suicide exclusion doesn't apply except to the extent it applies to a reinstatement of, or increase in, cover.

If the *Life Care* is higher than the death cover it replaced, the *Life Care* suicide exclusion applies in its entirety to the amount of the excess.

If the death cover replaced didn't have a suicide exclusion, the *Life Care* suicide exclusion applies in its entirety.

What we pay

We pay the Life Care benefit.

When it ends

Life Care ends on the earliest of the following:

- when the life insured dies
- the policy anniversary date before the life insured's
 99th birthday (80th birthday for Total Care Plan Super)
- the cover expiry date, if any
- we pay the Terminal Illness benefit
- when this policy ends.

Terminal Illness benefit

A lump sum if you are terminally ill and likely to die from the illness within 24 months.

What we pay

If the *life insured* becomes *terminally ill* while *Life Care* applies we pay the *Life Care benefit* in advance of the *life insured*'s death.

Effect of the payment

If we pay a Terminal Illness benefit, all cover for the *life insured* under the policy ends.

Advance Payment benefit

An advance of up to \$30,000 to help with the cost of funeral expenses.

When we pay it

We pay this benefit when we receive the *life insured*'s full death certificate.

What exclusions apply

We won't pay this benefit if the *life insured* commits suicide (whether they're sane or insane) within one year from:

- the date insured from
- the date Life Care came into force
- the date on which the policy was last reinstated, or
- the date of an increase to your cover (the exclusion will then apply only to the amount of the increase).

What we pay

We pay an advance of the *Life Care benefit* of up to \$30,000 for each *life insured* (excluding the Life Care Loyalty Bonus benefit and the Life Care Severe Hardship Booster benefit).

Who we pay

This benefit is only available to a policy owner or *nominated* beneficiary who survives at the time of the claim and who would be entitled to all or part of any *Life Care benefit* that may become payable under this policy.

We pay this benefit to claimants in the proportion to which they would be entitled to any *Life Care benefit*.

Effect of the payment

If we pay this benefit, we reduce the *Life Care benefit* by the amount paid. Paying this benefit isn't an admission of our liability to pay the *Life Care benefit* and is made without prejudice to our right to deny liability for that benefit.

Severe Hardship Booster benefit

Doubles the lump sum if you die, or are likely to die within 24 months, from meningococcal disease, legionnaires' disease or motor neurone disease.

What we pay

This benefit increases the *Life Care* or Terminal Illness benefit we pay by the lesser of:

- 100% of the Life Care or Terminal Illness benefit and
- \$250,000.

However, this doesn't include any increase under the Life Care Loyalty Bonus benefit.

When we pay it

We pay this benefit if the *life insured* dies or becomes terminally ill due to meningococcal disease, legionnaires' disease or motor neurone disease and, as a result, we pay a Life Care or Terminal Illness benefit.

We only ever pay this benefit for either death or *terminal illness*, but not both.

Life Care Buy Back benefit

Automatically reinstates Life Care if we pay a TPD or Trauma claim.

Effect of the benefit

If we make one of the payments referred to below then, on the last day of the *buy back period*, your *Life Care*, including any *primary Life Care*, is reinstated to the amount it was before the payment reduced your *Life Care*.

The payments we refer to are as follows:

- we pay a Trauma Cover or TPD Cover benefit and your Life Care is reduced by the amount we paid
- if this policy is a primary policy, a claim is paid under flexi-linked rider cover and your primary Life Care is reduced by the amount we paid under the flexi-linked rider cover
- if this policy is a split TPD super policy, your Life Care for the split TPD life insured is reduced by a split TPD Cover benefit we pay under the Total Care Plan policy.

If primary Life Care is reinstated and flexi-linking still applies, the primary Life Care remains primary Life Care on reinstatement.

Premiums during the Life Care buy back period

If you have cover during the *buy back period*, you must continue to pay premiums, policy fees and frequency charges.

Indexation during the Life Care buy back period

Automatic indexation applies during the buy back period. This is based on the amount of Life Care in force on the policy anniversary date which falls during the buy back period. No other increases to Life Care can be made during the buy back period.

Claims during the Life Care buy back period

If we accept another claim during the *buy back period*, the original *buy back period* no longer applies and a new *buy back period* starts for the later claim.

The amount remaining to be reinstated increases by the amount of the later claim.

When it doesn't apply

This benefit doesn't apply if:

- the Life Care benefit is reduced because a TPD Cover benefit has been paid for partial and permanent disability under this policy or a flexi-linked policy or
- the Life Care benefit is reduced under a split TPD super policy because a split TPD Cover benefit has been paid for partial and permanent disability under the Total Care Plan policy or
- the policy, under which the Life Care applied, ends for any reason before the Life Care is due to be reinstated.

Financial Planning benefit

Up to \$5,000 to help cover the costs of financial advice.

When we pay it

We pay this benefit if we pay a Life Care benefit.

The benefit can only be claimed once for each *life insured*. If we pay a claim, the benefit ends for the person making the claim and all other potential claimants.

To receive this benefit you must provide proof of the cost of the financial planning advice for which you're claiming reimbursement.

What we pay

We pay up to \$5,000 for each *life insured*. We reimburse the recipient or recipients of the *Life Care benefit* for the cost of approved financial planning advice, obtained from an accredited financial adviser within 12 months after we paid the benefit.

Who we pay

We pay this benefit to claimants in the proportion they are entitled to the *Life Care benefit*.



Accommodation benefit

Helps cover the accommodation costs of an immediate family member who needs to stay nearby if you are terminally ill and confined to bed a long way from home.

When we pay it

We pay this benefit if:

- a Terminal Illness benefit has been paid or is payable, and
- on medical advice from a medical practitioner the life insured must stay more than 100 kilometres from their home or travel to a place more than 100 kilometres from their home, and
- the life insured is confined to bed due to the condition for which the Terminal Illness benefit has been paid or is payable, and
- an immediate family member is accommodated near the life insured (other than in their home) or has to stay away from their home.

What we pay

We pay up to \$350 a day to help cover the costs of accommodating the *immediate family member*.

We pay this benefit for up to 30 days in each 12 month period commencing on:

- the date we first paid the benefit and
- each anniversary of that date.

The benefit ends on the earliest of:

- the life insured's death
- the cover expiry date, if any
- when the policy terminates.

Loyalty Bonus benefit

Once cover is held for five years, automatically increases payment of the Life Care or Terminal Illness benefit by 5%.

When we pay it

If the *life insured* dies or becomes *terminally ill* after the fifth anniversary of the *date insured from* and we pay a *Life Care* or Terminal Illness benefit, we increase the benefit by 5%.

This increase doesn't apply to any Life Care Severe Hardship Booster benefit.

If the policy is reinstated or replaced

If this policy is reinstated or replaced by another policy (and we agree it's a replacement policy), we treat the reinstated or replacement policy (or this policy, if it's the replacement policy) as a continuation of the original policy to work out whether the fifth anniversary has occurred.

When working out if and when the fifth anniversary has occurred, we include the period the policy wasn't in force and also the period that the previous policy was in force.

We do this on the basis that the *Life Care* and Life Care Loyalty Bonus benefit only restart from the date of reinstatement or replacement.

We won't pay a benefit for any condition that first occurred, or the circumstances leading to which first became apparent, while the policy was not in force.

Automatic indexation

Automatically increases Life Care each year to help it keep pace with inflation.

On each policy anniversary date we'll increase any Life Care, Child Cover and Accidental Death Cover.

The rate of increase is the greater of:

- 3%
- any percentage increase in the Australian Consumer Price Index (CPI) (all groups – eight capital cities combined).

To work out the change in the CPI, we'll compare the index figure published three months before your *policy* anniversary date with the index figure published in the corresponding period one year earlier. If the CPI isn't published, then we'll use another appropriate index.

Effect on your premium

When we increase the cover through indexation, we'll also increase the premium. The premium increase is based on:

- the increased cover
- the life insured's age next birthday (unless the Level premium rate option applies and the policy anniversary date before the life insured's 65th birthday has not occurred)
- our then current premium rates for this class of policy and
- any special additional premium we've previously told you applies.

Any exclusion, additional premium or other special condition we've previously told you about will also apply to the increased cover.

When indexation doesn't apply

Automatic indexation won't apply while we're waiving premiums under the Plan Protection option.

If you don't want indexation

You can choose not to accept this increase by telling us within one month of the *policy anniversary date*. You can phone or write to us.





Continuation option – converting a Total Care Plan Super policy

Lets you continue Life Care outside super without having to provide further health evidence.

You can, without providing evidence of the *life insured's* health, convert *Life Care* under a Total Care Plan Super policy to death cover we have available under another policy at the date of conversion, as long as:

- the life insured is 74 years old or less
- the death cover under the new policy doesn't exceed the Life Care benefit which we would have paid under the Total Care Plan Super policy if the life insured had died on the date the continuation option is exercised.

After converting the *Life Care*, the Total Care Plan Super policy ceases.

For other conditions that apply please refer to 'General conditions for Continuation options' on page 104.

Nominating beneficiaries under Total Care Plan

Allows you to nominate who will receive benefits on your death.

Under Total Care Plan, you can nominate up to five beneficiaries under section 48A of the Insurance Contracts Act 1984.

If you make a nomination and the *life insured* dies, your nominated beneficiaries will receive all or part of the:

- Life Care benefit
- Life Care Advance Payment benefit
- Financial Planning benefit (but only on payment of the Life Care benefit)
- Life Care Loyalty Bonus benefit
- Life Care Severe Hardship Booster benefit
- Accidental Death Cover (if any).

The following rules apply to a nomination:

- a nominated beneficiary can be a natural person, corporation or trust
- a life insured or an insured child can't be the nominated beneficiary unless the policy is issued on or after 1 July 2014
- a nominated beneficiary will receive the designated portion of any money payable under the relevant benefit
- if a nominated beneficiary dies before a claim is made under this policy and no change in nomination has been made, then any money payable will be paid to their legal personal representative
- conditional nominations can't be made

- if policy ownership is assigned to another person or entity, then any previous nomination is automatically revoked
- a nominated beneficiary has no rights under the policy, other than to receive the relevant benefit proceeds after we have admitted a claim
- you can change a nominated beneficiary or revoke a previous nomination at any time before a claim event.

Notes:

- For information about the special rules which apply to nominating beneficiaries under Total Care Plan Super, please refer to page 117.
- Nominations cannot be made under the SMSF Plan.

Accidental Death Cover option

A lump sum if you die due to an accident.

Note: If taking this option under a *super policy*, this cover must be taken with *Life Care* and must not be greater than the amount of *Life Care*.

When we pay it

We pay an Accidental Death Cover benefit if the life insured dies:

- as a result of an accident, and
- within 90 days of the accident, and
- before the end of this cover.

We pay this benefit in addition to any Life Care benefit.

What we pay

We pay the Accidental Death Cover benefit.

Automatic indexation applies to this cover. Please refer to page 33.

What exclusions apply

We won't pay this benefit if death is caused directly or indirectly by:

- suicide or any attempt at suicide
- self-inflicted injury or infection
- the taking of drugs other than prescribed by a medical practitioner
- the taking of alcohol
- participation in criminal activity or
- an act of war (whether declared or not).

When this cover ends

Accidental Death Cover ends on the earliest of:

- when the life insured dies
- the policy anniversary date before the life insured's 99th birthday (80th birthday for Total Care Plan Super)
- the cover expiry date, if any
- when this policy ends
- if Life Care applies under this policy, when that cover ends.

Plan Protection option

You don't pay premiums while you are totally and temporarily disabled.

Notes:

- This option is only available if Life Care applies to the life insured or if the life insured is a split TPD life insured under a Total Care Plan policy and Life Care applies to them under the split TPD super policy.
- This option isn't available to occupations we classify as heavy risk, manual or aviation.

When we waive premiums

Under this option, if the *life insured* is *totally and temporarily disabled* for more than three months we'll waive the Life Care and any TPD, Trauma Cover or Child Cover premiums for the policy that fall due after the first three months of *total and temporary disability*. If the *life insured* is a *split TPD life insured* under a Total Care Plan policy, we'll only waive the premiums for the *split TPD Cover* under that policy.

If you have income protection under the same policy we continue to charge premiums for that cover (unless an income protection waiver applies to the cover, see page 84).

This waiver only applies while the *life insured* is *totally and temporarily disabled* after the three month qualifying period and up to the earlier of:

- the cover expiry date, if any
- the policy anniversary date before the life insured turns 65.

While we're waiving premiums:

- the automatic indexation described on page 33 doesn't apply and begins again on the policy anniversary date immediately after the waiver of premiums ends
- you can't increase your cover under the Guaranteed Insurability option (personal events), Guaranteed Insurability option (business events) or the Business Safe Cover option.

When we won't waive premiums

We won't waive premiums if the *life insured* is *totally and temporarily disabled*, directly or indirectly, by:

- any intentional self-inflicted injury or any attempt at suicide or
- an act of war (whether declared or not).

Guaranteed Insurability option (personal events)

Effect of the Guaranteed Insurability option

Lets you increase cover without providing more health information if you experience certain personal events.

You can increase any *Life Care* and any *Trauma Cover* without further evidence of health after certain personal events occur to the *life insured*.

When you can increase your cover using this option

You can increase your cover once every 12 months before the earlier of:

- the cover expiry date, if any
- the policy anniversary date after the life insured's 55th birthday.

How much can I increase my	cover by using this option?
Personal event	Cover can be increased by up to the lesser of
The life insured: marries or reaches the second anniversary of a de facto relationship adopts or becomes a natural parent of a child has a spouse die has a child start secondary school or gets divorced.	25% of the existing cover\$200,000 per event.
The life insured mortgages a home or increases a home mortgage.	 50% of the existing Life Care 25% of the existing Trauma Cover the amount of the new mortgage in the case of an increase to an existing mortgage, the amount of the increase \$200,000.

- 25% of the existing cover
- ten times the amount by which annual income has increased as a result of the change in employment
- \$200,000.



Note: If you have both Life Care and Trauma Cover:

- you must increase your Life Care in the same proportion as you increase your Trauma Cover, and
- the *Trauma Cover* can never end up being more than the *Life Care*
- if this policy is a flexi-linked policy and this option applies to the flexi-linked life insured, flexi-linked Trauma Cover can't be increased for the flexi-linked life insured unless the primary Life Care is increased in the same proportion. The flexi-linked Trauma Cover can never end up being more than the primary Life Care.

Requirements

To use this option you must give us written notice within 30 days before or after the personal event or *policy* anniversary. If we ask for it, you must give us proof, satisfactory to us, that the personal event has occurred and the date it occurred.

The increase in cover takes effect from the date we notify you in writing, which will be within 30 days of the date our requirements are met.

Premiums

If you use this option we recalculate the premium to take into account the increase in cover, using the current premium rates and considering the *life insured's* age when the increase occurs. We do this recalculation whether or not the Level premium rate option has been chosen. For more information about how we calculate premiums if you have the Level premium rate option please refer to 'Level premium rate option' on page 97.

We stop charging a premium for this option on the earlier of:

- the cover expiry date, if any
- the policy anniversary date after the life insured's 55th birthday.

Restrictions

Marrying a de facto partner

If you use this option for the *life insured*'s second anniversary of a *de facto relationship*, you can't use it again if the *life insured* marries the person with whom they had the *de facto relationship*.

Life Care

Life Care can't be increased under this option if a medical loading of more than 50% applies. Medical loadings are specified in the Policy Schedule (refer to the Provisional Offer we provided).

Trauma Cover

Trauma Cover can't be increased under this option if:

- the cover exceeds \$2 million or the increase would cause the cover to exceed \$2 million
- the cover was issued with special conditions or exclusions or the premium payable for the cover has a premium loading (for special conditions or exclusions, please refer to your policy schedule).

- Life Care doesn't apply to the life insured, unless this
 policy is a flexi-linked policy and the Trauma Cover is
 flexi-linked Trauma Cover
- a death, trauma or disablement benefit has been paid, or is payable, by us for the *life insured* under this or any other policy
- circumstances exist which, if the subject of a claim under this or any other policy, would result in us paying a death, trauma or disablement benefit for the life insured.

The sum of all increases to the *Trauma Cover* under this option must not exceed the amount of the *Trauma Cover* in place when it first started.

Same terms will apply

All existing exclusions and special conditions apply to cover increased under this option.

Previous increases or reinstatements

This option isn't available if an increase or reinstatement of cover has been declined.

Plan Protection option

You can't use this option if we're waiving premiums under the Plan Protection option. If this policy is a *primary policy* or a *flexi-linked policy* under which *flexi-linked Trauma Cover* applies, you can't exercise this option for the *flexi-linked life insured* while we're waiving premiums for the *life insured* under the Plan Protection option under either this or the other policy.

Change of policy owner

If the original policy owner is no longer the beneficial owner of this policy, this option can only be used if we agree or if the policy owner or beneficial owner is:

- the life insured
- the spouse of the life insured, or
- a trustee who either agrees to the life insured using the option or holds the policy for the benefit of, or to be held in trust for, the life insured and/or the life insured's spouse, children and/or dependants.

Note: Nominating a beneficiary isn't a change in beneficial ownership.

Notes:

- This option isn't available for a policy with Guaranteed Insurability option (business events) or Business Safe Cover option.
- This option isn't available with split TPD.
- If this policy is a flexi-linked policy under which flexi-linked Trauma Cover applies, this option can't apply to the flexi-linked life insured under this policy unless it applies to the life insured under the primary policy.
- If this policy is a *primary policy* or *flexi-linked policy* under which this option applies to the *flexi-linked life insured*, the option ceases to apply under this policy if, under the other policy, the option ceases to apply to the *flexi-linked life insured*.

Guaranteed Insurability option (business events) and Business Safe Cover option

Guaranteed Insurability option (business events) – Lets you increase cover without providing more health information if certain business events occur.

Business Safe Cover option – When assessing your application, we'll allow for future increases in cover. So, if certain business events occur you can increase your cover without providing more health information.

The business events to which these options can apply are as follows:

- business growth
- key person
- financial interest
- business loan.

The business event indicated on the application for the policy is the only business event for which the relevant option can be used.

Eligibility

The options can be taken for a *life insured* up to age 59 if the Stepped premium rate option is chosen or 54 if the Level premium rate option is chosen.

The options can't be taken together. Neither of them can be taken if the Guaranteed Insurability option (personal events) or *split TPD* or *flexi-linking* is chosen.

When you can increase your cover using these options

Guaranteed Insurability option (business events)

You can increase your *Life Care, TPD Cover* or *Trauma Cover* once every 12 months before the earlier of:

- the cover expiry date, if any
- the policy anniversary date after the life insured's 49th birthday (Trauma Cover) or 65th birthday (Life Care and TPD Cover).

Business Safe Cover option

You can increase your *Life Care*, *TPD Cover* or *Trauma Cover* once every 12 months before the earlier of:

- the cover expiry date, if any
- the policy anniversary date after the life insured's 60th birthday (Trauma and TPD Cover) or 70th birthday (Life Care).

The business events are explained below:

What does the business event involve?

When can cover be increased for the business event?

Business growth

A business exists in which the policy owner and the *life insured* are involved. The value of the business grows.

Key person

In our opinion, the *life insured* is crucial to the operation of the business in which the policy owner is involved.

The value of the *life insured* to the business grows.

The value of the life insured's

Financial interest

The life insured has a financial interest in a business in which the policy owner also has a financial interest.

st in a financial interest in the hich the policy business grows.
s a financial

The life insured must hold their financial interest in the business as a partner, shareholder or unit-holder and the interest must be the subject of a buy/sell share purchase or business succession agreement.

Business Ioan

There is a business loan under which both the policy owner and the *life insured* are borrowers.

The amount of the business loan increases.

Valuing the increase

If an increase in cover is applied for business growth, key person or financial interest, a qualified accountant or valuer we have approved must calculate the revised valuation of the business, the value of the *life insured* to the business or the *life insured*'s financial interest in the business, as applicable.

For business loan, you must provide us with loan documentation, acceptable to us, evidencing the increase in the business loan.

In all cases, we must agree to the financial basis for the revised cover, but we won't withhold our agreement unreasonably.



Premiums

If one of these options are used, we recalculate the premium to take into account the increase in cover. We do this whether or not the Level premium rate option applies and according to the current premium rates based on the *life insured's* age when the cover increases.

We stop charging premium for an option when it can no longer be used.

Restrictions to both

The following restrictions and requirements apply to both the Guaranteed Insurability option (business events) and the Business Safe Cover option.

Exclusions and special conditions

All existing exclusions and special conditions apply to cover increased under one of these options.

Previous increases or reinstatements

An option isn't available if an increase or reinstatement of cover has been declined.

Life Care

Life Care can't be increased if a medical loading of more than 50% applies.

Maintaining proportion

If more than one of *Life Care, Trauma Cover* and *TPD Cover* apply, all the cover must be increased in the same proportion.

Life Care is the maximum

TPD Cover and Trauma Cover can never exceed Life Care as a result of an increase in cover under one of these options.

TPD and Trauma Cover

Neither *TPD* nor *Trauma cover* can be increased if the cover was issued with special conditions or exclusions or the premium payable for the cover has a premium loading.

Plan Protection option

Neither of the options can be used while we're waiving premiums under the Plan Protection option.

Change of policy owner

If the original policy owner is no longer the beneficial owner of this policy, the option can only be used if we agree or if the policy owner or beneficial owner is:

- the life insured
- the spouse of the life insured, or
- a trustee who either agrees to the life insured using the option or holds the policy for the benefit of, or to be held in trust for, the life insured and/or the life insured's spouse, children and/or dependants.

Note: Nominating a beneficiary isn't a change in beneficial ownership.

Three year limit

The business event that triggers the increase in cover must have occurred no more than three years before the date the increase is applied for.

Within 30 days of valuation

The increase in cover must be applied for within 30 days of the date the qualified accountant or valuer issues a written revaluation of:

- for business growth, the value of the business
- for key person, the value to the business of the life insured
- for financial interest, the value of the life insured's financial interest in the business.

Or, for business loan, the application must be made within 30 days of the increase in the business loan.

Information to be provided

We must be given all the financial information we request about:

- for business growth, the valuation of the business
- for key person, the value of the life insured to the business
- for financial interest, the value of the life insured's financial interest in the business
- for business loan, the increase in the business loan.

The increase in cover takes effect from the date we notify in writing, which will be no later than 30 days from the date we agree to the financial basis for the revised cover.

Note: If *flexi-linking* applies to this policy, neither Guaranteed Insurability (business events) or Business Safe Cover option can apply to the *flexi-linked life insured*. Also, if this policy is a *split TPD policy*, neither of these options can apply to the *split TPD Cover*.

Restrictions on the Guaranteed Insurability option (business events)

The following restrictions and requirements apply to the Guaranteed Insurability option (business events).

Life Care

This option can only be used to increase *TPD Cover* or *Trauma Cover* if *Life Care* also applies to the *life insured*.

Maximum cover

\$10 million is the maximum amount of *Life Care* which can apply for a *life insured* before we require medical evidence for an increase.

For *TPD* and *Trauma*, there is no limit on increases as long as you don't exceed the maximum cover set out on page 9.

The sum of all increases to the *Trauma Cover* under this option must not exceed the amount of the *Trauma Cover* when it first started.

Timing

This option can't be used on or after the earlier of the *cover* expiry date, if any and the *policy anniversary date* after the *life insured's* 65th birthday.

Trauma Cover can't be increased under this option on or after the *policy anniversary date* before the *life insured's* 50th birthday.

Conditions and loadings

This option can't be used to increase *TPD Cover* or *Trauma Cover* issued with special conditions, premium loadings or exclusions.

Maximum increases

For each of the three types of cover, the maximum increase in cover is the lesser of 25% of the existing cover and the amount set out in the following table:

Business Event	Maximum increase
Business growth	the actual increase in the value of the business
Key person	the actual increase in the value of the <i>life insured</i> to the business
Financial interest	the actual increase in the value of the <i>life insured's</i> financial interest in the business
Business loan	the actual increase in the amount of the business loan

Note: There is a \$2 million per annum limit on increases under *Life Care*.

Restrictions on the Business Safe Cover option

The following restrictions and requirements apply to the Business Safe Cover option.

Maximum increases

For each of the three types of cover, the maximum increase in cover is:

Business Event	Maximum increase
Business growth	the actual increase in the value of the business
Key person	the actual increase in the value of the <i>life insured</i> to the business
Financial interest	the actual increase in the value of the <i>life insured's</i> financial interest in the business
Business loan	the actual increase in the amount of the business loan

Percentage cap

A percentage cap on an increase in cover applies if, when the existing cover first started, the amount of the cover was less than:

- for business growth, the total value of the business ('total value')
- for key person, the total value of the life insured to the business ('total value')
- for financial interest, the total value of the life insured's financial interest in the business ('total value')
- for business loan, the amount of the loan.

If the cap applies, the new amount of cover after the increase can't be more than the original amount of cover when measured as a percentage of the total value or amount of the loan as at the relevant time the respective amounts of cover were put in place.

TPD and Trauma Cover

If only *Trauma Cover* and *TPD Cover* apply, the *TPD Cover* can never exceed the *Trauma Cover*.

When the Business Safe Cover option ends

The Business Safe Cover option ends for a *life insured* on the earliest of the following:

- when the Life Care, Trauma Cover or the TPD Cover for the life insured can no longer be increased under this option
- when we've paid a benefit, or a benefit is payable, for the life insured under this policy
- when circumstances exist which, if the subject of a claim, would result in us paying a benefit for the life insured under this policy
- on the date the option is cancelled



- on the policy anniversary date before the life insured's 60th birthday, but only for increases in any Trauma Cover or TPD Cover
- on the policy anniversary date before the life insured's 70th birthday.

Maximum insurance cover

The maximum cover which can apply for a *life insured* before we require medical evidence for an increase under this option is the lesser of:

For Life	For Trauma	For TPD
Care	Cover	Cover
 ♦ \$10 million ♦ three times the Life Care that applied when the cover first started (plus any indexation increases applied) 	 \$2 million three times the Trauma Cover that applied when the cover first started (plus any indexation increases applied) the amount of any Life Care 	 \$5 million three times the TPD Cover that applied when the cover first started (plus any indexation increases applied) the amount of any Life Care doesn't apply, the amount of any Trauma Cover

For each of the three types of insurance:

- for business growth, the value of the business
- for key person, the value of the life insured to the business
- for financial interest, the value of the life insured's financial interest in the business
- for business loan, the amount of the business loan.

Because sickness and accidents happen.





TPD Cover pays a lump sum if you are totally and permanently disabled.

In Summary

In this section we set out the built in benefits, features and optional extras which apply if you have *TPD Cover*.

Included benefits

Benefit A brief explanation		Outside super	Inside	super	Fantall
		Total Care Plan	Total Care Plan Super	SMSF Plan	For full details see page
TPD Cover benefit	A lump sum if you're totally and permanently disabled	V	V	V	44
Death benefit	Under a stand-alone TPD policy, we pay a \$10,000 lump sum if you die	V	-	~	45
Severe Hardship Booster benefit	Doubles the TPD lump sum if you suffer a specified disability due to an accident	V	~	~	47
Financial Planning benefit	Up to \$5,000 to help cover the costs of financial advice	V	-	-	47
Loyalty Bonus benefit	Once cover is held for five years, automatically increases payment of the TPD Cover benefit by 5%	V	V	V	47
Accommodation benefit	Helps cover the accommodation costs of an immediate family member who needs to stay nearby if, because of your total and permanent disability, you are confined to bed a long way from home	V	-	-	48

Included features

		Outside super	Inside super		
Feature	A brief explanation	Total Care Plan	Total Care Plan Super	SMSF Plan	For full details see page
Automatic indexation	Automatically increases the TPD Cover each year to help keep pace with inflation	V	~	~	48
Continuation option	Lets you continue TPD Cover outside super without providing further health evidence	-	V	-	48
Option to convert	If you have a stand-alone TPD policy, Life Care can be obtained under another policy without providing health evidence	V	_	V	49

Optional extras (at an additional cost)

The optional extras only apply to your policy if they appear in your policy schedule.

		Outside super	Inside	super	
Option	A brief explanation	Total Care Plan	Total Care Plan Super	SMSF Plan	For full details see page
Plan Protection	You don't pay TPD premiums while you are totally and temporarily disabled	~	V	~	49
Guaranteed Insurability (business events)	Lets you increase TPD Cover without providing health information, if certain business events occur	V	-	-	49
Business Safe Cover	On assessing your application we'll allow for three times the chosen amount of TPD Cover so, when specific business events occur, you can increase the cover without providing more health information	V	-	-	49

Split TPD

Our *split TPD* arrangement allows you to link *TPD Cover* which is not available inside super (e.g. *own occupation TPD Cover*) with *TPD Cover* which is available inside super (e.g. any occupation *TPD Cover*). Refer to 'Do you want split TPD?' on page 18 for more information.

TPD Cover benefit

A lump sum if you're totally and permanently disabled.

When we pay it

We pay you the *TPD Cover benefit* if the *life insured* becomes *totally and permanently disabled* while *TPD Cover* applies to them.

It is important you understand that if *TPD Cover* still applies on the *policy anniversary date* before the *life insured*'s 65th birthday, then from that date we'll only pay a *TPD Cover benefit* if the *life insured* suffers from *loss of independent existence*. For a *super policy*, the *life insured* must also meet the additional requirements that apply under the relevant TPD definition relating to *loss of independent existence*.

What exclusions apply

We won't pay a *TPD Cover benefit* if the *life insured* becomes *totally and permanently disabled*, directly or indirectly, by any intentional self-inflicted injury or any attempt at suicide.

We won't pay a *TPD Cover benefit* if all of the following applies:

- Life Care doesn't apply to the life insured under this policy
- the life insured is neither a flexi-linked life insured nor a split TPD life insured to whom Life Care applies under the split super policy
- the life insured suffers a day one condition
- the definition of total and permanent disablement for which the claim is made, includes a requirement that, as a result of the day one condition, the life insured be absent from active employment or unable to perform domestic duties and be confined to the home
- the life insured dies from any cause within eight days of first being diagnosed with the day one condition.



We won't pay a *TPD Cover benefit* for any condition which arises, directly or indirectly, as a result of a permanent or temporary banning, deregistration or disqualification which:

- arises solely from disciplinary action undertaken against the life insured and
- prevents them from pursuing, practising or engaging in their occupation or profession.

When TPD Cover ends

TPD Cover ends on the first of:

- we pay the TPD Cover benefit
- we pay any Life Care benefit, including the Terminal Illness benefit
- the TPD Cover reduces to less than \$10,000
- if the TPD Cover is flexi-linked TPD Cover, when the primary Life Care ends for any reason
- if the TPD Cover is split TPD Cover under a Total Care Plan policy, when any Life Care for the split TPD life insured under the split TPD super policy ends for any reason
- the policy anniversary date before the life insured's 99th birthday (75th birthday for Total Care Plan Super)
- if the TPD Cover is split TPD Cover under a Total Care Plan policy, the policy anniversary date before the life insured's 65th birthday
- if the TPD Cover is split TPD Cover under a Total Care Plan policy, when the TPD Cover for the split TPD life insured under the split TPD super policy ends for any reason
- the cover expiry date, if any
- when this policy ends
- if the TPD Cover is split TPD Cover, when we pay a TPD Cover benefit for the split TPD life insured under the other split TPD policy other than for partial and permanent disability.

Partial and Permanent Disability

Note: We don't pay a *TPD Cover benefit* for *partial and* permanent disability under a super policy.

If we pay the *TPD Cover benefit* for *partial and permanent disability*, the *TPD Cover* doesn't end on that payment. Instead, the cover is reduced by the amount paid.

If the *TPD Cover* reduces to less than \$10,000 or another *TPD Cover* ending event occurs, the cover then ends.

We only pay one benefit

If you can claim a *TPD Cover benefit* for *partial and* permanent disability and the *life insured's* condition also entitles you to claim a Partial Trauma Cover benefit (see page 53), we pay the higher of the two benefits, not both.

Loss of independent existence

If TPD Cover still applies on the policy anniversary date before the life insured's 65th birthday, then from that date we'll only pay a TPD Cover benefit if the life insured suffers from loss of independent existence. For a super policy, the life insured must also meet the additional requirements that apply under the relevant TPD definition relating to loss of independent existence.

If flexi-linking or split TPD apply to a policy

If this policy is a *flexi-linked policy*, the amount of any *flexi-linked TPD Cover* for a *flexi-linked life insured* reduces from time to time so it's no greater than the amount of *primary Life Care* applying for the *life insured* under the *primary policy*. If, as a result of this reduction, the *flexi-linked TPD Cover* would be less than \$10,000 the cover ends.

If *split TPD Cover* applies to a *life insured* under this policy, the amount of that cover reduces from time to time so it's no greater than the amount of the *split TPD Cover* applying to the *split TPD life insured* under the other *split TPD policy*. If, as a result of this reduction, the *TPD Cover* would be less than \$10,000 the cover ends.

If split TPD Cover applies to a life insured under a policy, it can't increase unless the split TPD Cover applying under the other split TPD policy is increased to the same amount.

Effect on other benefits

lf:

- we pay a TPD Cover benefit or
- this policy is a split TPD super policy and we pay a split TPD Cover benefit under the Total Care Plan policy,

we reduce:

- any Life Care by the amount we pay and the Life Care Buy Back benefit may apply (see 'Life Care Buy Back benefit' on page 32)
- any Trauma Cover by the amount we pay; if this reduces your Trauma Cover to less than \$10,000, the Trauma Cover ends.

Death benefit

Under a stand-alone TPD policy, we pay a \$10,000 lump sum if you die.

When it applies

The Death benefit applies when *TPD Cover* applies to the *life insured* but not *Life Care* or *Trauma Cover*.

However, the benefit doesn't apply for:

- a flexi-linked life insured or
- a split TPD life insured to whom Life Care applies under the super policy.





When we pay it

We pay the Death benefit if the *life insured* dies and we don't pay a *TPD Cover benefit* for the *life insured*.

What we pay

We pay a Death benefit of \$10,000.

Severe Hardship Booster benefit

Doubles the TPD lump sum if you suffer a specified disability due to an accident.

When we pay it

We pay this benefit if we pay you a *TPD Cover benefit* because, amongst other things, the *life insured* suffered as a direct result of an *injury*:

- the total and permanent loss of use of two limbs; or
- blindness in both eyes; or
- the total and permanent loss of the use of one limb and blindness in one eye;

where

- 'limb' means the whole hand below the wrist or whole foot below the ankle.
- 'blindness' means the permanent loss of sight to the extent that:
 - visual acuity is 6/60 or less or
 - the visual field is reduced to 20 degrees or less of arc

whether aided or unaided and all as certified by a *relevant* medical specialist.

What we pay

We increase the TPD Cover benefit by the lesser of:

- 100%
- \$250,000
- if Life Care applies to the life insured under this policy, the difference between that cover and your TPD Cover when the life insured was first found to have the disability
- if Trauma Cover applies to the life insured under this
 policy but not Life Care, the difference between that
 cover and your TPD Cover when the life insured was first
 found to have the disability
- if the TPD Cover under this policy is flexi-linked TPD Cover, the difference between that cover and the primary Life Care under the primary policy when the flexi-linked life insured was first found to have the disability
- if the TPD Cover is split TPD Cover under a Total Care Plan policy, the difference between that cover and any Life Care applying to the split TPD life insured under the super policy when the life insured was first found to have the disability.

This increase doesn't apply to any TPD Cover Loyalty Bonus benefit.

Effect on other benefits

We reduce any *Life Care* and *Trauma Cover* you have (including any loyalty bonus or booster benefits that apply) by the amount of the TPD Cover Severe Hardship Booster benefit payable under this policy or, if the *life insured* is a *flexi-linked life insured* or *split TPD life insured*, under the other policy to which *flexi-linking* or *split TPD* applies.

Financial Planning benefit

Up to \$5,000 to help cover the costs of financial advice.

When we pay it

We pay this benefit if we pay a *TPD Cover benefit* which wasn't a payment for *partial and permanent disability*.

The benefit can only be claimed once for each *life insured*. If we pay a claim, the benefit ends for the person making the claim and all other potential claimants.

To receive this benefit you must provide proof of the cost of the financial planning advice for which you're claiming reimbursement.

What we pay

We reimburse the recipient or recipients of the *TPD Cover* benefit for the cost of approved financial planning advice, obtained from an accredited financial adviser within 12 months after we paid the benefit.

Who we pay

We pay this benefit to claimants in the proportion they are entitled to the *TPD Cover benefit*. We pay up to \$5,000 for each *life insured*.

Loyalty Bonus benefit

Once cover is held for five years, automatically increases payment of the TPD Cover benefit by 5%.

When we pay it

If the *life insured* becomes totally and permanently disabled after the fifth anniversary of the date insured from and we pay the *TPD Cover benefit*, we increase the benefit by 5%. The 5% increase doesn't apply to any TPD Cover Severe Hardship Booster benefit.

If the policy is reinstated or replaced

If this policy is reinstated or replaced by another policy (and we agree it's a replacement policy), we treat the reinstated or replacement policy (or this policy, if it's the replacement policy) as a continuation of the original policy to work out whether the fifth anniversary has occurred.

When working out if and when the fifth anniversary has occurred, we include the period the policy was not in force and also the period that the previous policy was in force.

We do this on the basis that the *TPD Cover* and TPD Cover Loyalty Bonus benefit only restart from the date of reinstatement or replacement.

We won't pay a benefit for anything that happened or first became apparent while the policy was not in force.

Effect on other benefits

We reduce any *Life Care* and *Trauma Cover* you have (including any loyalty bonus or booster benefits that apply) by the amount of the TPD Cover Loyalty Bonus benefit payable under this policy or, if the *life insured* is a *flexi-linked life insured* or *split TPD life insured*, under the other policy to which *flexi-linking* or *split TPD* applies.

Accommodation benefit

Helps cover the accommodation costs of an immediate family member who needs to stay nearby if, because of total and permanent disability, you are confined to bed a long way from home.

When we pay it

We'll pay this benefit if:

- a TPD Cover benefit has been paid or is payable, and
- on medical advice from a medical practitioner the life insured must stay more than 100 kilometres from their home or travel to a place more than 100 kilometres from their home, and
- the life insured is confined to bed due to the condition for which the TPD Cover benefit has been paid or is payable, and
- an immediate family member is accommodated near the life insured (other than in their home) or has to stay away from their home.

What we pay

We pay up to \$350 a day to help cover the costs of accommodating the *immediate family member*.

We pay this benefit for up to 30 days in each 12 month period commencing on:

- the date we first paid the benefit and
- each anniversary of that date.

The benefit ends on the earliest of:

- the life insured's death
- the cover expiry date, if any
- when the policy terminates.

Automatic indexation

Automatically increases TPD Cover each year to help keep pace with inflation.

On each *policy anniversary date* we'll increase any *TPD Cover*. The rate of increase is the greater of:

- 3%
- any percentage increase in the Australian Consumer Price Index (CPI) (all groups – eight capital cities combined).

To work out the change in the CPI we'll compare the index figure published three months before your *policy* anniversary date with the index figure published in the corresponding period one year earlier. If the CPI isn't published, then we'll use another appropriate index.

Effect on your premium

When we increase the cover through indexation, we'll also increase the premium. The premium increase is based on:

- the increased cover
- the life insured's age next birthday (unless the Level premium rate option applies and the policy anniversary date before the life insured's 65th birthday has not occurred)
- our then current premium rates for this class of policy and
- any special additional premium we've previously told you applies.

Any exclusion, additional premium or other special condition we've previously told you about will also apply to the increased cover.

When indexation doesn't apply

Automatic indexation won't apply while we're waiving premiums under the Plan Protection option.

If the TPD Cover is flexi-linked TPD Cover and automatic indexation doesn't apply to the primary Life Care under the primary policy, automatic indexation doesn't apply to the flexi-linked TPD Cover. Automatic indexation increases in flexi-linked TPD Cover only apply to the extent they don't result in the cover exceeding the primary Life Care applying to the life insured under the primary policy.

If the TPD Cover is split TPD Cover and automatic indexation doesn't apply to the split TPD Cover under the other split TPD policy, automatic indexation doesn't apply to the split TPD Cover under this policy. Automatic indexation increases in split TPD Cover under a Total Care Plan policy only apply to the extent they don't result in the cover exceeding any Life Care applying to the split TPD life insured under the split TPD super policy.

If you don't want indexation

You can choose not to accept this increase by telling us within one month of the *policy anniversary date*. You can phone or write to us.

Continuation option – converting TPD Cover held on a Total Care Plan Super policy

Lets you continue TPD Cover outside super without providing further health evidence.

This option only applies if you also convert *Life Care* under this policy.



You can convert any *TPD Cover* under a Total Care Plan Super policy to any other total and permanent disablement or similar insurance we have available under another policy at the date of conversion. You can do this without providing evidence of the *life insured's* health, but subject to current occupation and income details (satisfactory to us), and as long as:

- the life insured is 60 years old or less
- the total and permanent disablement or similar cover under the new policy doesn't exceed the TPD Cover benefit which we would have paid under the Total Care Plan Super policy if the life insured became totally and permanently disabled on the date the right is exercised.

If you convert *split TPD Cover*, the *split TPD Cover* under the Total Care Plan policy ends.

For other conditions that apply please refer to 'General conditions for Continuation options' on page 104.

Option to convert

If you have a stand-alone TPD policy, Life Care can be obtained under another policy without providing health evidence.

When you can use this option

You can take out *Life Care* under a new individual policy without providing further medical evidence if we pay a *TPD Cover benefit* which ends your *TPD Cover* under the same policy and at that time you have neither *Life Care* nor *Trauma Cover* for the *life insured*.

What you must do

To receive *Life Care* under a new individual policy in this situation you must do certain things. If you don't do these things as required, you can't take out the *Life Care*.

Written notice

You must give us written notice within 30 days after the first anniversary of the payment of the *TPD Cover benefit* (but not before that first anniversary).

If we originally issued this policy on the basis of an electronic application and personal statement via our online application facility, you must, before taking out the *Life Care*, give us the confirmation in the form we require.

Premiums

You must:

- pay the first premium under the new individual policy within the relevant 30-day period
- ensure there are no premiums overdue under this policy when the TPD Cover ends.

Requirements

For the new individual policy, you or, where applicable, the *life insured* must meet our minimum policy issue and underwriting requirements.

How we issue the policy

We'll issue the Life Care policy to you:

- under a new individual policy on the life insured's life which provides Life Care in an amount equal to the TPD Cover which applied to the life insured under this policy on the day before it ended
- from the date you validly exercise the option and no earlier
- on the terms and at the premium rates current for the individual policy when it's issued
- without the benefit of any of the optional features which can be selected under the individual policy, unless we agree otherwise
- with the same premium loadings, exclusions and special conditions that applied to the life insured under this policy.

Notes:

- This option only applies if you have TPD Cover but don't have Life Care or Trauma Cover under this policy.
- This option doesn't apply for a flexi-linked life insured or for a split TPD life insured to whom Life Care applies under the split TPD super policy.

Plan Protection option

You don't pay TPD premiums while you are totally and temporarily disabled.

To see how Plan Protection Option applies to this cover, please refer to page 36.

Guaranteed Insurability option (business events) and Business Safe Cover option

See 'Guaranteed Insurability option (business events) and Business Safe Cover option' on page 38.

Note: The Guaranteed Insurability option (business events) is only available if *Life Care* applies to the *life insured*.





Trauma Cover is designed to help you if you are diagnosed with one of the specified trauma conditions which cause a significant setback to your health.

Most adults rely on the continued growth and success of their career or business to achieve their long term financial goals. If you don't make a full recovery after a set-back in your health or significant financial expenses result, reaching those goals could be at risk.

Trauma Cover pays a lump sum for your specified trauma conditions such as cancer, heart attack and stroke. These conditions are medically defined in this PDS and we will only pay a benefit for them if you meet the precise meaning of the condition.

To illustrate this using some key trauma conditions:

- for cancer, we only cover certain types of cancer and, for some types, we only cover them if they're of the required severity. A benefit won't be paid if you are diagnosed with cancer but it's not a type covered by our definition or, if it is covered, it is not of the required severity. For example, if you are diagnosed with a benign cancer you won't be paid a benefit.
- for heart attack, we only cover a heart attack if it's of the required severity. A benefit won't be paid if you are diagnosed with a heart attack but it is not of the required severity set out in our definition.

In Summary

In this section we set out the built in benefits, features and optional extras that apply if you have *Trauma Cover*. *Trauma Cover* and *Child Cover* aren't available under a policy inside super.

Included benefits

Benefit	A brief explanation	For full details see page
Trauma Cover benefit	A full or partial benefit if you are diagnosed with a specified trauma condition	55
Loyalty Bonus benefit	Once cover is held for five years, automatically increases a payment of the Trauma Cover benefit by 5%	56
Severe Hardship Booster benefit	Doubles the lump sum we pay if you're diagnosed with certain serious trauma conditions	57
Trauma Buy Back benefit	Automatically reinstates Trauma Cover if we pay a Trauma Cover claim	57
Financial Planning benefit	Up to \$5,000 to help cover the costs of financial advice	59
Accommodation benefit	Helps cover the accommodation costs of an immediate family member who needs to stay nearby if due to a trauma you are confined to bed a long way from home	59

Included features

Feature	A brief explanation…	For full details see page
Automatic indexation	Automatically increases Trauma Cover each year to help keep pace with inflation	59

Optional extras at an additional cost

The optional extras only apply to your policy if they appear in your policy schedule.

Option	A brief explanation	For full details see page
Trauma Plus Cover	A partial benefit for extra trauma conditions	55
Trauma Buy Back Plus	An enhanced Trauma Buy Back benefit that allows you to claim for extra Trauma Cover conditions under the reinstated cover	57
Plan Protection	You don't pay trauma premiums while you are totally and temporarily disabled 6	
Guaranteed Insurability (personal events)	Lets you increase Trauma Cover without providing more health information if you experience certain personal events	60
Guaranteed Insurability (business events)	Lets you increase Trauma Cover without providing more health information if certain business events occur	
Business Safe Cover	When we assess your application we'll allow for three times the chosen amount Cover of cover so that, when specific business events occur, you can increase Trauma Cover without providing more health information	
Child Cover	A lump sum if your child dies or is diagnosed with a specified trauma	60

Trauma Cover

What it covers

We pay a benefit in full or part for the medical conditions and procedures listed in the tables starting on page 53. These conditions and procedures have specific meanings which are set out in full in the 'Medical definitions' on page 146.

The conditions and procedures you are covered for depend on the type of *Trauma Cover* you take out under your policy. You can take out:

- Trauma Cover, which covers you for the essential medical conditions and procedures we call the Trauma Cover conditions in this PDS
- Trauma Plus Cover, which covers you for the extra medical conditions and procedures we call the Trauma Plus Cover conditions in this PDS.

The schedule to your policy shows the type of cover you have.

Please note whether you have *Trauma Cover* or Trauma Plus Cover, from the *policy anniversary date* before the *life insured's* 70th birthday you are only covered for *loss of independent existence* and no other medical condition or procedure.

You can only take out Trauma Plus Cover if you first take out *Trauma Cover*.

If you take out Trauma Plus Cover with *Trauma Cover* and a condition or procedure is covered under both, we pay the benefit for the condition or procedure under Trauma Plus Cover and not *Trauma Cover*, as this results in a higher benefit. For instance, if you have Trauma Plus Cover and we pay a claim for *early stage melanoma*, we pay the benefit under Trauma Plus Cover (40%, maximum \$200,000) and not under *Trauma Cover* (20%, maximum \$100,000).



Trauma Cover conditions

Body system	Condition or procedure	How much we pay
Cancer and tumours	benign brain tumour	1009
	benign brain tumour of limited extent	20%, maximum \$100,00
	cancer	100%
	early-stage breast cancer	109
	early-stage cancer of the vulva or perineum	1009
	early-stage prostate cancer	20%, maximum \$100,000
	early-stage melanoma	20%, maximum \$100,000
Heart and vessels	cardiac arrest	1009
	cardiomyopathy	1009
	coronary artery angioplasty	10%, maximum \$25,00
	coronary artery angioplasty – triple vessel	1009
	coronary artery bypass surgery	100%
	heart attack	1009
	open heart surgery	1009
	primary pulmonary hypertension	1009
	repair and replacement of a heart valve	1009
	stroke	1009
	surgery of the aorta	1009
Brain and nerves	bacterial meningitis	1009
	coma	1009
	dementia and Alzheimer's disease	100%
	diplegia	100%
	encephalitis	1009
	hemiplegia	1009
	major head trauma	1009
	motor neurone disease	1009
	muscular dystrophy	1009
	multiple sclerosis with impairment	1009
	multiple sclerosis of limited extent	25%, maximum \$50,000
	paraplegia	1009
	Parkinson's disease with impairment	1009
	quadriplegia	1009
	tetraplegia	1009
Kidneys	chronic kidney failure	1009
Digestive system	chronic liver disease	1009
Respiratory	chronic lung disease	1009
	pneumonectomy	1009
Ear, nose and throat	loss of hearing	1009
	loss of speech	100%
Eye	blindness	1009

Body system	Condition or procedure	How much we pay*
Musculoskeletal	loss of use of limbs or sight	100%
	loss of use of one limb	10%
	severe rheumatoid arthritis	100%
Endocrine system	advanced diabetes mellitus	100%
Blood	aplastic anaemia	100%
	medically acquired HIV	100%
	meningococcal disease	100%
	occupationally acquired hepatitis B or C	100%
	occupationally acquired HIV	100%
Other	critical care	10%
	loss of independent existence	100%
	major organ or bone marrow transplant	100%
	serious injury	10%
	severe burns	100%

^{*} The percentages are expressed as a percentage of the amount of the *Trauma Cover* applying to the *life insured*. A \$10,000 minimum benefit payment applies if the benefit isn't \$0 or calculated to be \$0.

Trauma Plus Cover conditions

Body system	Condition or procedure	How much we pay*
Cancer and tumours	early-stage cancer of the cervix uteri	20%, maximum \$100,000
	early-stage cancer of the vagina	20%, maximum \$100,000
	early-stage chronic lymphocytic leukaemia	20%, maximum \$100,000
	early-stage cancer of the fallopian tubes	20%, maximum \$100,000
	early-stage melanoma	40%, maximum \$200,000
	early-stage ovarian cancer	20%, maximum \$100,000
	early-stage penile cancer	20%, maximum \$100,000
	surgical removal of a hydatidiform mole	20%, maximum \$100,000
Brain and nerves	Parkinson's disease	20%, maximum \$100,000
Ear, nose and throat	partial loss of hearing	20%, maximum \$100,000
Eye	partial blindness	20%, maximum \$100,000
Musculoskeletal	severe osteoporosis	20%, maximum \$100,000
Digestive system	severe Crohn's disease	20%, maximum \$100,000
	severe ulcerative colitis	20%, maximum \$100,000
Endocrine system	diabetes mellitus complications	40%, maximum \$200,000

^{*} The percentages are expressed as a percentage of the amount of the *Trauma Cover* applying to the *life insured*. A \$10,000 minimum benefit payment applies if the benefit isn't \$0 or calculated to be \$0.

As you can see from the tables above, for all the Trauma Plus Cover conditions and for certain Trauma Cover conditions (collectively called the Partial Trauma Cover conditions in this PDS), we only pay a part of the *Trauma Cover benefit* (a Partial Trauma Cover benefit). We may also do this under the Trauma Buy Back Plus option described on page 57. Payment of a Partial Trauma Cover benefit reduces the amount of your *Trauma Cover* by the amount paid.



Trauma Cover and Trauma Plus Cover

Trauma Cover

A full or partial benefit if you are diagnosed with a specified trauma condition.

Trauma Plus Cover

A partial benefit for extra trauma conditions.

When we pay it

We pay the *Trauma Cover benefit* (subject to the qualifying period described below) if the *life insured* is diagnosed with:

- loss of independent existence before the Trauma Cover ends or
- one of the other Trauma Cover or Trauma Plus Cover conditions before the earlier of the following dates:
 - the policy anniversary date before the life insured's 70th birthday
 - the date the Trauma Cover ends.

For severe osteoporosis, the life insured must be diagnosed before their 50th birthday.

What exclusions apply

We won't pay a *Trauma Cover benefit,* including a Partial Trauma Cover benefit, if:

- the life insured's Trauma Cover condition or Trauma Plus Cover condition is caused directly or indirectly by any intentional self-inflicted injury or any attempt at suicide, or
- the life insured dies within 14 days after first being diagnosed with the Trauma Cover condition or Trauma Plus Cover condition.

A qualifying period also applies, see this page.

We won't pay a *Trauma Cover benefit* for occupationally acquired *HIV* if:

- the infection with HIV is caused directly or indirectly by sexual activity or recreational intravenous drug use or
- before the accident occurred, the Australian government recommended an HIV vaccine for use in the occupation of the person, which vaccine the person had not taken or
- before the accident occurred, the Australian government approved a treatment which renders the HIV virus inactive and non-infectious to others.

Also, we won't pay a *Trauma Cover benefit* for occupationally acquired hepatitis B or C if:

- before the accident occurred, a cure has been found for hepatitis B and/or hepatitis C or
- the life insured has elected not to take available medical treatment which, if taken, would have prevented the infection with hepatitis B and/or hepatitis C.

When it ends

Trauma Cover ends on the earliest of:

- the policy anniversary date before the life insured's 80th birthday
- if the Trauma Cover is flexi-linked Trauma Cover, when the primary Life Care ends for any reason
- the cover expiry date, if any
- when this policy ends
- if the cover reduces to less than \$10,000
- the life insured dies
- we pay any Life Care benefit, including the Terminal Illness benefit.

Trauma Cover also ends if we pay a benefit for a condition or procedure other than a Partial Trauma Cover condition (see page 54).

Qualifying period

What conditions does it apply to?

A 90 day qualifying period applies to the following:

- all the Trauma Plus Cover conditions
- cancer
- coronary artery angioplasty
- coronary artery angioplasty triple vessel
- coronary artery bypass surgery
- early-stage breast cancer
- heart attack
- stroke.

When does it apply?

The qualifying period applies if the procedure or the symptoms or diagnosis of the condition occurred, or the circumstances leading to the procedure or the condition became apparent, either before or within the first 90 days from:

- the date insured from
- the date of any increase to the *Trauma Cover* other than by *automatic indexation* (in which case the qualifying period applies only to the amount of the increase)
- the date the Trauma Cover was first added or reinstated to this policy (except where the Trauma Cover was reinstated under the Trauma Buy Back benefit) or
- in the case of the Trauma Plus Cover conditions, the date we first agreed to provide cover for those conditions.

What happens if it applies?

If the qualifying period applies to the condition or procedure, we won't pay the *Trauma Cover benefit* for that procedure or condition or for any other procedure or condition which is directly or indirectly caused by, or related to, that procedure or condition.

If replacing other trauma cover

If we've agreed to replace existing trauma cover you have which is subject to a qualifying period of at least 90 days, the qualifying period under this policy for the same trauma conditions and procedures is the lesser of:

- 90 days
- any unexpired qualifying period under the trauma cover being replaced (including a qualifying period applied to the cover after it first started, for example, reinstatement or increases).

If the qualifying period under the trauma cover being replaced has expired, we waive the qualifying period under this policy for the same trauma conditions and procedures.

If the *Trauma Cover* under this policy exceeds the trauma cover being replaced, we apply the full 90 day qualifying period to the difference in cover.

If this policy is flexi-linked

If this policy is a flexi-linked policy, the amount of any flexi-linked Trauma Cover for a flexi-linked life insured reduces from time to time so it's no greater than the amount of primary Life Care applying for the life insured under the primary policy. The cover ends if, as a result of this reduction, the flexi-linked Trauma Cover would be less than \$10,000.

Other insurances

We may reduce the amount of the *Trauma Cover benefit* payable (to nothing if necessary) if a benefit is payable on the *life insured's* life under any other policies of insurance similar to the *Trauma Cover*.

We calculate the reduction on the basis that the amount of the *Trauma Cover benefit* payable, when added to any other benefit payable on the *life insured's* life, doesn't exceed \$2 million or a greater amount at our discretion. In calculating the reduction, we won't take into account any cover you told us about before the *Trauma Cover* first started.

If, having made the reduction, the amount of *Trauma Cover benefit* paid is less than the amount for which you've been paying premiums, we'll refund the additional premium you've paid over the previous 12 months. We base this refund on the premium which would have applied to the *Trauma Cover benefit* actually paid out.

Effect on other benefits

We reduce the amount of any *TPD Cover* by the amount of *Trauma Cover benefit* paid. The *TPD Cover* ends if this reduces *TPD Cover* to less than \$10,000.

We also reduce the amount of any *Life Care* by the amount of *Trauma Cover benefit* paid.

If you can claim both a Partial Trauma Cover benefit and a *TPD Cover benefit* for *partial and permanent disability* arising from the same condition, we pay the higher of the benefits, not both.

Partial Trauma Cover benefit

When we won't pay more than once

We won't pay a Partial Trauma Cover benefit more than once for:

- any of the Trauma Plus Cover conditions
- benign brain tumour of limited extent
- critical care
- early-stage breast cancer
- early-stage melanoma
- early-stage prostate cancer
- loss of use of one limb
- multiple sclerosis of limited extent
- serious injury.

Reduction of Trauma Cover

If we pay a Partial Trauma Cover benefit, we reduce the *Trauma Cover* by the amount we pay (including any Trauma Cover Loyalty Bonus benefit). The *Trauma Cover* ends if it's reduced to less than \$10,000.

Loyalty Bonus benefit

Once cover is held for five years, automatically increases payment of the Trauma Cover benefit by 5%.

When we pay it

If the *life insured* is diagnosed with a *Trauma Cover* condition or Trauma Plus Cover condition after the fifth anniversary of the *date insured from* and we pay a *Trauma Cover benefit* (including a Partial Trauma Cover benefit), we increase the benefit by 5%. The 5% increase doesn't apply to any Trauma Cover Severe Hardship Booster benefit (see page 57).

If the policy is reinstated or replaced

If this policy is reinstated or replaced by another policy (and we agree it's a replacement policy), we treat the reinstated or replacement policy (or this policy, if it's the replacement policy) as a continuation of the original policy to work out whether the fifth anniversary has occurred.

When working out if and when the fifth anniversary has occurred, we include the period that the policy was not in force and also the period in which the previous policy was in force.

We do this on the basis that the *Trauma Cover* and the Trauma Cover Loyalty Bonus benefit only restart from the date of reinstatement or replacement.

We won't pay a benefit for anything that happened or first became apparent while the policy was not in force.



Effect on other benefits

We reduce any *Life Care* and *TPD Cover* (including any loyalty bonus or booster benefits that apply) by the amount of the Trauma Cover Loyalty Bonus benefit.

Severe Hardship Booster benefit

Doubles the lump sum we pay if you're diagnosed with certain serious trauma conditions.

When we pay it

We pay this benefit if we pay a *Trauma Cover benefit* for one of the following:

- diplegia
- hemiplegia
- loss of use of limbs or sight
- paraplegia
- quadriplegia
- severe burns
- tetraplegia.

If this happens we increase the *Trauma Cover benefit* by the lesser of:

- 100%
- \$250,000
- if Life Care applies to the life insured under this policy, the difference between that cover and your Trauma Cover when the life insured was first diagnosed with the condition
- if flexi-linked Trauma Cover applies, the difference between that cover and the primary Life Care when the flexi-linked life insured was first diagnosed with the condition.

This increase doesn't apply to any Trauma Cover Loyalty Bonus benefit.

Effect on other benefits

We reduce any *Life Care* and *TPD Cover* (including any loyalty bonus or booster benefits that apply) by the amount of the Trauma Cover Severe Hardship Booster benefit.

Trauma Buy Back benefit and Trauma Buy Back Plus option

The Trauma Buy Back benefit is a built in feature of *Trauma Cover* but you can, at an additional cost, enhance the features of the benefit by taking out the Trauma Buy Back Plus option.

Trauma Buy Back benefit

Automatically reinstates Trauma Cover if we pay a Trauma Cover claim.

Trauma Buy Back Plus option

An enhanced Trauma Buy Back benefit that allows you to claim for extra Trauma Cover conditions under the reinstated cover.

When it applies

The Trauma Buy Back benefit and Trauma Buy Back Plus option only apply if:

- we pay a claim for the Trauma Cover benefit which reduces Trauma Cover to less than \$10,000, and
- the Trauma Cover condition for which we paid the claim was diagnosed prior to the policy anniversary date before:
 - the life insured's 70th birthday or
 - for the Trauma Buy Back Plus option, the life insured's 65th birthday.

If you took out the Trauma Buy Back Plus option and it no longer applies, the Trauma Buy Back benefit may still apply.

If the Trauma Buy Back benefit or Trauma Buy Back Plus option apply, the *Trauma Cover* is automatically reinstated to the amount that applied under the policy immediately before the *Trauma Cover* was reduced to less than \$10,000. This happens on the last day of the *buy back period*.

If this policy is a *flexi-linked policy* and the reinstated *Trauma Cover* is *flexi-linked Trauma Cover*, the reinstated cover can't exceed the amount of *primary Life Care* applying to the *flexi-linked life insured* when the reinstatement occurs.

When it doesn't apply

Neither the Trauma Buy Back benefit nor the Trauma Buy Back Plus option apply:

- if either have previously applied to the Trauma Cover
- if we have paid a TPD Cover or Terminal Illness benefit for the life insured
- if this policy is a split TPD policy and we have paid a split TPD Cover benefit for the life insured under this policy or the super policy
- if we pay a Trauma Cover benefit for loss of independent existence
- from the cover expiry date, if any or
- when this policy ends.

Reinstatement

If Trauma Cover is reinstated:

- any exclusions, medical, occupational or pastime loadings which applied to the original cover also apply to the reinstated cover
- all policy conditions apply to the reinstated cover except for:
 - the Trauma Buy Back benefit and the Trauma Buy Back Plus option
 - the Guaranteed Insurability option (both personal events and business events)
 - the Trauma Cover Loyalty Bonus benefit and
 - the Trauma Cover Severe Hardship Booster benefit.

When we pay

If none of the exclusions listed under 'When we won't pay' apply and your claim under the reinstated *Trauma Cover* is payable, we pay the *Trauma Cover benefit* provided for in the tables on pages 53 and 54.

If, however, you have the Trauma Buy Back Plus option, the amount of the *Trauma Cover benefit* we pay may be limited for certain Trauma Cover conditions, as explained below under 'What happens if you have the Trauma Buy Back Plus option'.

When we won't pay - exclusions

We won't pay a claim under the reinstated *Trauma Cover* for:

- any Trauma Cover condition that first occurred or was first diagnosed, or the symptoms of which first became reasonably apparent, before the reinstatement of the Trauma Cover
- 2. the same Trauma Cover condition for which we paid a claim under the original *Trauma Cover*
- a Trauma Cover condition which, in our opinion (as confirmed by a specialist medical practitioner we nominate):
 - arises in connection with
 - is a complication of
 - · results from or
 - · is a treatment for

a condition for which we paid a claim under the original *Trauma Cover*

 any condition listed under 'Heart and vessels' in the 'Trauma Cover conditions' table on page 53, if under the original *Trauma Cover* we paid a claim for any one or more of the conditions listed

- any condition listed under 'Cancer and tumours' in the tables on pages 53 and 54, if under the original *Trauma Cover* we paid a claim for any one or more of the conditions listed
- 6. paraplegia, quadriplegia, hemiplegia, diplegia or tetraplegia as a result of a stroke, if under the original Trauma Cover we paid a claim for any one or more of the conditions listed under 'Heart and vessels' in the 'Trauma Cover conditions' table on page 53
- 7. any condition listed under 'Heart and vessels' in the 'Trauma Cover conditions' table on page 53, if under the original *Trauma Cover* we paid a claim for *paraplegia*, *quadriplegia*, *hemiplegia*, *diplegia* or *tetraplegia* as a result of a *stroke*.

What happens if you have the Trauma Buy Back Plus option

If the Trauma Buy Back Plus option appears on your policy schedule, we won't apply:

- the 2nd, 3rd or 4th exclusion under 'When we won't pay' if:
 - the claim under the reinstated *Trauma Cover* is for a condition listed under 'Heart and vessels' in the 'Trauma Cover conditions' table on page 53 and
 - we paid a claim under the original Trauma Cover for any one or more of the conditions listed under 'Heart and vessels'.
- the 2nd, 3rd or 5th exclusion under 'When we won't pay' if:
 - the claim under the reinstated *Trauma Cover* is for a condition listed under 'Cancer and tumours' in the tables on pages 53 and 54, and
 - we paid a claim under the original *Trauma Cover* for any one or more of the conditions listed under 'Cancer and tumours'.

lf:

- we don't apply any one or more of the 2nd, 3rd, 4th and 5th
 exclusions to your claim under the reinstated *Trauma Cover*because you have the Trauma Buy Back Plus option and
- the claim is payable because no other exclusion applies under 'When we won't pay' and you otherwise meet the policy conditions,

we limit any benefit payable under the reinstated *Trauma Cover* to that set out in the table on the following page:

If under the original <i>Trauma Cover</i> , a claim was paid for any one or more of the Trauma Cover conditions:	If the Trauma Cover condition for which you claim under the reinstated <i>Trauma Cover</i> is:	How much we pay*
listed under 'Heart and vessels' in the 'Trauma Cover conditions' table on page 53	a condition listed under 'Heart and vessels' in the 'Trauma Cover conditions' table on page 53	10% of your <i>Trauma Cover</i> , maximum \$50,000^
listed under 'Cancer and tumours' in the tables on pages 53 and 54	a condition listed under 'Cancer and tumours' in the tables on page 53, except for cancer	10% of your <i>Trauma Cover</i> , maximum \$50,000
	a cancer which is not a second primary cancer	10% of your <i>Trauma Cover</i> , maximum \$50,000
	a cancer which is a second primary cancer	the <i>Trauma Cover benefit</i> provided for in the tables on pages 53 and 54

^{*} A \$10,000 minimum benefit payment applies if the benefit isn't \$0 or calculated to be \$0.

Once we pay a benefit subject to the \$25,000 or \$50,000 maximum referred to in this table, we won't pay another benefit that is also subject to either of those maximums.

Financial Planning benefit

Up to \$5,000 to help cover the costs of financial advice.

When we pay it

We pay this benefit if we pay a *Trauma Cover benefit* which isn't a payment of a Partial Trauma Cover benefit.

The benefit can only be claimed once for each *life insured*. If we pay a claim, the benefit ends for the person making the claim and all other potential claimants.

To receive this benefit you must provide proof of the cost of the financial planning advice for which you're claiming reimbursement.

What we pay

We reimburse the recipient or recipients of the *Trauma Cover benefit* for the cost of approved financial planning advice, obtained from an accredited financial adviser within 12 months after we paid the benefit.

Who we pay

We pay this benefit to claimants in the proportion they are entitled to the *Trauma Cover benefit*. We pay up to \$5,000 for each *life insured*.

Accommodation benefit

Helps cover the accommodation costs of an immediate family member who needs to stay nearby if due to a trauma you are confined to bed a long way from home.

When we pay it

We pay this benefit if:

 a Trauma Cover benefit has been paid or is payable, and

- on medical advice from a medical practitioner the life insured must stay more than 100 kilometres from their home or travel to a place more than 100 kilometres from their home, and
- the life insured is confined to bed due to the condition for which the Trauma Cover benefit has been paid or is payable, and
- an immediate family member is accommodated near the life insured (other than in their home) or has to stay away from their home.

What we pay

We pay up to \$350 a day to help cover the costs of accommodating the *immediate family member*.

We pay this benefit for up to 30 days in each 12 month period commencing on:

- the date we first paid the benefit and
- each anniversary of that date.

The benefit ends on the earliest of:

- the life insured's death
- the cover expiry date, if any
- when the policy terminates.

Automatic indexation

Automatically increases Trauma Cover each year to help keep pace with inflation.

On each policy anniversary date we'll increase any Trauma Cover.

The rate of increase is the greater of:

- 3%
- any percentage increase in the Australian Consumer Price Index (CPI) (all groups – eight capital cities combined).

fthe claim under the reinstated Trauma Cover is for coronary artery angioplasty, the maximum benefit we pay is \$25,000.

To work out the change in the CPI we'll compare the index figure published three months before your *policy anniversary date* with the index figure published in the corresponding period one year earlier. If the CPI isn't published, then we'll use another appropriate index.

Effect on your premium

When we increase the cover through indexation, we'll also increase the premium. The premium increase is based on:

- the increased cover
- the life insured's age next birthday (unless the Level premium rate option applies and the policy anniversary date before the life insured's 65th birthday has not occurred)
- our then current premium rates for this class of policy and
- any special additional premium we've previously told you applies.

Any exclusion, additional premium or other special condition we've previously told you about will also apply to the increased cover.

When indexation doesn't apply

Automatic indexation won't apply while we're waiving premiums under the Plan Protection option.

If the Trauma Cover is flexi-linked Trauma Cover and automatic indexation doesn't apply to the primary Life Care under the primary policy, automatic indexation doesn't apply to the flexi-linked Trauma Cover. Automatic indexation increases in flexi-linked Trauma Cover only apply to the extent they don't result in the cover exceeding the primary Life Care applying to the life insured under the primary policy.

If you don't want indexation

You can choose not to accept this increase by telling us within one month of the *policy anniversary date*. You can phone or write to us.

Plan Protection option

You don't pay trauma premiums while you are totally and temporarily disabled.

To see how the Plan Protection option applies to this cover, please refer to page 36.

Guaranteed Insurability option (personal events)

Lets you increase Trauma Cover without providing more health information if you experience certain personal events.

See 'Guaranteed Insurability option (personal events)' on page 36.

Note: The Guaranteed Insurability option (personal events) is only available if *Life Care* applies to the *life insured*.

Guaranteed Insurability option (business events) and Business Safe Cover option

See 'Guaranteed Insurability option (business events) and Business Safe Cover option' on page 38.

Note: The Guaranteed Insurability option (business events) is only available if *Life Care* applies to the *life insured*.

Child Cover option

A lump sum if your child dies or is diagnosed with a specified trauma.

You can only take out *Child Cover* if you first take out *Trauma Cover*.

When we pay it

We pay you the *Child Cover benefit* if the *insured child* dies or is diagnosed with a Child Trauma Cover condition while *Child Cover* applies to them (subject to the qualifying period described on page 62).

The Child Trauma Cover conditions the *insured child* is covered for are shown in the table on the next page. These conditions have specific meanings which are set out in the 'Medical definitions' on page 146.

For certain Child Trauma Cover conditions (collectively called the Partial Child Trauma Cover conditions in this PDS), we only pay a part of the *Child Cover benefit* (a Partial Child Cover benefit) as shown in the following table.

Automatic indexation applies to this cover. Please refer to page 59.



Body system	Condition	How much we pay*
Cancer and tumours	benign brain tumour	100%
	cancer	100%
Heart and vessels	cardiac arrest	100%
	cardiomyopathy	100%
	coronary artery angioplasty	10%
	coronary artery angioplasty – triple vessel	100%
	coronary artery bypass surgery	100%
	heart attack	100%
	open heart surgery	100%
	surgery of the aorta	100%
Brain and nerves	bacterial meningitis	100%
	coma	100%
	diplegia	100%
	encephalitis	100%
	hemiplegia	100%
	major head trauma	100%
	muscular dystrophy	100%
	paraplegia	100%
	quadriplegia	100%
	stroke	100%
	subacute sclerosing panencephalitis	100%
	tetraplegia	100%
Kidneys	chronic kidney failure	100%
Digestive system	chronic liver disease	100%
Respiratory	chronic lung disease	100%
Ear, nose and throat	loss of hearing	100%
	loss of speech	100%
Eye	blindness	100%
Musculoskeletal	loss of use of limbs or sight	100%
	loss of use of one limb	10%
	severe rheumatoid arthritis	100%
Blood	aplastic anaemia	100%
	medically acquired HIV	100%
Other	critical care	10%
	major organ or bone marrow transplant	100%
	severe burns	100%
	serious injury	10%

^{*} The percentages are expressed as a percentage of the amount of *Child Cover* applying to the *insured child*. A \$10,000 minimum benefit payment applies if the benefit isn't \$0 or calculated to be \$0.

What exclusions apply

We won't pay a *Child Cover benefit*, including a Partial Child Cover benefit, if:

- the Child Trauma Cover condition is caused directly or indirectly by any intentional self-inflicted injury or any attempt at suicide
- the qualifying period applies
- the insured child's death or Child Trauma Cover condition is caused by a malicious act of the insured child's parent or guardian or by a malicious act of someone who lives with or supervises the insured child and who is acting in collusion with the insured child's parent or guardian, or
- the insured child's death is caused by suicide (whether they're sane or insane) and the suicide occurs within one year from:
 - the date the Child Cover first applied to the insured child
 - the date on which the policy was last reinstated or
 - the date of an increase to the Child Cover (the exclusion will then apply only to the amount of the increase).

Partial Child Cover benefit

Reduction of Child Cover

If we pay a Partial Child Cover benefit we reduce the *Child Cover* by the amount we pay (including any Child Cover Loyalty Bonus benefit). The *Child Cover* ends if it reduces to less than \$10,000.

When it ends

Child Cover ends for an insured child on the earliest of:

- the child cover expiry date
- the death of the insured child
- the cover reduces to less than \$10,000
- the cover expiry date, if any
- when this policy ends
- we pay a benefit for a Child Trauma Cover condition other than a Partial Child Trauma Cover condition.

Restrictions

If we pay the *Child Cover benefit* for death we won't pay it for any of the Child Trauma Cover conditions.

We won't pay the Partial Child Cover benefit more than once for:

- coronary artery angioplasty
- critical care
- loss of use of one limb
- serious injury.

Qualifying period

What conditions does it apply to?

A 90 day qualifying period applies to the following Child Trauma Cover conditions:

- cancer
- coronary artery angioplasty
- coronary artery angioplasty triple vessel
- coronary artery bypass surgery
- heart attack
- stroke.

When does it apply?

The qualifying period applies if the procedure, or the symptoms or diagnosis of the condition occurred, or the circumstances leading to the procedure or the condition became apparent, either before or within the first 90 days from:

- the date insured from
- the date of any increase to the Child Cover other than by automatic indexation (in which case the qualifying period applies only to the amount of the increase)
- the date the Child Cover was first added or reinstated to this policy or
- the date the *Child Cover* first applied to the *insured child*.

What happens if it applies?

If the qualifying period applies to the condition or procedure, we won't pay the *Child Cover benefit* for that procedure or condition or for any other procedure or condition which is directly or indirectly caused by, or related to, that procedure or condition.

If replacing other child cover

If we've agreed to replace existing child cover you have which is itself subject to a qualifying period of at least 90 days, the qualifying period under this Child Cover option for the same Child Trauma Cover conditions is the lesser of:

- 90 days
- any unexpired qualifying period under the child cover being replaced (including a qualifying period applied to the cover after it first started, for example, reinstatement or increases).

If the qualifying period under the child cover being replaced has expired, we waive the qualifying period under this Child Cover option for the same conditions and procedures.

If the *Child Cover* under this policy exceeds the child cover being replaced, we apply the full 90 day qualifying period to the difference in cover.



Other insurances

We may reduce the amount of the *Child Cover benefit* payable (to nothing if necessary) if a benefit is payable for the *insured child* under any other policies of insurance similar to the *Child Cover*.

We'll calculate the reduction on the basis that the amount of the *Child Cover benefit* payable, when added to any other benefit payable for the *insured child*, doesn't exceed \$250,000 or a greater amount at our discretion. In calculating the reduction, we won't take into account any cover you told us about before the *Child Cover* first started.

If, having made the reduction, the amount of *Child Cover benefit* paid is less than the amount for which you've been paying premiums, we'll refund the additional premium you've paid over the previous 12 months. We'll base this refund on the premium which would have applied to the *Child Cover benefit* actually paid out.

Child Cover Loyalty Bonus benefit

Once cover applies for five years, automatically increases payment of the Child Cover benefit by 5%.

When we pay it

If the *insured child* dies or is diagnosed with a Child Trauma Cover condition after the fifth anniversary of the *date insured from* and we pay a *Child Cover benefit* (including a Partial Child Cover benefit) we'll increase the benefit by 5%.

If the policy is reinstated or replaced

If this policy is reinstated or replaced by another policy (and we agree it's a replacement policy), we treat the reinstated or replacement policy (or this policy, if it's the replacement policy) as a continuation of the original policy to work out whether the fifth anniversary has occurred.

When working out if and when the fifth anniversary has occurred, we'll include the period that the policy was not in force and also the period that the previous policy was in force.

We do this on the basis that the *Child Cover* and Child Cover Loyalty Bonus benefit only restart from the date of reinstatement or replacement.

We won't pay a benefit for anything that happened or first became apparent while the policy was not in force.

Please note we treat a policy issued under the Child Continuation option as a replacement policy.

Child Continuation option

Replace Child Cover without providing more health information.

Within 30 days before the child cover expiry date, either:

 the insured child can ask us in writing to provide death and trauma cover under a new individual policy on his or her life; or you, as the owner of the policy under which the Child Cover is issued, can ask us to replace the Child Cover with an equivalent amount of Life Care and Trauma Cover under this policy on the insured child's life.

If we receive a request from both the *insured child* and the owner of this policy, only the first request received by us is effective. The second request is invalid. If both requests are received at the same time, the *insured child's* request applies to the exclusion of the other request.

If we receive such a request, we will issue the policy or the replacement cover under this policy, as applicable, without requesting medical evidence if:

- the cover for the insured child under this policy ends on the child cover expiry date and no earlier
- this policy is still in force on the child cover expiry date
- the premium for the insured's child's cover under this policy isn't overdue as at the child cover expiry date
- we receive the first premium for the new policy or the replacement cover, as applicable, before the child cover expiry date
- we're not paying or intending to pay a benefit for the insured child under this policy and no circumstances exist which, if the subject of a claim under this policy, would result in us paying a benefit for the insured child
- our minimum policy issue requirements are met for the new policy
- our underwriting requirements are met.

We issue the new death and trauma cover:

- under this policy as Life Care and Trauma Cover or
- under a new individual policy owned by the insured child
- providing death and trauma cover, as applicable
- in an amount no greater than the amount of Child Cover which applied to the insured child under this policy on the day before the child cover expiry date
- effective from the day after the child cover expiry date
- on the terms and at the premium rates current for the individual policy or the *Life Care/Trauma Cover* under this policy, as applicable, when it's issued
- without the benefit of any of the optional features which can be selected under the individual policy or this policy, as applicable, (including Trauma Plus Cover) unless we agree otherwise
- with the same premium loadings, exclusions and special conditions that applied to the *Child Cover* for the *insured* child under this policy when the cover ended
- on the condition that there was no misrepresentation, or failure to comply with the duty of disclosure, under the Insurance Contracts Act 1984 (Cth) or any comparable legislation when the *Child Cover* for the *insured child* was applied for.



This part contains



Income protection _____6

Options and features

Benefit offsets, limitations and exclusions



Business Overheads Cover



What the words mean

Some of the words we use are defined terms that have a particular meaning. These words are italicised and are explained in the definitions section that starts on page 126.

We strongly recommend that you refer to the definitions as you read the policy terms, so you understand what we mean by terms such as *totally disabled*, *partially disabled* and so on.

What we mean by 'you'

One word that gets used a lot in the policy terms is 'you'. 'You' means the person or persons who apply for the policy and become the policy owner/s when we issue the policy. The policy owner may also be the person whose life is insured under the policy, i.e. the *life insured*, but this won't always be the case.

If the policy is a *super policy*, the trustee of the super fund is always the policy owner and the fund member is always the *life insured*. So for Total Care Plan Super, 'you' means the trustee of the FirstChoice Trust and, for the SMSF Plan, 'you' means the trustee of the SMSF.

The person who is the policy owner is shown in the policy schedule.

What type of cover do I have?

The income protection you are covered for depends on the type of cover you take out. You can take out:

- Income Care which covers you outside super for the essential benefits.
- Income Care Plus which covers you outside super for the essential benefits plus extras at an additional cost.
- Income Care Platinum which covers you outside super for all the Income Care Plus benefits plus, at an additional cost, the three-tier Total Disability definition and a more flexible waiting period.
- Income Care Super which covers you inside the FirstChoice Trust.
- Income Protection which covers you inside your SMSF.

The schedule to your policy shows the type of cover you have.

Inside/outside super

As income protection cover inside and outside super differs, we explain the differences.

Split IP

If this policy is a split IP policy and it refers to a term, expression or feature under the other split IP policy, then that term, expression or feature has the meaning it has under the other policy.





Put simply, income protection generally pays up to 75% of your income when you're unable to perform all or part of your occupation due to injury or sickness.

It also offers a host of features to help cover other costs that might come up in this situation.

If you don't qualify for full income protection because of your health, you may instead be eligible for our Essential Cover which is income protection for accidents only (not sickness). It's also generally a cheaper income protection option.

Income protection summary

The table below tells you what benefits, features and options apply to your income protection cover, depending on whether you have taken out Income Care, Income Care Plus, Income Care Platinum, Income Care Super or Income Protection under the SMSF Plan. This table doesn't apply to Business Overheads Cover, which is explained from page 93.

Please make sure you also read 'Benefit offsets, limitations and exclusions' from page 88. This is important information which applies to all types of income protection cover.

Benefits

		Outside super			Inside super		For full
Benefit	A brief explanation	Income Care	Income Care Plus	Income Care Platinum	Income Care Super	SMSF Plan	details see page
Total Disability benefit	A monthly benefit to help replace lost income if you can't work at all due to disability	V	~	V	V	V	72
Three-tier Total Disability definition	Pays a Total Disability benefit, not only if you can't work at all due to disability, but also if you're working up to 10 hours a week or earning up to 20% of your pre-disability income	-	-	V	-	-	143
Partial Disability benefit	A partial monthly benefit to help replace lost income if you're disabled but can still work	V	~	V	V	V	72
Recurrent Disability benefit	Allows you to continue your original claim without satisfying the waiting period again if your disability reoccurs within 12 months	V	V	V	V	V	73
Boosted Total Disability benefit	Boosts the monthly benefit by one third if you are totally disabled by a serious medical condition	V	~	V	V	V	73
Medical Professionals benefit	A lump sum benefit if you are a medical professional whose work is affected by a HIV or hepatitis infection	V	~	V	-	-	74
Reward Cover benefit	Up to \$100,000 of Accidental Death Cover at no extra cost after you've held your income protection cover for three years	,	V	V	V	V	75

	A brief explanation		Outside sup	er	Inside super		For full
Benefit		Income Care	Income Care Plus	Income Care Platinum	Income Care Super	SMSF Plan	details see page
Rehabilitation benefit	A benefit if you are totally or partially disabled and participate in an approved occupational rehabilitation program	V	V	V	-	-	75
Unemployment Cover benefit for CBA Group loans	A monthly benefit for up to three months to help cover CBA minimum monthly loan repayments if you've been involuntarily unemployed for more than 60 consecutive days	V	V	V	-	_	76
Income Care Super Death benefit	A \$10,000 lump sum if you die while covered under Income Care Super	-	-	_	V	_	77
Specific Injuries benefit	A monthly benefit, if the injury you suffer was caused by a specified medical event. We pay even if you can return to work	-	~	V	-	-	78
Crisis benefit	A lump sum if you are diagnosed with one of 19 specified medical conditions, whether or not you can return to work	-	V	V	-	_	79
Accommodation benefit	Helps cover the cost of accommodating an immediate family member nearby if you become totally disabled and need to stay a long way from home to receive treatment	-	V	V	-	-	79
Family Support benefit	Subsidises an immediate family member's lost income for up to three months if they have to take time off work to care for you while totally disabled	-	V	V	-	-	80
Home Care benefit	Helps cover the cost of a professional housekeeper for up to six months if you are totally disabled and confined to, or near, a bed after the waiting period	-	v	V	-	-	80
Rehabilitation Expenses benefit	Helps cover the expenses of participating in an approved occupational rehabilitation program or trying to return to work (e.g. making structural changes to the office) when you are totally disabled	-	V	V	-	-	81
Bed Confinement benefit	Helps cover the additional costs incurred if you are totally disabled and confined to bed for at least three days continuously during the waiting period	-	~	V	-	-	81
Death benefit	Helps meet expenses by paying a lump sum if you die	-	~	~	-	-	81
Transportation benefit	Helps cover the cost of emergency transport to an Australian hospital if required by your total disability	-	V	~	-	-	81

		Outside super			Inside super		For full
Benefit	A brief explanation	Income Care	Income Care Plus	Income Care Platinum	Income Care Super	SMSF Plan	details see page
Overseas Assist benefit	Helps cover the cost of an economy air fare to return to Australia if you are totally disabled for at least a month while overseas	-	V	~	-	-	82
Domestic Help benefit	Helps cover the cost of hiring a housekeeper or child-minder when your spouse can't perform domestic duties due to injury	-	V	V	_	-	82

Essential Cover

		C	Outside super			Inside super		
Cover	r A brief explanation	Income Care	Income Care Plus	Income Care Platinum	Income Care Super	SMSF Plan	For full details see page	
Essential	Income protection cover for accidents only	V	-	-	V	~	77	

Features

Income protection also provides a range of other built in features that make your cover more flexible. For more information refer to page 84 under 'Features'.

	A brief explanation	Outside :	super	Inside	For full	
Feature		Income Care, Income Care Plus	Income Care Platinum	Income Care Super	SMSF Plan	details see page
Waiving premiums while paying benefits	We waive income protection premiums while paying monthly benefits	V	V	V	~	84
Premium waivers for personal circumstances	Don't pay income protection premiums for up to six months if you're unemployed, on parental leave or experiencing financial hardship	V	V	V	V	84
Waiver of waiting period for specific conditions	For claims for certain medical conditions you don't have to meet the waiting period	V	~	V	V	85
Automatic indexation	Automatically increases cover each year to help keep pace with inflation	V	V	V	~	85
Guaranteed insurability	Increase your cover in line with income without providing further health evidence	V	V	V	~	86
Reduced waiting period	Reduce your waiting period without providing further health evidence if your income protection with an employer or super fund ends	V	V	V	V	86
Extended cover	Extends your income protection by five years	✓	~	~	~	87
Continuation option	Continue Total Care Plan Super income protection outside super without providing further health evidence	-	-	V	-	87

Options

Income protection also provides a range of options that make your cover more flexible. The optional extras only apply to your policy if they appear in your policy schedule.

Options at an additional cost

		Outsid	e super	Inside		
Option	A brief explanation	Income Care, Income Care Plus	Income Care Platinum	Income Care Super	SMSF Plan	For full details see page
Permanent Disablement Cover	A lump sum instead of the normal monthly benefits we would pay	V	~	-	-	82
Increasing Claim	Increases claim payments in line with indexation each year after the first year	V	~	~	V	83
Accident	A benefit if total disability occurs during the waiting period due to an accident	V	~	~	V	83
Super Continuance	Covers your super contributions	V	V	-	-	83

About income protection

This section provides more information about income protection.

How we pay income protection benefits

We pay all benefits in Australian dollars directly to you, except for any part of a benefit consisting of the super continuance monthly benefit, which we pay on your behalf to your super plan. We pay benefits monthly in arrears (i.e. in the month after the month in which you became entitled to the benefit).

For income protection inside super, all benefits are paid to the trustee of the super fund (either the trustee of the FirstChoice Trust or SMSF).

Regular reporting

If you're being paid a claim, we'll ask you to give us regular evidence of the *life insured's* state of health, at your own expense. From time to time we'll also ask you to provide medical reports, proof of earnings and receipts of any business expenses you claim.

Your obligations

Our obligation to pay any of the benefits depends upon you meeting your obligations under the policy.



Waiting period

A waiting period applies to all of our income protection products and also to Business Overheads Cover.

This is the period for which the *life insured* has to be *totally disabled* or *partially disabled* from the same *sickness* or injury to qualify for a Total or Partial Disability benefit or a Business Overheads Cover benefit.

Income Care, Income Care Plus, Income Care Super, SMSF Plan and Business Overheads Cover

The waiting period starts on the date the life insured first consults a medical practitioner about the condition causing the total disability or, for Income Care Plus policies where the life insured's occupation group is S, K, J or P, partial disability.

If, however:

- the life insured first ceases work or, in the case of partial disability, works in a reduced capacity due to the relevant condition no more than seven days before they first consulted a medical practitioner about the condition and
- you provide us with reasonable medical evidence about when the total or partial disability started we treat the waiting period as having started on the date the life insured first ceased work or worked in a reduced capacity, as applicable.

The following rules apply to the waiting period:

- For all income protection and Business Overheads Cover policies (except Income Care Plus or Business Overheads Cover where the life insured's occupation group is S, K, J or P) the life insured must be totally disabled for at least 14 out of the first 19 consecutive days of the waiting period to qualify for a Total Disability benefit, a Partial Disability benefit or a Business Overheads Cover benefit.
- For Income Care Plus and Business Overheads Cover policies where the life insured's occupation group is S, K, J or P, the life insured must be partially disabled or totally disabled for at least 14 out of the first 19 consecutive days of the waiting period to qualify for a Partial Disability benefit, a Total Disability benefit or a Business Overheads Cover benefit, if applicable.
- After the waiting period begins, the life insured can return to work at full capacity but if they do so we extend the waiting period by the number of days worked. If the life insured returns to work at full capacity for more than five consecutive days (where the waiting period is one month or less) or for more than 10 consecutive days (where the waiting period is more than one month), the waiting period starts again.
- If the sickness or injury from which the life insured suffers is directly or indirectly related to pregnancy, childbirth or miscarriage (including post-natal depression), the waiting period won't begin any earlier than the last day of a three month period during which the life insured has been continuously totally disabled or partially disabled from the relevant sickness or injury. If the life insured is not so disabled for the three month period, the waiting period won't begin and no benefit is payable.

Cover expiry date

We won't pay any benefit for any period after the cover expiry date.

Income Care Platinum

The waiting period starts on the date the life insured first consults a medical practitioner about the condition causing the total disability or, where the life insured's occupation group is S, K, J or P, partial disability.

If, however:

- the life insured first ceases work or, in the case of partial disability, works in a reduced capacity due to the relevant condition no more than seven days before they first consulted a medical practitioner about the condition and
- you provide us with reasonable medical evidence about when the total or partial disability started we treat the waiting period as having started on the date the life insured first ceased work or worked in a reduced capacity, as applicable.

The following rules apply to the waiting period:

- Where the life insured's occupation group is G, C, L, M, A or X, the life insured must be totally disabled for at least 14 out of the first 19 consecutive days of the waiting period to qualify for a Total Disability benefit or a Partial Disability benefit.
- Where the life insured's occupation group is S, K, J or P, the life insured must be partially disabled or totally disabled for at least 14 out of the first 19 consecutive days of the waiting period to qualify for a Partial Disability benefit or a Total Disability benefit.
- After a waiting period of more than three months begins, the life insured can return to work at full capacity but if they do so we extend the waiting period by the number of days worked. If the life insured returns to work at full capacity for more than five consecutive days (where the waiting period is one month or less) or for more than 10 consecutive days (where the waiting period is more than one month), the waiting period starts again.
- After a waiting period of three months or less begins, the waiting period won't ever be extended and only starts again if in a month you're not at least partially disabled.
- ◆ If the sickness or injury from which the life insured suffers is directly or indirectly related to pregnancy, childbirth or miscarriage (including post-natal depression), the waiting period won't begin any earlier than the last day of a three month period during which the life insured has been continuously totally disabled or partially disabled from the relevant sickness or injury. If the life insured is not so disabled for the three month period, the waiting period won't begin and no benefit is payable.

Total Disability benefit

A monthly benefit to help replace lost income if you can't work at all due to disability.

Under our Income Care Platinum three-tier total disability definition, a Total Disability benefit is paid, not only if you can't work at all due to disability, but also if you're working up to 10 hours a week or earning up to 20% of your pre-disability income.

What we pay

If the *life insured* is *totally disabled*, we pay the Total Disability benefit.

For a *super policy*, the Total Disability benefit is the *monthly benefit*.

For an *ordinary policy*, the Total Disability benefit is the total of the *monthly benefit* and any *super continuance monthly benefit*.

Split IP

If *split IP* applies, the Total Disability benefit we pay under the *split IP ordinary policy* is reduced by the amount of any Total Disability benefit or Partial Disability benefit payable under the *split IP super policy*. If the benefit is reduced to nil, it is not payable under the *split IP ordinary policy*.

When we start paying

The Total Disability benefit starts to accrue from the first day after the *waiting period* has ended. For the benefit to start to accrue, the *life insured* must be *totally disabled* by the same *sickness* or *injury* beyond the *waiting period*.

We then start paying the benefit monthly in arrears (i.e. in the month after the month in which you became entitled to the benefit).

When we stop paying

We pay the Total Disability benefit until the first of the following occurs:

- the benefit period ends
- the life insured is no longer totally disabled
- the policy ends
- the cover expiry date
- the life insured dies
- we pay a Permanent Disablement benefit for the life insured under the Permanent Disablement Cover option (see page 82)
- the life insured unreasonably refuses to undergo medical treatment for their total disability as recommended by their medical practitioner, including participation in an approved occupational rehabilitation program.

Partial Disability benefit

A partial monthly benefit to help replace lost income if you can only work in a reduced capacity due to disability.

What we pay

If the *life insured* is *partially disabled*, we pay the Partial Disability benefit.

We calculate the benefit using this formula:

$$\frac{(A - B)}{A}$$
 x C

where:

- A is the life insured's pre-disability income
- B is the life insured's monthly income for the month for which you're claiming partial disability
- C is your monthly benefit plus any super continuance monthly benefit.
- For Income Care Platinum, if we do not consider the life insured to be working to their capability for reasons other than sickness or injury, 'B' also includes any monthly income the life insured could reasonably be expected to earn if they were working to the extent of their capability. In determining this, we will consider all available medical evidence and any other relevant matters.

Example

Natasha earns \$4,000 a month before tax and has an Income Care policy with a *monthly benefit* of \$3,000 and no *super continuance monthly benefit*. When she becomes *partially disabled* as a result of a car accident, she can only work 20 hours a week and earns \$2,500 a month before tax.

We calculate Natasha's Partial Disability benefit like this:

- A is \$4,000
- B is \$2,500
- C is \$3,000.

As Natasha is still earning \$2,500 per month, the formula shows that we need to pay her \$1,125 of her monthly benefit.

If *split IP* applies, the Partial Disability benefit we pay under a *split IP ordinary policy* is reduced by the amount of any Total Disability benefit or Partial Disability benefit payable under the *split IP super policy*. If the benefit is reduced to nil, it is not payable under the *split IP ordinary policy*.



When we start paying

The Partial Disability benefit starts to accrue from the first day after the *waiting period* has ended. For the benefit to start to accrue, the *life insured* must be *partially disabled* by the same *sickness* or *injury* beyond the *waiting period*.

We then start paying the benefit monthly in arrears (i.e. in the month after the month in which you became entitled to the benefit).

When we stop paying

We pay the Partial Disability benefit until the first of the following occurs:

- the benefit period ends
- the life insured is no longer partially disabled
- the policy ends
- the cover expiry date
- the life insured dies
- if the life insured's occupation group is A, H, X or Y, the date two years after the date we started paying the Partial Disability benefit
- we pay a Permanent Disablement benefit for the life insured under the Permanent Disablement Cover option (see page 82)
- the life insured unreasonably refuses to undergo medical treatment for their partial disability as recommended by their medical practitioner, including participation in an approved occupational rehabilitation program.

Unemployment and leave without pay

If the *life insured* becomes *unemployed* or goes on leave without pay while we're paying a Partial Disability benefit, the maximum benefit we pay is:

- for a super policy, 75% of your monthly benefit
- for an ordinary policy, 75% of the total of your monthly benefit and any super continuance monthly benefit.

If, in this situation, *split IP* applies, the maximum amount we pay in total for the Partial Disability benefit under both policies is 75% of the total of the *monthly benefit* and any *super* continuance monthly benefit under the *split IP* ordinary policy.

If income is reduced to less than 20%

For an *ordinary policy* other than an Income Care Platinum policy, we pay a Total Disability benefit, instead of a Partial Disability benefit, for up to six months if:

- the life insured has been totally disabled for at least the waiting period and then returns to work on a partial basis and
- because of the life insured's partial disability, their monthly income is 20% or less of their pre-disability income or they are working for ten hours or less per week.

We'll only continue to pay the Total Disability benefit while we're satisfied the *life insured* remains *partially disabled* in the terms described on page 72.

Becoming totally disabled

If the *life insured* becomes *totally disabled* by the same, or a related, *sickness* or *injury* for which we're paying a Partial Disability benefit, the Partial Disability benefit ends and the Total Disability benefit starts to accrue instead.

Recurrent Disability benefit

Allows you to continue your original claim without satisfying the waiting period again if your disability reoccurs within 12 months.

What it does

If you make separate claims for the same or a related disability, in certain circumstances we'll treat the second claim as a continuation of the original claim and waive the waiting period on the second claim.

We do this if all of the following applies:

- the life insured has returned to work on a full time basis:
 - after receiving a Total Disability benefit, Partial Disability benefit or Specific Injuries benefit or
 - after six months after receiving a Crisis benefit or
 - if the Specific Injuries benefit is paid as a lump sum, after the period over which the benefit would have been paid had it been paid as a monthly benefit and not a lump sum
- the life insured suffers a recurrence of the same or a related condition, and
- the recurrence results in disability within 12 months from the date the life insured was last on claim but before the cover expiry date.

The date last on claim

For certain benefits, we consider the date the *life insured* was last on claim to be:

- for the Crisis benefit, the date six months after the benefit was payable
- for a lump sum Specific Injuries benefit, the last day of the period over which we would have paid the benefit if you had taken it as a monthly benefit.

Two and five year benefit periods

If your benefit period is two or five years, the disability must result within six months from the date the life insured was last on claim but before the cover expiry date.

Boosted Total Disability benefit

Boosts the monthly benefit by one third if you are totally disabled by a serious medical condition.

When it applies

This benefit applies if we agree to pay a total disability claim and we're satisfied the *life insured's total disability* is such that they are in a serious medical condition.

What it does

To calculate the Total Disability benefit payable, we use the following formula to work out the *monthly benefit*:

A \times (1+1/3)

in which A is the amount of the *monthly benefit* determined under the definition on page 136.

Note: This more generous calculation of the *monthly* benefit only applies when we're calculating the Total Disability benefit and not when we're calculating a *Permanent Disablement*, a super continuance monthly benefit or any other benefit under this policy.

If split IP applies, the Boosted Total Disability benefit we pay under the split IP ordinary policy is reduced by the amount of any Total Disability benefit (whether boosted or not) or Partial Disability benefit payable under the split IP super policy. If the benefit is reduced to nil, it is not payable under the split IP ordinary policy.

Medical Professionals benefit

A lump sum benefit if you are a medical professional whose work is affected by a HIV or hepatitis infection.

When it applies

This benefit applies to you if the policy is an *ordinary policy* and, when your cover starts, the *life insured* is practising in a medical profession.

By 'practising in a medical profession' we mean the *life* insured's occupation group is K or the *life* insured is one of the following:

- dermatologist
- gastroenterologist
- gynaecologist
- haematologist
- nephrologist
- neurologist
- oncologist
- ophthalmologist
- paediatrician
- pathologist (degree qualified)
- radiologist (medical degree qualified) or
- rheumatologist.

where the *life insured* is registered to practise their medical profession, with registration regulated by an Act of Parliament of an Australian state or territory.

The cover applies while the *life insured* is practising a medical profession in terms of these requirements and, in practising their medical profession, they have been:

- performing or assisting in exposure-prone medical procedures monthly on average or more frequently
- making reasonable efforts to comply with relevant and readily available current state and Commonwealth departmental guidelines dealing with infection of health care workers.

What we pay

We pay the lesser of:

- \$100,000, and
- six times the total of your monthly benefit and any super continuance monthly benefit

but never less than \$10,000.

When we pay it

We pay this benefit if:

- the life insured contracts a persistent infection of the Human Immunodeficiency Virus (HIV), Hepatitis B or Hepatitis C and
- as a result of the infection, the life insured ceases to perform or assist in exposure-prone medical procedures in compliance with both their demonstrable professional obligations to the public and the demonstrable policies of the registered authority, board, association or body which authorises or licences the life insured to practice in their medical profession.

We pay this benefit whether or not the *life insured* acquired the infection as a result of practising their medical profession.

We pay this benefit in addition to any other benefit, but only once for each *life insured*.

What exclusions apply

We won't pay this benefit if, before the *life insured* suffers from the relevant infection, the Australian Government or relevant government body has approved a medical treatment which if applied to the *life insured*:

- would be likely to make it improbable that the infection could be transmitted to patients for whom the life insured performs or assists in medical procedures and
- would allow the registered authority, board, association or body which authorises or licenses the life insured to practise their medical profession, to permit the life insured to perform or assist in exposure-prone medical procedures.



Reward Cover benefit

Up to \$100,000 of Accidental Death Cover at no extra cost after you've held your income protection for three years.

We give you \$50,000 Accidental Death Cover on the third anniversary of the date the *life insured* was first covered under this policy.

We then increase the Accidental Death Cover by \$10,000 on each anniversary after the third anniversary until the cover reaches \$100,000 in total.

Policy anniversary	Amount of Accidental Death Cover
3rd	\$50,000
4th	\$60,000
5th	\$70,000
6th	\$80,000
7th	\$90,000
8th	\$100,000

The Accidental Death Cover starts on the third anniversary and ends on the date the income protection or Business Overheads Cover for the *life insured* ends under this policy.

Note: The Reward Cover benefit does not apply under a *split IP ordinary policy.*

What we pay

We pay the amount of Accidental Death Cover that applies on the date of the *life insured's* death.

We increase the benefit we pay by 100% if, when the *life insured* dies, the *life insured*:

- is also a policy owner under this policy and
- has a Total Care Plan policy with us, either alone or jointly.

When we pay it

We pay this benefit if:

- the life insured dies as a result of an accident within 90 days of the accident occurring and
- the death occurs before your Accidental Death Cover ends.

What exclusions apply

We won't pay this benefit if death is caused directly or indirectly by:

- suicide or any attempt at suicide
- self-inflicted injury or infection
- the taking of alcohol
- the taking of drugs other than as prescribed by a medical practitioner

- participating in criminal activity, or
- an act of war (whether declared or not).

We won't pay this benefit if the *life insured* dies while he or she is serving a jail sentence.

If the policy is reinstated or replaced

If this policy is reinstated or replaced by another policy (and we agree it's a replacement policy), we treat the reinstated or replacement policy (or this policy, if it's the replacement policy) as a continuation of the original policy on the following basis:

- if you already have Accidental Death Cover, it only restarts from the date of reinstatement or replacement and we won't pay a benefit if, while the policy was not in force, the life insured dies or the accident resulting in the life insured's death occurs
- when working out whether an anniversary has occurred and the amount of your Accidental Death Cover, we include the period the policy wasn't in force and also the period that the previous policy was in force.

Rehabilitation benefit

A benefit if you are totally or partially disabled and participate in an approved occupational rehabilitation program.

You can claim this benefit if the policy is an *ordinary policy* and:

- we pay you a Total Disability benefit or a Partial Disability benefit for a period of disability before the cover expiry date and
- during that period, the life insured is actively participating and co-operating in an approved occupational rehabilitation program which we've approved in advance and agree is designed to assist the life insured return to the paid work they were performing in their own occupation before their disability (or, where medically necessary, a new occupation).

If *split IP* applies, you can still claim this benefit under the *split IP ordinary policy* even if we're paying all the Total Disability benefits or Partial Disability benefits under the *split IP super policy*.

What we pay

We pay the cost of the approved occupational rehabilitation program directly to the accredited occupational rehabilitation provider.

The maximum amount payable for the benefit over the life of the policy is the lesser of:

- 12 times the total of the monthly benefit and any super continuance monthly benefit
- \$30,000.

The benefit is paid in addition to any other benefit under this policy.

When we pay it

The cost of the approved occupational rehabilitation program is payable for each month the *life insured* participates in the program but is only paid once the requirements on page 75 are met. Where benefits are payable for part of a month, the benefit is divided by 30 to arrive at a daily benefit.

When it ends

The benefit ends on the first of the following:

- we've paid the maximum amount of the benefit
- when the provider of the approved occupational rehabilitation program indicates the rehabilitation goal is unlikely to be achieved in the expected timeframe
- the benefit period ends
- the life insured is no longer disabled
- this policy ends
- the cover expiry date
- the life insured dies
- the life insured unreasonably refuses to undergo medical treatment for their disability recommended by their medical practitioner, including participation in an approved occupational rehabilitation program
- we pay a Permanent Disablement benefit for the life insured under the Permanent Disablement Cover option (see page 82).

Unemployment Cover benefit for CBA Group loans

A monthly benefit for up to three months to help cover CBA minimum monthly loan repayments if you've been involuntarily unemployed for more than 60 consecutive days.

When we pay it

We pay an *Unemployment benefit* if the policy is an *ordinary policy* and:

- the life insured has a loan and
- the life insured has been employed for at least 180 consecutive days and
- immediately after that period of employment, the life insured becomes unemployed for more than 60 consecutive days.

What we pay

We pay 1/30th of the *Unemployment benefit* for each additional day the *life insured* is *unemployed* after the 60 consecutive days and the *life insured's loan* remains in place.

We pay the benefit monthly in arrears directly into the *loan* account.

Multiple periods of unemployment

Once we've paid an *Unemployment benefit* the *life insured* must, after that period of *unemployment*, be *employed* for at least 180 consecutive days to qualify for the benefit again.

If the *life insured* becomes *unemployed* within 90 days of the end of a previous period of *unemployment*, we treat it as one continuous period of *unemployment*. We won't treat more than two separate periods of *unemployment* as one continuous period of *unemployment*.

What exclusions apply

We won't pay the *Unemployment benefit*:

- for any period of unemployment for which the life insured doesn't have a loan
- for any period when the life insured is not continuously unemployed
- if the unemployment occurs while the life insured is working outside Australia or
- if the life insured becomes unemployed, directly or indirectly, because:
 - a period of casual, seasonal or temporary work ends
 - a fixed-term contract or specified period of work ends
 - of deliberate or serious misconduct or
 - the *life insured* resigns, accepts voluntary redundancy, retires early or abandons their *employment*.

If both totally disabled and unemployed

If the *life insured* is both *totally disabled* and *unemployed* at the same time, we only pay the highest of the Total Disability benefit and the *Unemployment benefit*, not both.

If split IP applies, we only pay the highest of:

- the Unemployment benefit and
- the total amount of the Total Disability benefits payable under the split IP policies.

If the total amount of the Total Disability benefits is higher, we don't pay the *Unemployment benefit*.

More than one loan

If the *life insured* has more than one *loan*, we pay the *Unemployment benefit* for each *loan*. However, for all *loans* we pay no more in total than the *monthly benefit* shown in your policy schedule, as increased or decreased under this policy.

60 day qualifying period

We won't pay the *Unemployment benefit* if the *life insured* becomes *unemployed* or was aware that they were about to become *unemployed*:

- before
- on, or
- within 60 days after

the date insured from or the reinstatement of this policy.



Replacing existing unemployment cover

If we've agreed to replace existing unemployment cover you have with us which is itself subject to a similar qualifying period of at least 60 days, the qualifying period under the *Unemployment benefit* is the lesser of:

- 60 days
- any unexpired qualifying period under the unemployment cover being replaced (including a qualifying period applied to the cover after it first started, for example, reinstatement or increases).

If the qualifying period under the unemployment cover being replaced has expired, we waive the qualifying period under the *Unemployment benefit*, except for reinstatements or increases.

If the unemployment cover under this policy exceeds the unemployment cover being replaced, we apply the full 60 day qualifying period to the difference in cover.

When we stop paying

We pay the *Unemployment benefit* until the first of the following occurs:

- when the life insured no longer has a loan
- when the life insured returns to any gainful occupation
- we have paid the benefit for three months for any one continuous period of unemployment
- when the life insured ceases to be a permanent Australian resident
- if the life insured becomes unemployed during the term of a fixed term contract, the expiry date of that contract
- when a Total and Permanent Disablement benefit (including the Permanent Disablement benefit under this policy), Terminal Illness benefit, Trauma benefit or other similar benefit becomes payable for the life insured under this or any other insurance policy
- when the policy ends
- the cover expiry date
- the life insured dies.

Income Care Super Death benefit

We pay \$10,000 if the *life insured* dies while he or she is covered under Income Care Super (offered under Total Care Plan Super).

If *split IP* applies, we'll pay this benefit even if a death benefit is payable under the *split IP* ordinary policy.

Essential Cover (accidents only)

Income protection cover for accidents only.

What we pay

We pay the benefits we pay under an income protection policy.

When we pay it

We only pay a benefit if it becomes payable as a result of an *accident*.

The following are excluded:

- self-inflicted injury
- a dental injury caused by chewing, biting or malocclusion
- an injury which is caused directly or indirectly by attempt at suicide, self-inflicted infection, participation in criminal activity, an act of war (whether declared or not), the taking of alcohol or the taking of drugs other than prescribed by a medical practitioner or
- an injury in connection with a condition which first occurred, or first became apparent, before the cover under this policy or an increase in cover came into effect (for this purpose, a condition includes, but is not limited to, a disease, infection, hernia or cerebral vascular accident).

The policy terms are replaced

Under Essential Cover, this policy will apply as if:

- the definition of 'injury' set out in the 'Definitions' (see page 127) is replaced with the definition of 'accident' (see page 127)
- all references to the defined term sickness in the policy are deleted
- the words 'because of sickness or injury' in each of the definitions of 'partial disability/partially disabled' and 'total disability/totally disabled' are replaced by the words 'because of an injury that first occurred in the last 60 days'
- all references to the defined terms cardiomyopathy, primary pulmonary hypertension, motor neurone disease, multiple sclerosis with impairment, muscular dystrophy, dementia and Alzheimer's disease, Parkinson's disease with impairment, chronic lung disease and severe rheumatoid arthritis in the policy are deleted
- the words 'and the requirement for the injury to have first occurred in the last 60 days' appear immediately after the words 'waiting period' where they appear:
 - in 'Recurrent Disability benefit' (see page 73) and
 - in 'Recurring disability' (see page 87)
- the words 'as a result of an injury' appear immediately after the word 'contracts' where that word appears in 'When we pay it' under the 'Medical Professionals benefit' (see page 74).

If *split IP* applies, Essential Cover must apply under both *split IP policies*.

Note: If you cancel Essential Cover, your income protection policy ends.

Specific Injuries benefit

A monthly benefit if the injury you suffer was caused by a specified medical event. We pay even if you can return to work.

When it applies

This benefit is only available if your waiting period is three months or less.

When we pay it

We pay the Specific Injuries benefit if, as a result of an *injury*, the *life insured* suffers one of the following events before the *cover expiry date*.

Event	We pay for up to
paraplegia	60 months*
quadriplegia	60 months*

^{*} unless your *benefit period* is two years, in which case the maximum payment period is 24 months.

Loss of sight or limbs

Total and permanent loss of use of	We pay for up to
both hands or both feet or sight in both eyes	24 months
one hand and one foot	24 months
one hand and sight in one eye	24 months
one foot and sight in one eye	24 months
one arm or one leg	18 months
one hand or one foot or sight in one eye	12 months
thumb and index finger from the same hand	6 months

Fractures

Fracture requiring a plaster cast or other immobilising device of the following bones	We pay for up to
thigh	3 months
pelvis (except coccyx)	3 months
skull (except bones of the face or nose)	2 months
arm, between elbow and shoulder	2 months
shoulder blade	2 months
leg (above the foot)	2 months
kneecap	2 months
elbow	2 months
collarbone	1.5 months
forearm, between wrist and elbow (shaft)	1.5 months

We pay the Specific Injuries benefit monthly in advance from the date the event occurs. There is no *waiting period*. We'll pay the benefit even if the *life insured* is working.

When we stop paying

We stop paying the Specific Injuries benefit when the first of the following occurs:

- the payment period ends
- the policy ends
- the cover expiry date
- the life insured dies
- we pay a Permanent Disablement benefit for the life insured under the Permanent Disablement Cover option (see page 82).

What we pay

We pay the *monthly benefit* and any *super continuance monthly benefit*. The part of the benefit which is the *super continuance monthly benefit* is paid to your nominated super plan. Refer to page 83 for more information.

If one *injury* causes more than one of the relevant events, we pay only for the event with the longest payment period.

If the *life insured* is *disabled* at the end of the payment period, then we pay a Total or Partial Disability benefit, subject to the conditions of this policy.

Lump sum option

If we agree to pay a Specific Injuries benefit for an event for which the payment period is 24 months or less, you can choose to receive that benefit as a lump sum instead of as monthly payments.



How we pay the lump sum

We pay a lump sum equal to:

AXB

where:

- A is the number of months in the payment period for the event
- B is the total of the monthly benefit and any super continuance monthly benefit.

Receiving a lump sum in instalments

If the event's payment period is 18 months, you can choose to receive:

- one third of the lump sum after 6 months and the remaining two thirds after 18 months or
- two thirds of the lump sum after 12 months and the remaining one third after 18 months.

If the event's payment period is 24 months, you can choose to receive half the lump sum after 12 months and the other half after 24 months.

If you choose to take the lump sum in instalments but the *life insured* dies before we have paid all the instalments, you won't be paid the remaining instalments.

Crisis benefit

A lump sum if you are diagnosed with one of 19 specified medical conditions, whether or not you can return to work.

When it applies

This benefit is only available if your *waiting period* is three months or less.

When we pay it

We pay the benefit if the *life insured* is diagnosed with one of the following medical conditions before the *cover expiry date* (even if the *life insured* continues to work):

- cancer
- cardiac arrest
- cardiomyopathy
- chronic kidney failure
- coronary artery bypass surgery
- diplegia
- heart attack
- hemiplegia
- loss of independent existence
- major head trauma
- major organ or bone marrow transplant
- motor neurone disease

- multiple sclerosis with impairment
- open heart surgery
- primary pulmonary hypertension
- repair and replacement of a heart valve
- severe burns
- stroke
- surgery of the aorta.

These conditions are defined in the 'Medical definitions' starting on page 146.

What we pay

We pay a lump sum equal to six times the total of the monthly benefit and any super continuance monthly benefit. The payment period is six months.

The portion which is the *super continuance monthly benefit* is paid to your nominated super plan. Refer to page 83 for more information. We only pay a benefit once in any consecutive 12-month period. If the *life insured* is *disabled* or *permanently disabled* six months after you were entitled to the Crisis benefit, we pay a Total or Partial Disability benefit or *Permanent Disablement benefit*, subject to the conditions of this policy.

Accommodation benefit

Helps cover the cost of accommodating an immediate family member nearby if you become totally disabled and need to be a long way from home to receive treatment.

When we pay it

We pay this benefit if:

- the life insured is totally disabled before the cover expiry date and
- on a medical practitioner's advice, the life insured must stay more than 100 kilometres from their home or the life insured travels to a place more than 100 kilometres from their home and
- the life insured is confined to bed and
- an immediate family member is accommodated near the life insured and has to stay away from their home.

What we pay

We pay \$350 a day for up to 30 days in each 12 month period commencing on:

- the date we first paid the benefit and
- each anniversary of that date.

Family Support benefit

Subsidises an immediate family member's lost income for up to three months if they have to take time off work to care for you while you are totally disabled.

When we pay it

We pay this benefit if:

- the life insured is totally disabled after the end of the waiting period
- we're paying a Total Disability benefit for the life insured under this policy
- due to the life insured's total disability, the life insured totally depends on an immediate family member for their everyday home care needs to enable them to live at home and
- the immediate family member's monthly income has fallen due to taking care of the life insured.

If split IP applies, you can still claim this benefit under the split IP ordinary policy where we're only paying the Total Disability benefit under the split IP super policy.

What we pay

We pay each month in arrears, for up to three months, the lesser of:

- 75% of the total of the monthly benefit and any super continuance monthly benefit
- the amount by which the immediate family member's monthly income has fallen.

To work out by how much an *immediate family member's* monthly income has fallen, we compare the monthly income they are earning while caring for the *life insured* with the average monthly income they were earning for the 12 months before they started caring for the *life insured*.

By 'monthly income', we mean the *immediate family member*'s pre-tax monthly income minus any expenses they incurred in earning that income.

The benefit starts to accrue from the first day you qualify for the benefit after the *waiting period* has ended.

When we stop paying

We stop paying the benefit when the first of the following occurs:

- the life insured is no longer totally disabled
- we've paid the benefit for three months
- the policy ends
- the cover expiry date
- the end of the benefit period
- the life insured dies
- we pay a Permanent Disablement benefit for the life insured under the Permanent Disablement Cover option (see page 82).

Home Care benefit

Helps cover the cost of a professional housekeeper for up to six months if you are totally disabled and confined to, or near, a bed after the waiting period.

When we pay it

We pay the benefit if, we're paying a Total Disability benefit for the *life insured's total disability* and because of that disability the *life insured* is:

- confined to, or near a bed, other than in a hospital or similar institution that provides nursing care and
- totally dependent on a paid professional housekeeper (not an immediate family member) for their essential everyday home care needs.

If *split IP* applies, you can still claim this benefit under the *split IP* ordinary policy where we're only paying the Total Disability benefit under the *split IP* super policy.

What we pay

We pay each month in arrears, for up to six months, the lesser of:

- \$150 a day
- the total of the monthly benefit and any super continuance monthly benefit.

The benefit starts to accrue from the first day you qualify for the benefit after the *waiting period* has ended.

When we stop paying

We stop paying the benefit when the first of the following occurs:

- the life insured is no longer totally disabled
- we've paid the benefit for six months
- the policy ends
- the cover expiry date
- the end of the benefit period
- the life insured dies
- we pay a Permanent Disablement benefit for the life insured under the Permanent Disablement Cover option.



Rehabilitation Expenses benefit

Helps cover the expenses of participating in an approved occupational rehabilitation program or trying to return to work (e.g. making structural changes to the office) when you are totally disabled.

When we pay it

We pay this benefit if we're paying the Total Disability benefit for the *life insured's total disability* and the *life insured* is paying rehabilitation expenses as a direct result of:

- participating in an approved occupational rehabilitation program or
- engaging in or trying to engage in an occupation.

If *split IP* applies, you can still claim this benefit under the *split IP ordinary policy* where we're only paying the Total Disability benefit under the *split IP super policy*.

Some examples of rehabilitation expenses covered by this benefit are the cost of travelling to attend an *approved* occupational rehabilitation program or the cost of structural changes to your office.

What we pay

We reimburse, monthly in arrears, the actual expenses the *life insured* paid minus any amounts already reimbursed by others.

We pay up to nine times the total of the *monthly benefit* and any *super continuance monthly benefit*.

The benefit starts to accrue when the expenses are incurred.

What we won't pay

We won't reimburse:

- money spent without our prior approval or
- the cost of the approved occupational rehabilitation program itself.

When we stop paying

We stop paying the benefit when the first of the following occurs:

- we've made payments equal to nine times the total of the monthly benefit and any super continuance monthly benefit
- the life insured is no longer totally disabled
- the policy ends
- the cover expiry date
- the end of the benefit period
- the life insured dies
- we pay a Permanent Disablement benefit for the life insured under the Permanent Disablement Cover option.

Bed Confinement benefit

Helps cover the additional costs incurred if you are totally disabled and confined to bed for at least three days continuously during the waiting period.

When we pay it

We pay this benefit if:

- due to sickness or injury which confines the life insured to bed they can't perform at least one incomeproducing duty of their occupation and
- the life insured is confined to bed continuously for at least three days during the waiting period and
- a medical practitioner certifies that the life insured needs the continuous care of a registered nurse.

What we pay

We pay, monthly in arrears, 1/30th of the total of the monthly benefit and any super continuance monthly benefit for each day (including the first three days), during the waiting period, the life insured continues to meet the requirements for this benefit.

We pay this benefit for up to 90 days, but not for a day after the end of the *waiting period*.

Death benefit

Helps meet expenses by paying a lump sum if you die.

If the *life insured* dies before the *cover expiry date*, we pay a benefit equal to the lesser of:

- four times the total of the monthly benefit and any super continuance monthly benefit
- \$75,000.

We pay this benefit to the surviving policy owner/s or, if there are none, to your estate.

If split IP applies, we'll pay this benefit even if a death benefit is payable under the split IP super policy.

Transportation benefit

Helps cover the cost of emergency transport to an Australian hospital if required by your total disability.

When we pay it

We pay this benefit if the life insured:

- is totally disabled before the cover expiry date and
- has to be transported to a hospital within Australia in an emergency because of the condition which caused their total disability.

What we pay

The benefit is \$500.

Options and features.

Overseas Assist benefit

Helps cover the cost of an economy air fare to return to Australia if you are totally disabled for at least a month while overseas.

When we pay it

We pay this benefit if, before the cover expiry date, the life insured is totally disabled for at least a month while they are outside Australia and decide to return to Australia because of continuing total disability.

What we pay

We reimburse the cost of the *life insured's* economy airfare to return to Australia by the most direct route, including connecting flights, minus any amounts reimbursed by others.

We'll pay up to three times the total of the *monthly benefit* and any super continuance monthly benefit.

We only pay the benefit once during the life of a claim, even if the claim relates to different causes of *total disability*.

Domestic Help benefit

Helps cover the cost of hiring a housekeeper or child-minder when your spouse can't perform domestic duties due to injury.

When we pay it

We pay this benefit if:

- the life insured's spouse is accidentally disabled when they are 45 years or younger and engaged in full time domestic duties and
- the life insured is paying child-minding or housekeeping expenses because their spouse can't perform their normal domestic duties.

What we pay

We reimburse, monthly in arrears, the child-minding or housekeeping expenses the *life insured* pays in a month if their *spouse* can't perform their normal *domestic duties* due to their *accidental disability*.

We'll pay up to \$750 a month and pay the benefit for a maximum of three months in total for the term of the policy.

The benefit starts to accrue from the first day you qualify for the benefit.

When we stop paying

We stop paying the benefit when the first of the following occurs:

- the life insured's spouse is no longer accidentally disabled
- we've paid the benefit for three months
- the life insured's spouse reaches age 46
- this policy ends
- the life insured's spouse dies.

Options

We describe the available options below. To check which options are available for which types of policy please refer to page 70.

Permanent Disablement Cover option - only for cover outside super

A lump sum instead of the normal monthly benefits we would pay.

Choosing this option

If you want this option, you have to select it from the start of the policy. Once selected, you can't cancel it.

This option is only available if your *benefit period* is to the *policy anniversary date* before age 65 or age 70.

What it does

Under this option, you can ask us to pay the *Permanent Disablement benefit* if the *life insured*:

- becomes permanently disabled before the cover expiry date and
- in our opinion is likely to survive for at least 12 months.

If you do this, we pay the *Permanent Disablement benefit* instead of any benefits we would have paid under this policy for the *sickness* or *injury* which made the *life insured permanently disabled* or for any other *sickness* or *injury* the *life insured* suffers.

If we pay the *Permanent Disablement benefit*, we no longer have any obligation to pay any benefits for the *life insured*, whether for:

- the sickness or injury that made the life insured permanently disabled
- any other sickness or injury or
- the life insured's unemployment under the Unemployment Cover benefit for CBA Group Loans.

We still pay the Medical Professionals benefit if the *life* insured becomes permanently disabled by an infection for which we pay the benefit (see page 74).

Note: This option isn't available for Business Overheads Cover, a *super policy* or a *split IP policy*.



Increasing Claim option

Increases claim payments in line with indexation each year after the first year.

The way this option applies differs depending on whether the policy is a *super policy* or not:

Super policy

Ordinary policy

What it does

If we have paid a Total or Partial Disability benefit for a life insured Partial Disability benefit for a for more than 12 consecutive months, we increase the monthly benefit for the purpose increase the monthly benefit of calculating the claim payments by the lesser of:

- the indexation factor or
- 5%

on each anniversary of the date benefits first started to accrue.

What it does

If we have paid a Total or life insured for more than 12 consecutive months, we and any super continuance monthly benefit for the purpose of calculating the claim payments by the indexation factor on each anniversary of the date benefits first started to accrue.

If split IP applies, the benefits may have been paid by us under either policy or a combination of both.

If split IP applies, this option must apply to both policies. We apply increases under the option before split IP has been applied to determine the respective benefits payable under each policy.

To illustrate, after applying split IP in the example on page 21, we pay Peter's SMSF a Total Disability benefit of \$4,000 a month under the SMSF Plan and pay Peter a separate Total Disability benefit of \$1,000 (i.e. \$5,000 minus \$4,000) a month under the Income Care policy.

If we continue to pay the benefits for 12 consecutive months and the relevant indexation factor is 7%, we:

- increase the monthly benefit of \$4,000 a month under the SMSF Plan by 5% (the maximum indexation increase for a super policy) to \$4,200 and
- increase the *monthly benefit* of \$5,000 a month under the Income Care policy by 7% to \$5,350.

The total amount of Total Disability benefit then paid across both the SMSF Plan and the Income Care Policy is \$5,350. \$4,200 is paid under the SMSF Plan and \$1,150 is paid to Peter under the Income Care policy.

The \$1,150 paid to Peter under the Income Care policy is arrived at by reducing the new indexed monthly benefit of \$5,350 by the \$4,200 payable under the SMSF Plan.

This option doesn't apply if we're paying a Total Disability benefit under Extended cover (see page 87).

We won't, under this option, increase the monthly benefit and any super continuance monthly benefit for a claim if:

- your benefit period is to the policy anniversary date before age 70 and
- the benefits we pay for the claim first started to accrue after the policy anniversary date before the life insured's 65th birthday.

We stop charging for this option on the *policy anniversary* before the life insured's 65th birthday.

Accident option

A benefit if total disability occurs during the waiting period due to an accident.

What it does

If the life insured is totally disabled due to injury for three consecutive days during the waiting period, the Accident option pays 1/30th of your monthly benefit (excluding any super continuance monthly benefit) for each day the life insured is totally disabled during the waiting period.

To be paid a benefit under this option you must:

- have a 14 day or one month waiting period (including) under Extended cover)
- not be entitled to a Crisis benefit, Bed Confinement benefit or Specific Injuries benefit (whether as a monthly benefit or a lump sum) for the life insured.

If split IP applies, this option must apply to both policies. The benefit we pay under a split IP ordinary policy is reduced by the amount of the benefit payable under the split IP super policy.

How long we pay

We pay this benefit until the end of the waiting period or until the life insured is no longer totally disabled, whichever comes first.

Super Continuance option - only for cover outside super

Covers your super contributions.

What it does

Under the option, we'll cover 100% of certain superannuation contributions made for the life insured's benefit. We call this cover the super continuance monthly benefit.

If the life insured is self-employed, we'll cover contributions made for their benefit from annual income generated by their personal exertion, up to 15% of the income.

If the life insured is an employee, we'll cover employer contributions made for them, up to 15% of their salary. Employer contributions include superannuation guarantee and salary sacrifice contributions.

If we pay the *super continuance monthly benefit*, we pay it on your behalf to your nominated super plan instead of directly to you.

The plan you nominate must be:

- a regulated super fund
- a retirement savings account or
- another super plan we approve.

When we won't pay it

We won't pay the super continuance monthly benefit if:

- you haven't nominated a super plan which meets the requirements set out above or
- super or taxation laws prevent us from making the payment.

Split IP

We won't, because of *split IP*, reduce the *super* continuance monthly benefit under the *ordinary policy*.

Features

The features described in this section automatically apply under income protection.

Waiving premiums while paying benefits

We waive your income protection premiums while paying monthly benefits.

Which premiums we waive

This waiver applies to premiums for an income protection policy.

Becoming disabled

You don't have to pay income protection premiums which are to be paid on a *premium due date* occurring:

- while we're paying Total or Partial Disability benefits or monthly Specific Injuries benefits; or
- if we paid the Specific Injuries benefit as a lump sum, during the payment period for which we would have paid the benefit had we paid it monthly; or
- during the six month period after we pay the Crisis benefit.

(each referred to as a 'payment period').

Also, if a waiting period of three months or less applies and we agree to pay Total or Partial Disability benefit, we refund any income protection premiums which you paid on a premium due date occurring during the waiting period.

Note: For information on premium waivers applying to *Life Care* when the *life insured* is *totally and temporarily disabled*, please refer to the Plan Protection option on page 36.

For split IP policies, this premium waiver applies to both split IP policies, even if benefits are not being paid under one of the policies. For example, if the life insured is unemployed at the time of disability and, as a result,

we are only paying benefits under the *split IP ordinary* policy, the premium waiver also applies under the *split IP super policy*.

When this happens we apply the premium waiver to income protection premiums under a *split IP policy* so that the premiums are:

- waived even if the premium due date under the policy occurs during a payment period applying under the other split IP policy
- refunded if the premium due date under the policy occurs during the waiting period, even if the benefits are paid under the other split IP policy.

Premium waivers for personal circumstances

You don't pay income protection premiums for up to six months if you're unemployed, on parental leave or experiencing financial hardship.

Which premiums we waive

This waiver applies to premiums for an income protection policy.

Flexibility to choose when to waive premiums

You can ask us to waive payment of your premiums at different times over the life of your policy as long as:

- you don't ask us more than once in any 12 month period and
- we haven't, over the life of your policy and under this premium waiver, already waived your premiums for six months in total.

Once we have waived your premiums for six months (whether for one or more claims) no more waivers apply under this premium waiver.

When we waive premiums

We'll waive the payment of premiums on your request if all of the following applies:

- your policy has been in force for six continuous months
- while the life insured is under 70 they are:
 - involuntarily unemployed or
 - on parental leave or
 - suffering financial hardship.

The waiver for *involuntary unemployment* isn't available for a *life insured* who is *self-employed*.

The premiums we waive are those we decide are for the period the *life insured* is *involuntarily unemployed* or on parental leave or suffering *financial hardship*. We decide this based on a pro-rata of the premium paid or payable, depending on your premium payment frequency.



We won't waive premiums for any one event (whether it be involuntary unemployment or parental leave or financial hardship) for more than three months in total.

When will premiums restart

The payment of premium restarts when the first of the following occurs:

- we have waived your premiums for three months for one of the relevant events
- we have, under this premium waiver, waived your premiums for six months in total
- the life insured is no longer involuntarily unemployed or on parental leave or suffering financial hardship.

Requirements

What you'll need to provide us and when depends on the event for which you're requesting the premium waiver:

What you
need to provide

When you need to provide it...

For involuntary unemployment

Statements from the life insured's former employer and, if applicable, the employment agency with which they're registered.

Within 30 days of the date the life insured first became involuntarily unemployed.

For parental leave

Statements from the life insured's employer and, if applicable, medical practitioner.

If the life insured is selfemployed, you must also provide us with any additional information we require about the self-employment.

30 days before the parental leave begins.

For financial hardship

If the financial hardship is due to the life insured's spouse's involuntary unemployment:

Statements from the life insured's spouse's former employer and, if applicable, the employment agency

Within 30 days of the date the life insured's financial hardship began.

with which they're registered.

If the financial hardship is due

to the death of the life

insured's spouse:

Within 30 days of the date the life insured's financial

the death certificate of the life insured's spouse.

hardship began.

Waiver of the waiting period for specific conditions

For claims for certain medical conditions you don't have to meet the waiting period.

We will, on request, waive the waiting period for a claim for a Total or Partial Disability benefit (but not a Business Overheads Cover benefit) if the waiting period is three months or less and the sickness or injury which causes the life insured's disability is loss of use of limbs or sight, loss of independent existence or a serious medical condition. We will only waive the waiting period once under the policy. For the waiver to apply to a claim for a Partial Disability benefit under a super policy, the life insured's disability must have caused the life insured to cease gainful employment.

If split IP applies and we waive the waiting period for a claim under one of the policies then we also waive the waiting period under the other policy.

Automatic indexation

Automatically increases cover each year to help keep pace with inflation.

On each policy anniversary date we increase the monthly benefit and any super continuance monthly benefit by the greater of 3% or the indexation factor.

An increase won't become effective while you're entitled to benefits or during the waiting period. Increases only become effective once your entitlement ends.

Your premium will increase to take into account the increase in the monthly benefit and any super continuance monthly benefit.

You can choose not to accept this increase by telling us in writing within one month of the *policy anniversary date*.

If split IP applies and we aren't applying the increase for one of the policies, we won't apply the increase for the other policy. Increases can't apply to one policy without also applying to the other.

Note:

- Despite increases in cover under indexation, any benefit we pay under a super policy won't be greater than the life insured's pre-disability income.
- If the benefit period applying to income protection is to the policy anniversary date before age 70, we stop increasing the monthly benefit and any super continuance monthly benefit on the policy anniversary date occurring immediately before the life insured's 65th birthday.

Guaranteed insurability

Increase your cover in line with income without providing further health evidence.

When it applies

This is a standard feature of your policy but it isn't available:

- if the life insured's occupation group is X (specialist risk medium) or Y (specialist risk high) or
- if a medical loading applies to the life insured when you apply to increase your cover or
- from the date of the life insured's 55th birthday or
- if, when you request an increase in cover, we're already paying or intend to pay any benefit for the life insured or circumstances exist under which we would pay a benefit if you made a claim for the life insured or
- if the original policy owner is no longer the beneficial owner of this policy, unless we agree.

What it does

Once in any three year period up to the *life insured's* 55th birthday, you can apply to increase your cover in line with an increase in the *life insured's monthly income* without having to provide any evidence of the state of the *life insured's* health.

We then increase the amount of the *monthly benefit* and any *super continuance monthly benefit* shown in your policy schedule (each as increased by indexation):

- from the next premium due date
- in line with the increase in the life insured's monthly income and
- by a maximum of 10%.

If *split IP* applies and we increase cover under one of the policies, we also apply the increase under the other policy. Increases can't apply to one policy without also applying to the other. The amount of the *monthly benefit* must always be the same under the *split IP policies*.

Requesting the increase

You must apply within 30 days before or after the *policy* anniversary date which occurs immediately after the date on which the *life insured's monthly income* is to be increased. You must provide any financial information we request about the *life insured's monthly income* (including a statement of the *life insured's* income over the previous two years).

Effect on your premium

We increase your premium to reflect the increased cover, taking into account the *life insured*'s age and the current premium rates. If you've chosen the level premium rate option, we'll still take into account the *life insured*'s age when the increase occurs.

Reduced waiting period

Reduce your waiting period without providing further health evidence if income protection you had with your employer or superannuation fund ends.

What it does

If the *life insured* is covered under a *group income protection* policy and that cover ends, you can ask us to reduce the waiting period from two years to one year, six months or three months, without having to provide medical evidence.

Group income protection policy requirements

The *life insured's* cover under the *group income* protection policy must have been for a benefit payment period of two years both when you applied for this income protection policy with us and when the policy started (and you must have told us this in writing when you applied for this policy).

Also:

- the life insured's cover under the group income protection policy must end while they are covered under this income protection policy with us
- benefits must not have been paid for the life insured under the group income protection policy when you applied for this income protection policy with us and
- when you ask us to reduce the waiting period, the group income protection policy must not have ended and neither you nor the life insured must have taken up, or been eligible to take up, a continuation option under the group policy.

Requirements for this policy

For this policy, you must have a *waiting period* of two years and a *benefit period* up to the *cover expiry date* (i.e. to the policy anniversary before the *life insured*'s 60th, 65th or 70th birthday) when the policy started. Also, when you ask us to reduce the *waiting period*, we must not be paying or intending to pay any benefits for the *life insured* under this policy.

When to apply

To reduce your waiting period, you must write to us within 30 days after the end of the *life insured's* cover under the group income protection policy. If we agree to your request, we reduce your waiting period from the next premium due date.



Extended cover

Extends the term of your income protection by 5 years.

When it applies

We give you cover for *total disability* from the *cover expiry* date until the extended cover expiry date if you meet all of these conditions:

- the life insured must be in occupation group C, G, P, J, K or S
- the cover expiry date shown for the life insured on your policy schedule must be the policy anniversary date before the life insured's 65th birthday
- we must not be paying or intending to pay you a benefit for the month before the cover expiry date
- the life insured must be covered under this policy on the day before the cover expiry date.

This feature applies under *split IP* but it won't apply to one policy if it can't apply to the other.

Waiting period and benefit period

The waiting period for extended cover is the greater of:

- one month
- the waiting period in your policy schedule.

The benefit period for extended cover is one year, even if the benefit period in your policy schedule is greater than one year.

Indemnity policy

During the period of your extended cover you have an *indemnity policy* (even if the *monthly benefit* in your policy schedule shows 'extended indemnity', 'agreed value' or 'quaranteed agreed value').

Benefits we pay

The only benefits we pay under extended cover are the Total Disability benefit and the Reward Cover benefit.

In calculating a Total Disability benefit under extended cover, the *monthly benefit* will be no more than \$30,000.

Premium rate option

The premium rate option for extended cover is the stepped rate, even if the word 'level' appears as the 'premium type' in your policy schedule.

End of Total Disability benefit

We only pay a Total Disability benefit under extended cover until the first of:

- the life insured is no longer totally disabled
- the one year benefit period ends
- the extended cover expiry date
- this policy ends
- the life insured dies.

Recurring disability

If you make separate claims for the same or a related *total* disability under extended cover, in certain circumstances we treat the second claim as a continuation of the original claim and waive the *waiting period* on the second claim.

We do this if all of the following applies:

- the life insured has returned to work on a full time basis after receiving a Total Disability benefit under extended cover and
- the life insured suffers a recurrence of the same or a related condition and
- the recurrence results in total disability within six months from the date the life insured was last on claim but before the extended cover expiry date.

Continuation option – converting income protection inside Total Care Plan Super

Continue Total Care Plan Super income protection outside super without providing further health evidence.

You can convert any income protection under Total Care Plan Super to any other income protection we have available under another policy at the date of conversion. You can do this even if *split IP* applies to the cover under Total Care Plan Super.

You can do this without providing evidence of health, but subject to current occupation and income details (satisfactory to us), as long as:

- the life insured is 60 years old or less or, if the benefit period is to the policy anniversary date before age 70, the life insured is 63 years old or less and
- the income protection cover under the new policy doesn't exceed the benefit which we would've paid under Total Care Plan Super if the life insured became disabled on the date the right is exercised.

For other conditions that apply please refer to 'General conditions for Continuation options' on page 104.

Benefit offsets, limitations and exclusions.

The benefit offsets, limitations and exclusions described in this section apply to income protection (including a *Permanent Disablement benefit*, where applicable).

Benefit offsets and reductions

If you claim a benefit and there is income from other sources, your benefit is offset or reduced as described below.

How we offset the benefit for an ordinary policy

If you or the *life insured* receive one or more *offset* payments in relation to the *life insured* that, in total, exceed 10% of the *life insured*'s pre-disability income, we reduce the Total or Partial Disability benefit we pay as follows:

Total Disability benefit offset

We reduce the Total Disability benefit by the *offset* payments to the extent the sum of:

- the Total Disability benefit under this policy and
- the amount of the offset payments exceeds the greater of:
 - 75% of the life insured's pre-disability income
 - the total of the monthly benefit and any super continuance monthly benefit.

Partial Disability benefit offset

We reduce the Partial Disability benefit by the *offset* payments to the extent the *life insured's pre-disability* income is exceeded by the sum of:

- the Partial Disability benefit under this policy
- the life insured's monthly income and
- the amount of the offset payments.

How we offset the benefit for a super policy

Step 1 Apply offset payments

If you or the *life insured* receive one or more *offset* payments in relation to the *life insured* that, in total, exceed 10% of the *life insured*'s pre-disability income, we reduce the Total or Partial Disability benefit we pay as follows:

Total Disability benefit offset

We reduce the Total Disability benefit by the *offset* payments to the extent the sum of:

- the Total Disability benefit under this policy, and
- the amount of the offset payments
 exceeds the greater of:
 - 75% of the life insured's pre-disability income
 - the monthly benefit

Partial Disability benefit offset

We reduce the Partial Disability benefit by the *offset* payments to the extent the *life insured's pre-disability* income is exceeded by the sum of:

- the Partial Disability benefit under this policy
- the life insured's monthly income, and
- the amount of the offset payments.

Step 2 Benefit reduction under superannuation law

Whether or not step 1 applies to you, we also reduce the Total or Partial Disability benefit we would pay to the extent necessary to make sure the total of the amounts set out below is no greater than the *life insured's predisability income*.

The amounts referred to are:

- the amount of the Total or Partial Disability benefit* after applying any offset payments under step 1, and
- any employer payments

for the month for which you're claiming the benefit.

This reduction under step 2 also applies to the Accident option benefit even though step 1 doesn't.

*When calculating this, we won't take into account the amount of the benefit attributable to any increases under the Increasing Claim option.



Refunding your premiums

If we reduce the benefit we pay, we refund a part of the premium you paid us in the last 12 months, in proportion to the reduction of the benefit. The refund is paid to you, as the policy owner.

Split IP

If split IP applies, we apply the benefit offsets and reductions under the two policies so that the total amount of benefits we pay under the two policies is no less than what we would have paid under the split IP ordinary policy had:

- split IP not applied and
- the benefit offsets and reductions applied in full only to the split IP ordinary policy.

Also, where *split IP* applies, we do not use these 'offset' provisions to offset payments under the *split IP* ordinary policy by payments under the *split IP* super policy and vice-a-versa. Payments under the *split IP* ordinary policy are reduced by payments under the *split IP* super policy, as specifically provided for in the policy conditions applying to *split IP*.

Pre-existing conditions

A pre-existing condition is any condition:

- that first occurred or
- the circumstances leading to which first became apparent

before the cover under this policy started or increased.

We won't pay any benefit in connection with a pre-existing condition, except if:

- you and the life insured were unaware of the condition, or the circumstances leading to it, before the cover started or increased and couldn't reasonably be expected to have been aware or
- you disclosed the condition or circumstances to us before the cover started or increased and we haven't excluded cover for the condition or any condition resulting from the circumstances.

Continuation option

We also pay in connection with a pre-existing condition if the cover for the *life insured* under this policy was issued on the exercise of a continuation option in another policy under which we covered the *life insured*.

On the exercise of the continuation option in the other policy, the *life insured* must have been covered under that policy for:

- the same benefit, and for the same or a greater amount of cover, the life insured is covered for under this policy when the claim arises
- the same or a longer benefit payment period the life insured is covered for under this policy when the claim arises, and
- the condition for which the claim is made under this policy.

Geographical limits

If the *life insured* travels or resides outside Australia prior to or during a claim, we won't pay benefits for more than six months in total, unless the *life insured* is unable to return to Australia for medical reasons which are acceptable to us.

Benefits are contingent on the *life insured* being under the immediate *regular medical care* of a *medical practitioner* when the *life insured* returns to Australia.

Payments won't be backdated for a period the *life insured* isn't in Australia.

If we're paying benefits for a *life insured* and the *life insured* leaves Australia without our prior written consent, we reserve the right to stop payments after six months in total.

Reference to 'Australia' in the above means within the territorial boundaries of Australia.

Reduction of cover for income protection to age 70

If the benefit period applying to income protection cover is to the policy anniversary date before age 70, the monthly benefit and any super continuance monthly benefit is reduced in amount by 20% on the policy anniversary date immediately before the life insured's 65th birthday and then by a further 10% on each following policy anniversary date.

The reductions apply as per the following table:

Policy anniversary date before the life insured turns:	% of cover applying
64	100%
65	80%
66	70%
67	60%
68	50%
69	40%

A reduction in cover won't affect benefits we are paying for a claim which already started before the relevant reduction took place.

A reduction in cover won't occur if, on the relevant *policy* anniversary date, we are paying a claim for the *life insured*. Reductions resume on the *policy anniversary* date after we stop paying your claim. In this situation, your cover won't reduce by as much as it would have had we not been paying a claim on the relevant *policy anniversary* date.

Exclusions

We won't pay a benefit (including a *Permanent Disablement benefit*, where applicable) for any condition which arises, directly or indirectly, as a result of:

- war or act of war (whether declared or not) or
- any intentional self-inflicted injury or any attempt at suicide or
- a permanent or temporary banning, deregistration or disqualification which:
 - arises solely from disciplinary action undertaken against the life insured and
 - prevents them from pursuing, practising or engaging in their occupation or profession.

It's against the law for us to make certain payments because of legislation in connection with health insurance, including the Private Health Insurance Act 2007 (Cth).

We won't make a payment if it would cause us to infringe this legislation.



Elective surgery

You can only claim for *disability* resulting from voluntary medical treatment if the treatment takes place more than six months after your cover started, increased or was last reinstated.

Voluntary medical treatment includes:

- cosmetic or other elective surgery and
- surgery to transplant body organs to the body of another person.

Aviator's benefit limit

If the *life insured's occupation group* in your policy schedule is A (Aviation), we'll only ever pay a maximum of \$2 million for the *life insured* under this policy.

Income Care Plus/Platinum benefits

If you can claim both the Specific Injuries benefit and the Crisis benefit, we pay the benefit with the longest payment period, but not both.

The payment period for the Crisis benefit is taken to be six months. The payment period for a lump sum Specific Injuries benefit is taken to be the period over which we would have made payments if we'd paid the benefit monthly.

While the Specific Injuries benefit or the Crisis benefit is payable, you aren't entitled to a:

- Total Disability benefit
- Partial Disability benefit
- Unemployment Cover benefit for CBA Group loans or
- Bed Confinement benefit.

Also, if *split IP* applies, you aren't entitled to a Total Disability benefit or Partial Disability benefit under a *split IP super policy* while a Specific Injuries benefit or Crisis benefit is payable under the *split IP ordinary policy*.

We won't pay the Home Care benefit while you are receiving the Family Support benefit or the Accommodation benefit.

Benefits end if Life Care ends

If you have income protection and *Life Care* under a Total Care Plan Super policy, any income protection benefits you're receiving end if your *Life Care* ends. If, in this case, the Total Care Plan Super policy is a *split IP super policy*, any income protection benefits we're paying under the *split IP ordinary policy* also end.





Business Overheads Cover

If you run your own business, taking time off because you're sick or injured can be disastrous.

Business Overheads Cover keeps things ticking over by helping to pay your business's regular fixed operating expenses while you're unable to work.

Business Overheads Cover can pay up to 100% of your fixed operating expenses.

In Summary

In this section we summarise the benefits and features of Business Overheads Cover. Business Overheads Cover is not available under a policy inside super.

Included benefits

Benefit	A brief explanation	For full details see page
Business Overheads monthly benefit	Pays up to 100% of a business's regular fixed operating expenses – up to \$40,000 per month – if you're totally disabled	94
Reward Cover benefit	Provides up to \$100,000 of Accidental Death Cover at no extra cost after you've held the policy for three years. If you also have a Total Care Plan policy when you die due to an accident, we'll double the Reward Cover benefit	95

Included features

Feature	A brief explanation	For full details see page
Waiving premiums	You don't have to pay any Business Overheads Cover premiums in certain circumstances	95
Automatic indexation	Each year we automatically increase the cover to help keep pace with inflation	95

Business Overheads Cover

Please make sure you read about 'How we pay income protection benefits' on page 70.

Business expenses we cover

We cover the usual, regular, fixed operating expenses of the *business*, including:

- rent
- principal and interest payments for a business mortgage
- principal and interest repayments for a loan taken for the purposes of the business
- property rates and taxes
- electricity, telephone, gas, heating and water costs
- cleaning and laundry
- the remuneration and associated costs of any non-income generating employee
- if the life insured's occupation group is S, K, J, P, G or C, any remuneration and associated costs of hiring an income generating employee after the life insured became totally disabled (the employee must be hired to perform the work the life insured normally does)
- leasing or hiring costs of equipment or motor vehicles
- insurance premiums
- accountancy and audit fees
- subscriptions to professional associations, including professional membership fees
- security or advertising costs incurred under a contractual arrangement with a third party
- bank fees and charges
- business vehicle registration and insurance
- postage, printing and stationery
- cost of repairs and maintenance incurred under a contractual arrangement with a third party
- any expenses we've specifically agreed to in writing.

Business expenses we don't cover

The business expenses we don't cover include (but aren't limited to):

- any amounts paid to the life insured, an immediate family member or to any joint owner of the business
- remuneration and associated costs of any income generating employee, unless the life insured's occupation group is S, K, J, P, G or C and the costs were the costs of hiring the employee after the life insured became totally disabled (the employee must have been hired to perform the work the life insured normally does)

- any payments for goods, stock in trade, plant or equipment
- any allowance for depreciation in real estate or of plant and equipment
- any portion of a business expense which someone else who has an interest in the business normally pays
- any payment which we work out on a fair and reasonable basis not to be a usual, regular, fixed operating expense.

When we pay a benefit

We pay a benefit if the *life insured* is still *totally disabled* by the same *sickness* or *injury* after the *waiting period* has ended. We pay this benefit in addition to any other benefit we're liable to pay under this policy.

The benefit starts to accrue from the first day the *life* insured is totally disabled after the waiting period has ended. We pay it monthly in arrears.

Please refer to our explanation of the 'waiting period' on page 71.

What benefit we pay

The benefit we'll pay for each month is the lesser of:

- the Business Overheads monthly benefit
- the covered business expenses incurred during that month while the life insured is totally disabled.

If a business expense was paid before the life insured was totally disabled, but we're satisfied that the business expense relates to a complete month during which the life insured was totally disabled, then we treat a proportion of that business expense (as we consider appropriate) as if it had been paid during that month.

Situations in which we reduce the benefit

We reduce the benefit by:

- your or the life insured's portion of the income of the business derived from trading during that period and
- the income generated by any employee(s) hired after the life insured became totally disabled to do the work the life insured normally did and
- any amount received for the same period from any other insurance policy to reimburse you or the *life insured* for business expenses, unless we have agreed in writing not to do this.

We only reduce the benefit because of other insurance to the extent the combined insurance payments would be more than your covered *business expenses*.

Protecting your Business

How long we pay it

We stop paying the benefit on the first of the following:

- the life insured is no longer totally disabled
- we've paid 12 times the Business Overheads monthly benefit for any one continuous period of total disability
- we've paid 12 times the Business Overheads monthly benefit for any one sickness or injury
- this policy ends
- the cover expiry date
- the policy anniversary date before the life insured's 65th birthday
- the life insured's death.

Change of ownership

You must tell us if the underlying ownership of the *business* changes. Underlying ownership means a beneficial interest in the *business* held directly or through any interposed corporation, partnership or trust. If this changes, we may change the *Business Overheads monthly benefit* in a way that reflects those changes.

Reward Cover benefit

Refer to page 75.

Waiving premiums

You don't have to pay any Business Overheads Cover premiums in certain circumstances.

You don't have to pay Business Overheads Cover premiums while we're paying a *Business Overheads* monthly benefit.

If a waiting period of 3 months or less applies and we're paying a *Business Overheads monthly benefit*, we refund any premiums which fell due and were paid during the waiting period.

Also, you don't have to pay Business Overheads Cover premiums if premiums are being waived for the same *life insured* under the "Waiving premiums while a benefit is being paid" or "Waiving premiums for personal circumstances" feature of income protection cover offered under this PDS, whether the Business Overheads Cover is standalone or not.

Automatic indexation

On each *policy anniversary date*, we'll increase the *Business Overheads monthly benefit* by the greater of the 3% or the *indexation factor*.

An increase won't become effective while you're entitled to benefits, including during the *waiting period*. Increases only become effective once your entitlement ends.

Your premium will increase to take into account the increase in the *Business Overheads monthly benefit*.

You can choose not to accept this increase by telling us in writing within one month of the *policy anniversary date*.

Pre-existing conditions

Refer to page 89.

Geographical limits

Refer to page 90.

Exclusions

Refer to page 90.

Elective surgery

Refer to page 91.

Part C. Other policy conditions.

104

This part sets out the policy terms for

Paying premiums

How to make a claim

Flexi-linking, split TPD and split IP

General policy conditions

Paying premiums.

You must pay the premiums on or before the *premium due* date. If we don't receive the entire premium within 30 days of the *premium due date*, we may cancel this policy. We will send you prior notice of the cancellation.

Premium due date

Premiums are payable annually in advance but, depending on your payment method, can be paid in monthly, quarterly or half yearly instalments. Each date on which a premium is due is a *premium due date*.

Premium rate options

There are two premium rate options you can choose from:

- Level premium rate option or
- Stepped premium rate option.

The option that applies to your policy is shown in the policy schedule. That option applies to everyone insured under the policy for the duration of the policy, except where the policy says otherwise.

Level premium rate option

With this option, the premium rate doesn't increase as the *life* insured gets older.

Instead, we calculate the premium according to the *life insured's* age next birthday on the date cover starts. We'll also calculate the increased premium for an indexed increase in cover according to that age.

However, the age we use to calculate the premium will change if:

- we agree to an increase in cover
- we agree to another benefit being added to the policy
- we agree to any other change to the policy that increases the premium or
- an option is used that increases the premium.

In these circumstances, we calculate the increased premium according to the *life insured*'s age next birthday on the date the relevant change occurs or the option is used.

We change your premium rate option to 'stepped' on and from the *policy anniversary date* before the *life insured*'s 65th birthday. This means we'll calculate the premium for a Total Care Plan, Total Care Plan Super or SMSF Plan policy as if the stepped premium rate option had applied from the start of the policy.

Stepped premium rate option

Under this option, your annual premium increases as the *life insured* gets older. We calculate the premium according to the *life insured*'s age next birthday on each *policy anniversary date*.

How much you pay

The premium you pay for the first 12 months is shown in the policy schedule. This is based on our current premium rates, which we won't change for you in the first year of your policy.

We don't guarantee premium rates in later years will be the same as current rates. We, as insurer, can change the rates for all policies in a group regardless of which premium rate option you select, but we won't change the rates for a policy by itself. We will give you at least 30 days' notice before any increase in premium rates.

There are many factors which affect the calculation of your premium, including:

Factor	How it may affect the calculation of your premium		
Age	Generally, the older the <i>life insured</i> , the higher the cost of your insurance.		
Health	The better the state of the <i>life insured's</i> health, the cheaper your insurance.		
Gender	Mortality and illness rates differ between men and women, resulting in differing premium rates.		
Occupation	Each occupation group has different duties associated with it. The greater the risk associated with the general duties of that occupation group, the greater the cost of insurance for that occupation group.		
Smoker status	Smoker premiums are generally higher than non-smoker premiums.		
Sporting or recreational activities	Certain sporting or recreational activities carry more risk than others, therefore the riskier the sporting or recreational activities the <i>life insured</i> undertakes, the higher the cost of your insurance.		
Policy options you select	Generally, the more policy options you select, the higher the cost of your insurance.		
The premium rate option you select	Premiums vary depending on the premium rate option selected. The effect of each option on the premiums you pay is described above.		
Combination of cover	The more cover types you include in your policy, the higher the cost of your cover.		
Type and amount of cover	The cost of your insurance depends on the cost of the type of cover you select. Generally, the greater the amount of cover, the more expensive it is.		
Stamp duty	Where charged, stamp duty increases your premium as the premium reflects the duty we believe is payable, according to stamp duty laws and practices.		
Any loadings or special provisions applied to the policy	Loadings or special provisions increase the cost of your insurance premium.		

Policy fee

We, as insurer, charge a policy fee to cover some of the administration costs of setting up and maintaining the insurance policy.

The annual policy fee you are charged depends on your premium payment frequency, as shown in the table below:

Premium payment frequency	Annual policy fee
Monthly	\$90
Quarterly	\$84
Half-yearly	\$80
Annually	\$75

Minimum premium and policy fee

The minimum amount you must pay in total for premium and policy fee is as follows:

	Minimum amount		
Frequency	Total Care Plan, Total Care Plan Super and SMSF Plan	Income Care, Income Care Plus and Income Care Platinum	
Annual	\$250	\$300	
Half-yearly	\$130	\$160	
Quarterly	\$70	\$85	
Monthly	\$25	\$30	

There is no minimum amount for a Total Care Plan policy which is a *flexi-linked policy* or to which *split TPD* applies. Also, there is no minimum amount for the *split IP ordinary policy*.

Premium payment options and frequency charge

You can pay premiums monthly, quarterly, half-yearly or annually. If you decide to pay by direct debit, your financial institution may charge you for setting up and making direct debit payments. Your financial institution can provide more information.

If you choose to pay your premiums more frequently than annually, you will pay a frequency charge.

Here is a summary of the various payment options and the applicable frequency charge.

Method of premium payment	Premium payment frequency				
	Monthly Quarterly Half-yearly Annual				
Direct debit	~	~	~	~	
Credit card	~	~	V	~	
Employer contributions paid via super stream	~	~	V	~	
FirstChoice Super payment method. See page 115	~	~	V	~	
External Super payment method. See page 115	_	_	-	V	
Frequency charge	8% of annual premium excluding policy fee		4% of annual premium excluding policy fee	Nil	

Changing the frequency charge and policy fee

We, as insurer, can increase the policy fee and frequency charge at any time but you'll be given at least 30 days' notice before any such increase.

Policy fee waiver

When you apply for your policy, we'll assess whether you qualify for a policy fee waiver.

If you do, the waiver applies as follows:

- If, on accepting your application for the policy, there is cover for the same life insured under:
 - a Total Care Plan policy or a Total Care Plan Super/ SMSF Plan policy that is not a split IP super policy (the waived policy) and
 - an Income Care, Income Care Plus, Income Care Platinum or Business Overheads Cover policy (the other policy),

we won't charge the policy fee on the waived policy or policies for as long as the other policy remains in force on the same *life insured*.

If, however, the other policy starts after the waived policy or policies, we only stop charging the policy fee from the next *premium due date* under the waived policy or polices.

- A policy fee isn't payable under a split IP ordinary policy.
- A policy fee isn't payable under a policy while it's a flexi-linked policy.
- A policy fee isn't payable on a Total Care Plan policy to which split TPD applies.

Commission

Our current practice is to pay commissions and other benefits to financial advisers. We factor these amounts into the cost of the insurance and aren't additional amounts you have to pay.

No surrender value

Your policy doesn't have a surrender or cash-in value at any point.

What we do with your premiums

The premiums for Total Care Plan, Income Care, Income Care Plus, Income Care Platinum, Business Overheads Cover and SMSF Plan are placed in our No.5 Statutory Fund and benefits are paid from that fund.

Premiums for Total Care Plan Super are placed in our No. 1 Statutory Fund and benefits are paid from that fund.

If we cancel insurance

If we cancel your insurance because you haven't paid the premium, you can apply to have it reinstated within twelve months of the date the unpaid premium became due.

The following conditions apply:

- we must receive, to our satisfaction, evidence of health, occupation, pastimes or other relevant information
- if your cover is reinstated, it only restarts from the reinstatement date
- we may impose conditions for the reinstated cover (including, for a super policy, any conditions we consider necessary for the policy to be consistent with super law)
- we won't pay a benefit for anything that happened or first became apparent while the cover was not in force
- if we re-instate the policy, you must pay all unpaid premiums.

Premium quote

A premium quote is available on request from your adviser.

How to make a claim.

You must promptly tell us in writing of any claim or potential claim.

You and the *life insured's* attending *medical practitioner(s)* must complete the claims kit and return it to us.

When we receive it we'll assess your claim and let you know the outcome. We will contact you if we need more information.

What we need from you

We won't pay a claim unless you meet our claims requirements.

Proof of age

We won't pay any benefit until we receive proof of the *life insured*'s age which is satisfactory to us.

Financial and other information

We may also ask you to give us, at your expense, other information we consider necessary to assess the claim. This may include an examination of the *life insured's* financial records and tax returns.

If the *life insured* is *self-employed*, a working director or a partner in a partnership, we may also examine the accounting records of the *business* or practice if we consider this necessary.

We may also ask you to keep a record of your daily activities and provide us with this information on a regular basis.

Medical and other examinations

We only pay a benefit if the *life insured* undergoes, at our expense, any medical or other examination we consider necessary. Medical examinations are conducted by a *medical practitioner* of our choice.

If an income protection or Business Overheads Cover claim is on-going, you must at your expense give us regular evidence of the *life insured's* state of health.

We also require the *life insured's* authority to obtain further medical information about them.

In certain circumstances, we may ask a *medical practitioner* of our choice to independently review the available medical evidence to confirm the findings of other *medical practitioners* as to the existence of the relevant medical condition (e.g. *terminal illness*).

Once we make a payment to you or as instructed by you, we have fulfilled our obligation and you are responsible for how the money is disbursed.



Flexi-linking, split TPD and split IP.

Flexi-linking

If flexi-linking applies to this policy, the following additional terms and conditions apply to it, depending on whether the policy is the primary policy or the flexi-linked policy. Whether flexi-linking applies and whether this policy is the primary policy or flexi-linked policy is shown on your policy schedule.

If this policy is the flexi-linked policy

- The amount of any flexi-linked Trauma Cover is reduced by the amount of any TPD Cover benefit payable under the primary policy.
- The flexi-linked rider cover ends if the primary Life Care ends for any reason (e.g. payment of a Terminal illness benefit, cancellation due to non-payment of premiums).
- The amount of the flexi-linked rider cover automatically reduces so it's never greater than the primary Life Care.
- Indexation can't apply unless it also applies under the primary policy.
- Indexation ceases to apply if it ceases to apply under the primary policy.

If this policy is the primary policy

- The amount of any TPD Cover is reduced by the amount of any benefit payable under the flexi-linked Trauma Cover.
- The amount of the primary Life Care, including any bonus or booster benefits, is reduced by the amount of any benefit, including any bonus or booster benefits, payable under the flexi-linked Trauma Cover or flexi-linked TPD Cover.
- The Guaranteed Insurability option (personal events) ceases to apply when flexi-linked Trauma Cover is reinstated under the Trauma Cover Buy Back benefit or Plus option applying under the flexi-linked policy.
- Indexation can't apply unless it also applies under the flexi-linked policy.
- Indexation ceases to apply if it ceases to apply under the flexi-linked policy.

Split TPD

If *split TPD* Cover applies under this policy, the following additional terms and conditions apply to the policy, depending on whether the policy is the *super policy* or the Total Care Plan policy. Whether *split TPD Cover* applies under this policy and whether this policy is the *super policy* or Total Care Plan policy is shown on your policy schedule.

If split TPD hasn't ended earlier, it ends on the policy anniversary date before the split life insured's 65th birthday.

If this policy is the Total Care Plan policy

- The TPD Cover benefit ends and no TPD Cover benefit (or other related benefit) is ever payable if a Life Care, TPD Cover or Terminal illness benefit becomes payable under the split TPD super policy.
- We only ever pay a TPD Cover benefit under this policy or the split TPD super policy but never both, except where we first pay a TPD Cover benefit for partial and permanent disability under this policy and then later pay a TPD Cover benefit under the split TPD super policy.
- ◆ The TPD Cover ends if the TPD Cover under the split TPD super policy ends for any reason.
- The TPD Cover automatically reduces to the same amount of TPD Cover that applies under the split TPD super policy.
- Indexation can't apply unless it also applies under the split TPD super policy.
- Indexation ceases to apply if it ceases to apply under the split TPD super policy.

If this policy is the split TPD super policy

- The TPD Cover ends and no TPD Cover benefit (or other related benefit) is ever payable, if we pay a TPD Cover benefit in full under the Total Care Plan policy because a TPD Cover benefit wasn't payable under this policy.
- We only ever pay a TPD Cover benefit under this policy or the Total Care Plan policy but never both, except where we first pay a TPD Cover benefit for partial and permanent disability under the Total Care Plan policy and then later pay a TPD Cover benefit under this policy.
- The Life Care and TPD Cover, including any bonus or booster benefits, is reduced by the amount of any TPD Cover benefit payable under the Total Care Plan policy, including for partial and permanent disability or any bonus or booster benefits.
- The TPD Cover automatically reduces to the same amount of TPD Cover that applies under the Total Care Plan policy.
- The TPD Cover can continue even if the TPD Cover under the Total Care Plan policy ends.
- Indexation can't apply unless it also applies under the Total Care Plan policy.
- Indexation ceases to apply if it ceases to apply under the Total Care Plan policy.

Split IP

If *split IP* applies, the following additional terms and conditions apply depending on whether the policy is the *split IP super policy* or the *split IP ordinary policy*. Your policy schedule shows whether *split IP* applies and whether the policy is the *split IP super policy* or *split IP ordinary policy*.

If split IP hasn't ended earlier, it ends on the cover expiry date.

If this policy is the split IP ordinary policy

- We won't pay a benefit under it while the same benefit is payable under the split IP super policy, unless:
 - this policy states otherwise or
 - the amount we would pay under this policy is more. If it is, we pay the difference under this policy.
- The cover under it ends if the cover under the split IP super policy ends.
- Indexation can't apply unless it also applies under the split IP super policy.
- Indexation ceases to apply if it ceases to apply under the split IP super policy.

If this policy is the split IP super policy

- You aren't entitled to a Total Disability benefit or Partial Disability benefit while a Specific Injuries benefit or Crisis benefit is payable under the split IP ordinary policy.
- The cover under it can continue even if the cover under the split IP ordinary policy ends.
- Indexation can't apply unless it also applies under the split IP ordinary policy.
- Indexation ceases to apply if it ceases to apply under the split IP ordinary policy.

General policy conditions.

Legal interpretation

The policy is governed by the laws of New South Wales.

Changes in the law

We can immediately change any of the terms and conditions of the policy, including premiums, if there is a material change to the law and as a result:

- it becomes impossible or impractical to carry out our obligations under the policy
- the basis of taxation of us or the policy is changed
- government levies relating to us or the policy are imposed or changed or
- the provisions of the policy would otherwise become inconsistent with the law.

This doesn't apply to the extent it would prevent the policy from being treated as life insurance business under the Life Insurance Act 1995 (or any legislation that replaces it).

We'll notify you of any variation of the policy we make.

Notices

Unless you and we otherwise agree:

- you must give any notices to us in writing
- any notice which we give to you must also be given in writing and is effective if it's delivered personally or delivered or posted to the address last known to us.

Policy schedule

The policy schedule contains the individual details of your policy and must be read in conjunction with these policy conditions.

Worldwide cover

Once the policy is issued, it provides cover 24 hours a day, wherever the *life insured* is in the world, subject to any specific exclusions.

Upgrade provision

If we introduce future versions of the policy, we'll upgrade all policies in a group to include the improved terms and conditions within a reasonable time frame, but only if no policy in the group is disadvantaged.

Improved terms and conditions don't apply to any medical conditions the *life insured* already had when the improvement took place.

General conditions for Continuation options

The continuation options described on pages 35, 48, 63 and 87 can only be exercised on the following basis:

- during the term of this policy, we have received written notice of your intention to convert and the first premium payable under the new policy
- the date of conversion is the first day after the end of this policy
- this policy is in force and all premiums are paid to the date of conversion and
- before the continuation option is exercised, we receive the Confirmation (described on page 105) in the form required by us, if the *life insured's* application to join the FirstChoice Trust was made electronically via our online application facility.

New policy issued under Continuation options

The new policy issued under the Continuation options:

- will be issued on the life insured's life
- will be owned by the life insured or a trustee of a super plan holding the policy for the life insured's benefit
- may, in the case of a new Total Care Plan policy, contain benefits similar to the TPD Cover and Plan Protection option under this policy on the date it's converted, as long as:
 - the benefit applies under this policy
 - the benefit is generally available on the new policy and
 - when aggregated with all similar benefits under any other policy or policies we've issued on the life insured's life, the total amount would not exceed the maximum benefit that we accept.
- will provide cover on and from the date of conversion
- will be issued upon and subject to the same privileges, terms and conditions (including exclusions) as similar policies we issue at the date of conversion
- will require payment of a premium calculated according to our premium rates and policy fees applying for the class of policy at the date of conversion
- may include extra premiums and/or special provisions or conditions we consider correspond to those we've applied under this policy.

Transfer of ownership

You can generally transfer the ownership of a policy by completing a Memorandum of Transfer and having it registered by us. However certain requirements may need to be met if transferring ownership to or from a super fund.

SMSF Plan

If you hold an SMSF Plan, you agree to operate the SMSF at all times in accordance with the trusts of the fund and in a manner which ensures that it complies with the Superannuation Industry (Supervision) Act 1993 (SIS).

You also agree to notify us if at any time the policy ceases to be subject to the trusts of the SMSF, or the SMSF ceases to be administered in accordance with its trusts, or it ceases to comply with SIS. Should any of these events happen we may terminate the SMSF Plan and issue a replacement policy, or make any changes to the terms and conditions of the policy as we consider appropriate.

When cover starts and ends

Cover for a *life insured* under the policy starts from the date we confirm in writing.

Cover for the person ends on the first of:

- the cover expiry date (or, if applicable, the extended cover expiry date)
- the date the policy ends
- the death of the life insured
- the date we cancel the cover:
 - because you request us to cancel your cover (you must do this in writing) or
 - for non-payment of premium or
 - for any other reason

If the cover is income protection and Business Overheads Cover doesn't apply, the cover also ends if the *life insured* suffers permanent disablement and a Permanent Disablement benefit is paid.

Refunds

We may refund premiums if we receive a written request from you to cancel cover. This depends on when your premiums are paid up to.

Confirmation of Electronic Application and Personal Statement

lf٠

- this policy was applied for electronically via our online application facility and
- the personal statement in the application was not completed using our tele-interviewing service

the policy terminates at midnight on the termination date unless:

- we receive, on or before the termination date, a Confirmation of Electronic Application and Personal Statement ('the Confirmation') for the application, and
- the Confirmation received by us is in the form, and provided by such person or persons, required by us

where the termination date is 30 days after the date insured from.

Cancellation of an existing policy

If it was indicated in the application for this policy that this policy is to replace existing cover that insures the *life insured*, the cover under this policy is conditional on that existing cover being cancelled before the occurrence of an insured event under the existing cover.

Until this cancellation occurs, no cover applies under this policy despite any provision in it to the contrary. If cover under this policy exceeds the existing cover to be replaced, cover only applies under this policy to the extent that it exceeds the existing cover.



This part tells you about other things you need to know, such as taxation, risks and so on

Taxation ______ 107
Changes and enquiries ______ 110

Changes to this PDS _______110

Responsible investment ______ 110

How to make a complaint ________111

Privacy of personal information __ 112

Taxation.

This section provides general information about taxation implications. As your individual circumstances may be quite different, you should discuss any taxation issues with your tax adviser. All taxation information is based on the continuation of taxation laws and their interpretation that were current at 30 June 2017.

Total Care Plan

Generally, premiums for Total Care Plan policies aren't tax deductible but, in most situations, any benefits we pay to the policy owner or their estate aren't subject to personal tax.

In some circumstances it's possible to claim a tax deduction for premiums but benefits paid could be assessable for tax. This could apply if, for example, an employer or business owns the policy and is paying the premiums.

Income Care, Income Care Plus and Income Care Platinum (including Business Overheads Cover)

You can generally claim the premium for your policy as a taxdeduction against your assessable income. For Income Care, Income Care Plus and Income Care Platinum, this applies whether you're self-employed or employed.

Generally, any Income Care, Income Care Plus or Income Care Platinum benefits (including any super continuance monthly benefit) and Business Overheads Cover benefits are treated as assessable income and taxed accordingly. Special considerations apply to the Permanent Disablement Cover option, Crisis benefit and Super Continuance monthly benefit.

Permanent Disablement Cover option

If you select this option, approximately 10% of your premiums won't be tax-deductible. We'll tell you the exact amount of non-deductible premiums in an annual premium statement.

If you receive a lump sum under the option, it won't be treated as assessable income and won't be taxable.

Crisis benefit

If we pay a lump sum Crisis benefit it won't be treated as income and won't be taxable.

Super continuance monthly benefit

The super continuance monthly benefit is paid to your nominated super fund as your personal contribution and should be included in your assessable income and treated by the fund trustee as a non-concessional contribution.

If you satisfy the tests for claiming a tax-deduction for personal super contributions and give the trustee the appropriate notices within the required timeframes, you may claim some or all of the super continuance monthly benefit as a tax-deduction and the super fund trustee will treat the equivalent amount as a taxable contribution.

Total Care Plan Super

Contributions

Contributions can either be pre-tax or after tax.

Pre-tax contributions include those made by your employer or those made personally for which you're eligible to claim a tax deduction. Pre-tax contributions are also known as concessional contributions and are generally taxed at 15% when received by your super fund (although the tax-deduction available to the FirstChoice Trust when used to pay eligible premiums generally offsets this tax liability).

After tax contributions are also known as non-concessional contributions and are those you make personally for which you don't claim a tax deduction, as well as contributions your spouse makes for you. They may instead entitle you to a super co-contribution of up to \$500, depending on your total income and your level of after tax contributions.

The Australian Taxation Office (ATO) monitors all super contributions made in relation to members and tests these against the contributions caps described below.

Concessional contributions cap

The concessional contributions cap is \$25,000*.

Concessional contributions within the cap are taxed at 15% for most people, although an extra 15% tax applies to part or all of your concessional contributions if you earn more than \$250,000* (including these contributions). Excess concessional contributions are effectively taxed at your marginal tax rate, plus an interest charge. You may elect to withdraw up to 85% of the excess from the super fund. Excess concessional contributions will also count towards your non-concessional contributions cap, unless withdrawn.

Non-concessional contributions cap

Also known as after-tax contributions, non-concessional contributions are not taxed when received by your super fund. The non-concessional contributions cap is \$100,000*. If you're under 65 any time during a financial year, you can elect to use a 'bring forward rule', which allows you to also bring forward up to the next two years' worth of cap and contribute up to \$300,000* any time during a three-year period. However, if your total superannuation balance at 30 June 2017 is equal to or greater than \$1.6 million, your non-concessional contributions cap is Nil.* In addition, if your total superannuation balance at that time is close to \$1.6 million, the amount you can contribute under the bring forward rule may be reduced.

If you exceed your non-concessional cap, you can elect to withdraw any contributions exceeding your cap, plus 85% of an associated earnings amount. The withdrawn contribution is not taxed, but 100% of the associated earnings amount is taxed at your marginal tax rate, less a 15% tax offset. If you do not withdraw non-concessional contributions that exceed your cap, they will be subject to excess non-concessional contributions tax of 45%* (plus applicable levies and charges).

^{*} From 1 July 2017 income tax year

Super member benefits

Any tax free component is always received tax free.

The taxable component (taxed element) is taxed as follows:

Age	Super lump sum benefits (inclusive of Medicare Levy)	Super Income Streams
Age 60 and above	Not subject to tax	Not subject to tax
Preservation age to 59	First \$200,000** (indexed), 0% Balance over \$200,000**, 17%	Marginal tax rates (MTR)* less a 15% tax offset
Below preservation age	22%***	MTR* (no tax offset entitlement unless disability super income stream)

^{*} Applicable levies and charges may apply

Death benefits

Depending on the recipient of your death benefits, it may be paid as a lump sum, income stream or a combination of both.

The amount of tax payable on any benefit paid as a lump sum on death depends on who receives the benefit. If the lump sum is paid to a death benefits dependant (under tax law) there is no tax payable.

A person qualifies as a death benefits dependant if they are:

- a spouse, including a person to whom you're married, a
 person (whether of the same or a different sex) with whom
 you are living on a genuine domestic basis in a relationship
 as a couple or a person with whom you are in a relationship
 registered under state or territory law
- a former spouse

- a child (including an adopted child, step child or ex-nuptial child, a child of your spouse or your child within the meaning of the Family Law Act 1975) under age 18
- a person with whom you have an interdependency relationship, or
- a person financially dependent on you.

A child aged 18 or over isn't generally considered a death benefits dependant, unless they are financially dependent. Therefore, lump sum death benefits paid to children aged 18 or over aren't usually tax free.

The division of final benefits into tax-free and taxable (including taxed and untaxed elements) is determined by formulae in the tax legislation which consider individual factors including period of fund membership and age at death.

Taxation of super death benefits paid to a death benefits dependant

Any tax free component is always received tax free.

The taxable component is taxed as follows:

Age of deceased	Type of Super death benefit	Age of recipient	Taxation treatment
Any age	Lump sum	Any age	Tax free (refer above)
Age 60 and above	Income stream	Any age	Tax free
Under 60	Income stream	Age 60 and above	Tax free
Under 60	Income stream	Under 60	MTR* less 15% tax offset

^{*}Applicable levies and charges may apply.

^{**}Low rate cap^

^{***}Where your marginal tax rate is lower than the specified rate it will apply instead.

Please note that:

- The taxable component of super death benefits paid as a lump sum to a non-death benefits dependant is subject to 17% (inclusive of Medicare Levy) on the taxed element and 32% (inclusive of Medicare Levy) on the untaxed element.
- Super death benefits paid to your legal personal representative are treated as if they have been paid to a death benefits dependant to the extent these beneficiaries have or could be expected to benefit from the death benefit and are treated as if they have been paid to a non-death benefits dependant to the extent that these beneficiaries have or could be expected to benefit from the death benefit. Any tax payable is payable by the legal personal representative but Medicare Levy does not apply.
- If the person receiving the benefit doesn't provide their tax file number before the payment is made, the ATO charges from the total taxable component withholding tax at the rate of 45% or 47% depending on residency for tax purposes, plus any applicable levies and charges.
- Super death benefits paid to the legal personal representative of a deceased estate aren't subject to Pay As You Go (PAYG) withholding tax.

Terminal medical conditions

You may elect to receive a lump sum or pension in the event of a terminal medical condition (i.e. terminal illness).

Lump sum payments made under the super condition of release 'terminal medical condition' are entirely free from income tax. Pensions are taxed in the usual way (see the 'Super member benefits' section).

Total and Permanent Disability (TPD) benefits paid from Total Care Plan Super

You may elect to receive a lump sum or income stream in the event of TPD.

Where a lump sum is paid, you may qualify for an increase in your tax free component as determined by a formula in the tax legislation which considers individual factors including period of fund membership and age at date of disability.

Where a lump sum is paid, any tax free component is always received tax free.

The taxable component (taxed element) is taxed as follows:

Benefit recipient's age	Treatment of taxable component (includes Medicare Levy)
Under preservation age	Taxed at 22%**
Preservation age to 59	First \$200,000*; 0%, Remainder, 17%**
Age 60+	Tax-free

^{*}Low rate cap^

Where an income stream is paid, any tax free component is always received tax free.

The taxable component (taxed element) is taxed as follows:

R)* less a 15% tax offset

^{*} Applicable levies and charges may apply.

Generally, split TPD premiums referable to super policies taken out by super fund trustees may be claimable as a tax deduction to the trustees and benefits paid may be subject to super and taxation laws. However, as individual trustee circumstances may differ, we recommend that you seek taxation advice on the appropriate taxation treatment of your split TPD premiums and/or benefits.

Income protection benefits

The tax laws treat income protection benefits similar to salary or wages, so when paying any benefit to you the trustee of the FirstChoice Trust must deduct tax at PAYG withholding rates from each payment. The Superannuation Pension tax offset doesn't apply to income protection benefits.

You will be required to complete a Tax File Number declaration form so the trustee of the FirstChoice Trust knows how much tax to withhold.

Other taxes and levies

From time to time the federal government may impose additional taxes or levies which the trustee of the FirstChoice Trust may need to deduct from any super benefit payment.

SMSF Plan and split TPD/IP

You should discuss with your tax adviser the taxation implications of your SMSF holding the SMSF Plan and taking out split TPD/IP.

^{**}Where your marginal tax rate is lower than the specified rate it will apply instead.

[^] From 1 July 2017 income tax year

Changes and enquiries.

How do you ask us to make changes?

It's really important you tell us if your personal details change, especially your mailing address. If you need to change your personal details please ensure you notify us by contacting us on **13 1056** between 8 am and 8 pm (Sydney time), Monday to Friday. If you don't you risk missing important updates about your application or cover.

You may also want to change your level of insurance protection to reflect changing circumstances. Please speak to your financial adviser or phone one of our Customer Service Consultants.

Enquiries

You must be provided with any information you reasonably require to understand your benefits.

For further information about Commlnsure Protection or an explanation of your benefits or if you have any other enquiries please contact one of our Customer Service Consultants on **13 1056** between 8 am and 8 pm (Sydney time), Monday to Friday.

Changes to this PDS.

The information in this PDS is up to date as at the issue date stated on the front cover of the PDS but is subject to change from time to time. Where a change of information isn't materially adverse, a new PDS or supplementary PDS may not be issued with the updated information.

Instead, you'll be able to find the updated information on the website https://commbank.com.au/personal/insurance/brochures-forms or you can call 13 1056 between 8 am and 8 pm (Sydney time) Monday to Friday. If you request a paper copy of the information, we will send it to you free of charge.

Responsible investment.

CommInsure is a signatory to the United Nations Principles for Responsible Investment and aims to be a responsible investor by considering environmental, social and corporate governance (ESG) factors in the investment decision making process. CommInsure believes that the consideration of ESG factors or risks into investment decisions enhances long-term fund performance. Policyholder premiums are invested by CommInsure to pay out future claims.

How to make a complaint.

Most problems can be resolved quickly and simply by talking with us. You can call one of our Customer Service Consultants on **13 1056** between 8 am and 8 pm (Sydney time), Monday to Friday, to get help resolving your problem.

If you wish, you may also lodge your complaint in writing. Please send your written complaint to:

cservice@cba.com.au

or

Complaints Manager Customer Relations Commonwealth Bank Group Reply Paid 41 Sydney NSW 2001

Please mark your letter 'Notice of Complaint'.

When you make a complaint we will:

- acknowledge your complaint and make sure we understand the issues
- investigate the cause of your concern
- do everything we can to fix the problem
- respond to you as quickly as possible
- keep you informed of our progress if the matter can't be resolved quickly
- keep a record of your complaint
- give you our name, a reference number and contact details so that you can follow up if you want to; and
- provide a final response within 90 days for Total Care
 Plan Super and 45 days for other products.

If we're unable to provide a final response to your complaint within the relevant period, we'll:

- inform you of the reasons for the delay;
- advise of your right to complain to the relevant external dispute body and
- provide you with the contact details for the relevant external complaints body.

If you're not satisfied with our handling of your complaint or our response to your complaint, you may have the right to lodge a complaint with the:

- Superannuation Complaints Tribunal (SCT) for Total Care Plan Super or
- Financial Ombudsman Service Limited (FOS) for Total Care Plan, Income Care, Income Care Plus, Income Care Platinum and the SMSF Plan.

External dispute resolution

Superannuation Complaints Tribunal (SCT)

The SCT is a Commonwealth body that deals with complaints about super. If you're not satisfied with the FirstChoice Trust's handling of your complaint or decision about Total Care Plan Super, you may have the right to lodge a complaint with the SCT.

Before the SCT has jurisdiction to deal with the matter, it must be satisfied that the complaint was referred to an appropriate person under the FirstChoice Trust's internal enquiries and complaints arrangements. The SCT can't deal with your complaint until you have made reasonable efforts to have the complaint resolved by the FirstChoice Trust. If, after you've made a complaint to the FirstChoice Trust, you're not satisfied with the response, or don't receive a response, within 90 days, you can then lodge a complaint with the SCT.

The SCT can't deal with certain matters, for example decisions that relate to the management of the FirstChoice Trust as a whole, such as investment performance, the level of fees and charges or employer decisions. If the SCT accepts the complaint, it will attempt to resolve the matter through conciliation. If a complaint can't be resolved by conciliation and hasn't been withdrawn by the SCT, it proceeds to review.

This means the SCT will consider submissions and make a decision to work out the outcome of the complaint. To contact the SCT, you can telephone **1300 884 114** between 9 am and 5 pm (Sydney time), Monday to Friday from anywhere in Australia. Alternatively, visit their website at **www.sct.gov.au**.

Financial Ombudsman Service Limited (FOS)

FOS offers a free, independent dispute resolution service for the Australian banking, insurance and investment industries. FOS will advise you of any complaints it can't consider when you contact it.

You can contact FOS on **1800 367 287**, or by writing to Financial Ombudsman Service GPO Box 3 Melbourne, VIC 3001

or online at www.fos.org.au.

Privacy of personal information.

Collection information

The information we collect about you as a customer includes information such as your identity and contact details, other personal details such as gender, marital status and financial information.

How we collect it

We collect this information directly from you and from others such as service providers, agents, advisers, brokers, employers or family members.

The law may require us to identify our customers. We do this by collecting and verifying information about you and persons who act on your behalf. The collection and verification of information helps to protect against identity theft, money-laundering and other illegal activities. We may disclose your personal information in carrying out verification e.g. we may refer to public records to verify information and documentation or we may verify with an employer that the information that you have given is accurate.

What we collect

Depending on whether you are an individual or organisation the information we may collect may vary.

We also collect medical and lifestyle information. Where we need to obtain lifestyle and medical information from health professionals or other parties, we will ask for your consent, except where otherwise permitted by law.

If you're commonly known by two or more different names, you must give us full details of your other name or names. Also, during your relationship with us we may also seek and collect further information about you and about your dealings with us.

Accuracy

It's important you provide us with accurate and complete information. If you don't, you may be in breach of the law and we may not be able to provide you with products and services that best suit your needs.

How do we use your personal information?

We collect, use and exchange your customer information so that we can:

- establish and verify your identity and assess applications for products and services
- price and design our products and services
- administer our products and services
- manage our relationship with you
- manage our risks and help identify and investigate illegal activity, such as fraud
- contact you, for example if we need to tell you something important

- conduct and improve our businesses and improve the customer experience
- comply with our legal obligations and assist government and law enforcement agencies or regulators
- identify and tell you about other products or services that we think may be of interest to you.

We may also collect, use and exchange your information in other ways permitted by law.

Electronic communication

If you've given us your electronic contact details, we may use these details to provide information to you electronically, for example, sending reminders via SMS or email. You may receive information on the Commonwealth Banks group's products and services electronically.

Direct marketing

If you don't want to receive direct marketing from us or want to update your direct marketing preferences, you can tell us by calling **13 1056** Monday to Friday 8 am and 8 pm (Sydney time).

Gathering and combining data to get insights

Improvements in technology enable organisations, like us, to collect and use information to get a more integrated view of customers and provide better products and services.

The Commonwealth Bank group may combine customer information it has with information available from a wide variety of external sources (for example census or Australian Bureau of Statistics data). We are able to analyse the data in order to gain useful insights which can be used as mentioned above.

In addition, Commonwealth Bank group members may provide data insights or related reports to others, for example to help them understand their customers better. These are based on aggregated information and do not contain any information that identifies you.

Protecting your information

We comply with the Australian Privacy Principles as incorporated into the Privacy Act 1988 (Cth). The Privacy Act protects your sensitive information, such as health information that's collected on insurance applications.

Who do we exchange your information with?

We may exchange your personal information with other members of the Commonwealth Bank group, so that the group may adopt an integrated approach to its customers. Group members may use this customer information in the same way we use your information (see 'How do we use your personal information?' on this page).

We may exchange your information with third parties where this is permitted by law or for any of the purposes we use your information.

Third parties include:

- your employer or former employers
- brokers, agents and advisers and persons acting on your behalf, for example guardians and persons holding power of attorney
- medical practitioners (to verify or clarify, if necessary, any health information you may provide)
- reinsurers and auditors
- claims-related providers such as assessors and investigators (so that any claim you make can be assessed and managed), insurance reference agencies (where we're considering whether to accept a proposal of insurance from you and, if so, on what terms)
- organisations to whom we may outsource certain functions, for example, direct marketing, statement production and information technology support
- government and law enforcement agencies or regulators
- entities established to help identify illegal activities and prevent fraud.

In all circumstances where our contractors, agents and outsourced service providers become aware of customer information, confidentiality arrangements apply. Customer information may only be used by our agents, contractors and outsourced service providers for our purposes.

We may be required to disclose customer information by law, e.g. under Court Orders or Statutory Notices pursuant to taxation or social security laws or under laws relating to sanctions, anti-money laundering or counter terrorism financing.

Sending information overseas

From time to time we may send your information overseas, including to overseas Commonwealth Bank group members and to service providers or other third parties who operate or hold data outside Australia. Where we do this, we make sure that appropriate data handling and security arrangements are in place. Please note that Australian law may not apply to some of these entities.

Information may also be sent overseas to complete certain transactions (such as the assessment of your insurance application or management of your claim), or where this is required by law and regulation of Australia or another country. Other overseas parties can include reinsurers, medical or rehabilitation practitioners.

For more information about which countries we may send your information to, see the Commonwealth Bank group privacy policy available at **commbank.com.au**.

Viewing your personal information

You can (subject to permitted exceptions) request access to your personal information by contacting Customer Relations:

Email: CustomerRelations@cba.com.au

Phone: 1800 805 605 between 8.30 am - 6.00 pm (Sydney/Melbourne time) Monday to Friday

Write to: CBA Group Customer Relations

Reply Paid 41 Sydney NSW 2001

We may charge you for providing access. For more information about our privacy and information handling practices, please refer to the Commonwealth Bank group Privacy Policy, which is available through commbank.com.au or on request from any Commonwealth Bank branch.

Making a privacy complaint

We accept that sometimes we can get things wrong. If you have a concern about your privacy you have a right to make a complaint and we'll do everything we can to put matters right. For further information on how to make a complaint and how we deal with your complaint please refer to Commonwealth Banks Group's Privacy Policy, which is available at **commbank.com.au** or upon request at any Commonwealth Bank branch.

Part E. More information about Total Care Plan Super.

119

This part contains information about the superannuation aspects of Total Care Plan Super

Paying your premiums

Restrictions on access to benefits

Nominating beneficiaries _______11

Information we send you _______119

Providing your Tax File Number (TFN)

The trustee of the FirstChoice Trust

Eligible Rollover Fund _______120

Family law _______ 121

Anti-Money Laundering and Counter Terrorism Financing laws

Paying your premiums.

When you take cover under Total Care Plan Super, you are making superannuation contributions so the insurance premiums can be paid for you by the trustee of the FirstChoice Trust. To contribute to superannuation, you must be eligible to do so.

Generally, the trustee of the FirstChoice Trust can only accept contributions to the FirstChoice Trust in the following circumstances:

If you are:	The trustee of the FirstChoice Trust can accept:
under 65 years	 compulsory employer contributions (i.e. superannuation guarantee, award) and other employer or personal contributions.
65 to 69 years	 compulsory employer contributions (i.e. superannuation guarantee, award) and other employer or personal contributions if you're gainfully employed for at least 40 hours in a period of not more than 30 consecutive days in the financial year in which the contributions were made.
70 to 74 years (includes up to 28 days after the month in which you turn 75)	 compulsory employer contributions (i.e. superannuation guarantee, award) and other employer contributions or personal contributions you made if you're gainfully employed for at least 40 hours in a period of not more than 30 consecutive days in the financial year in which the contributions were made.
75 years and over	 compulsory employer contributions (i.e. superannuation guarantee, award).

Transfers or rollovers

Super payment method

You can pay your premiums by transferring or rolling over money from:

- a superannuation account in the FirstChoice Trust (we call this the FirstChoice Super Payment Method) or
- a selected complying super fund (we call this the External Super Payment Method because the premium is transferred from a fund other than the FirstChoice Trust).

To do this, you'll need to complete a Superannuation Payment Authority (Authority) which allows us to act on your behalf to transfer or rollover money.

When paying by the FirstChoice Super Payment Method, you can pay monthly, quarterly, half-yearly or annually.

When paying by the External Super Payment Method, you can only:

- pay annually
- pay from a super fund we'll accept transfers from and
- for a rollover, rollover from a taxed source.

For information about the selected super funds we'll accept transfers from, contact our Customer Service Consultants on **13 1056** between 8 am and 8 pm (Sydney time), Monday to Friday.

If you choose the FirstChoice or External Super Payment Method, we're only authorised to request the amount required to pay the annual premium, policy fee and frequency charge. The Authority is a standing order that applies to the first and all subsequent transfers or rollovers until you withdraw it in writing and nominate another method of payment or cancel your cover.

Rollover rebate

If you pay your premium using either the FirstChoice or External Super Payment Method, a rollover rebate of 15% applies to your premium which reduces the amount you need to pay.

The calculation of the rollover rebate is based on 15% of the total amount of the premium, policy fee and frequency charge.

For example, if:

- the total you pay is \$1,000 and
- you pay using the FirstChoice Super Payment Method a \$150 rebate is applied (i.e. 15% of \$1,000). The rollover rebate is applied, meaning you only need to pay \$850.

If this policy ends the Rollover rebate does not have any cash or surrender value.

The rollover rebate is a benefit paid at the discretion of the trustee of the FirstChoice Trust and may be withdrawn or changed in the future.

Total Care Plan Super Rollover Discount

If you take out Total Care Plan Super on stepped premiums and choose to pay using the FirstChoice or External Super Payment Method, a 10% discount will be applied by us to the premiums (but not the policy fees and frequency charges) for any Life Care and TPD Cover. The discount applies for as long as you maintain your Total Care Plan Super cover on this basis.

Refunds

If your cover under Total Care Plan Super ends, any premiums refunded are subject to super law and taxation. After deducting applicable taxes, premium refunds are transferred to a superannuation fund of your choice or, if you don't choose, the SuperTrace Eligible Rollover Fund.

Employer Contributions

Your employer is also able to make contributions to cover your insurance premiums. To comply with super regulations, your employer is obliged to use the electronic Contribution Transaction Request messaging and payment process. As a result, the available payment mechanisms are limited to Direct Credit or BPAY via a specific employer arrangement.

For information on how to establish this arrangement your adviser will be able to guide you or please contact our Customer Service Consultants on **13 1056** between 8 am and 8 pm (Sydney time), Monday to Friday.

Restrictions on access to benefits.

If we pay a claim, we pay the benefit to the trustee of the FirstChoice Trust (who is the policy owner).

Interest accrues on insurance benefits from the date liability is admitted under the policy to the date the trustee of the FirstChoice Trust pays the benefit or transfers it from the FirstChoice Trust. The rate of interest is that provided for under the Insurance Contracts Act.

The benefit remains preserved in the FirstChoice Trust until the trustee of the FirstChoice Trust can pay it under the trust deed and super law. This requires you to meet a condition of release as follows.

Releasing terminal illness benefits - terminal medical condition

The trustee of the FirstChoice Trust can release terminal illness benefits if you have a terminal medical condition.

You have a terminal medical condition if two medical practitioners (either jointly or separately) certify that you're suffering from an illness, or have incurred an injury, that is likely to result in your death within 24 months after the date of certification.

At least one of the medical practitioners must be a specialist practising in an area related to the illness or injury suffered by you. The terminal medical condition certificate is valid for 24 months from the date of certification.

Releasing TPD benefits - permanent incapacity

The trustee of the FirstChoice Trust can release TPD benefits if you're permanently incapacitated.

You're permanently incapacitated if the trustee of the FirstChoice Trust is reasonably satisfied that due to ill-health, whether physical or mental, you're unlikely to engage in gainful employment for which you're reasonably qualified by education, training or experience.

The trustee of the FirstChoice Trust generally requires that the permanent incapacity be certified by at least two legally qualified medical practitioners.

Releasing income protection benefits - temporary incapacity

For the trustee of the FirstChoice Trust to release income protection benefits:

- you must be temporarily incapacitated i.e. you must have ceased to be gainfully employed due to ill health, whether physical or mental (without being permanently incapacitated)
- the benefits must be to continue all or part of the gain or reward you were receiving before you became incapacitated and
- you must remain incapable of engaging in the kind of employment you engaged in immediately before your incapacity.

Transferring restricted benefits

If the trustee of the FirstChoice Trust can't release a benefit you have the option to transfer the benefit to another complying superannuation arrangement of your choice.

If you don't transfer the benefit within 45 days of the trustee of the FirstChoice Trust asking you to do so, the trustee of the FirstChoice Trust will transfer the benefit to SuperTrace Eligible Rollover Fund ABN 73 703 878 235 (SuperTrace). See page 120 for information about SuperTrace.

Other conditions of release

Other conditions of release under super law include reaching age 65 or reaching your preservation age and permanently retiring.

This table shows preservation ages as determined by your date of birth:

Date of birth	Preservation age
Before 1 July 1960	55
1 July 1960 to 30 June 1961	56
1 July 1961 to 30 June 1962	57
1 July 1962 to 30 June 1963	58
1 July 1963 to 30 June 1964	59
1 July 1964 or after	60

Preserved money can be released in other limited circumstances, including:

- you've reached age 60 and an arrangement under which you were gainfully employed has come to an end after reaching that age
- your death
- the trustee of the FirstChoice Trust believes you satisfy the severe financial hardship criteria after meeting a number of regulatory requirements
- the Department of Human Services approves payment on specified compassionate grounds
- other circumstances as approved by the Australian Prudential Regulation Authority (APRA).

You can transfer preserved amounts to another complying superannuation arrangement which will continue to preserve these amounts.

Conditions of release for temporary residents

Preserved benefits can be released in the following circumstances:

- you were a temporary resident who has left Australia, your visa has expired and you're not a New Zealand citizen
- your death
- you've become permanently incapacitated
- you suffer from a terminal medical condition.

Nominating beneficiaries.

What is a non-lapsing death benefit nomination?

A non-lapsing death benefit nomination is a request by you to the trustee of the FirstChoice Trust to pay your death benefit to the person or persons nominated on your non-lapsing death benefit nomination form. The Trustee may consent to your nomination if your nomination satisfies the requirements described in the following paragraphs.

The Trustee is required to follow your nomination if, prior to your death, you complete and it receives your valid non-lapsing death benefit nomination, and the Trustee consents to that nomination.

The nomination remains valid until you revoke or make a new nomination. This can provide you with greater certainty on who will receive your death benefit when you die.

Who can I nominate?

A valid non-lapsing death benefit nomination can only nominate your legal personal representative and/or your dependants.

Your legal personal representative is the person appointed on your death as the executor or administrator of your estate.

Your dependants are:

a) your current spouse

This includes the person at your death to whom you are married or with whom you are in a de facto relationship (whether of the same sex or a different sex) or in a relationship that is registered under a law of a State or Territory.

b) your child

This includes any person who at your death is your natural, step, adopted, ex-nuptial or current spouse's child, including a child who was born through artificial conception procedures or under surrogacy arrangements with your current or then spouse.

- c) any person financially dependent on you

 This includes any person who at your death is wholly or
 partially financially dependent on you. Generally, this is the
 case if the person receives financial assistance or
 maintenance from you on a regular basis that the person
 relies on or is dependent on you to maintain their standard
 of living at the time of your death.
- any person with whom you have an interdependency relationship

This includes any person where at your death:

- you have a close personal relationship with this person
- you live together with this person
- you or this person provides the other with financial support, and
- you or this person provides the other with domestic support and personal care.

An interdependency relationship is not required to meet the last three conditions, if the reason these requirements cannot be met is because you or the other person is suffering from a disability.

In establishing whether such an interdependency relationship exists, all of the circumstances of the relationship are taken in to account, including (where relevant):

- the duration of the relationship
- whether or not a sexual relationship exists
- the ownership, use and acquisition of property
- the degree of mutual commitment to a shared life
- the care and support of children
- the reputation and public aspects of the relationship (such as whether the relationship is publicly acknowledged)
- the degree of emotional support
- the extent to which the relationship is one of mere convenience, and
- any evidence suggesting that the parties intended the relationship to be permanent.

If you are considering relying on this category of dependency to nominate a person, you should consider talking to your legal adviser and completing a statutory declaration addressing these points as evidence of whether such a relationship exists.

How do I make a valid non-lapsing death benefit nomination?

To make a valid non-lapsing death benefit nomination:

- you must be at least 18 years of age
- you must complete in writing the non-lapsing death benefit nomination form available in the Comminum Protection Application form or on our website or by calling us
- you must only nominate your legal personal representative and/or a person(s) who is your dependant
- you must provide the full name, date of birth and the relationship which exists between you and each of the nominated beneficiaries
- you must ensure that the proportion payable to each person nominated is stated and you have allocated 100% of your death benefit
- your nomination must not be ambiguous in any other way
- you must sign the non-lapsing death benefit nomination form in the presence of two witnesses who are both at least age 18 and are not nominated by you as a beneficiary on the form.

For your validly completed non-lapsing death benefit nomination to be effective you must send and the Trustee must receive and consent to your validly completed nonlapsing death benefit nomination prior to your death.

You may seek to revoke your nomination or make a new non-lapsing death benefit nomination at any time by completing a new non-lapsing death benefit nomination form in writing, available in the CommInsure Protection Application form or on our website or by calling us.

Is my nomination effective?

It is important to be aware before completing a non-lapsing death benefit nomination that if your non-lapsing death benefit nomination is valid and the Trustee consents to that nomination, the Trustee must follow the nomination and it cannot be overruled by the Trustee.

However, if you nominate a person who is not your legal personal representative or a dependant when you die, then your nomination will not be valid to the extent that it relates to that person despite any consent granted by the Trustee.

If you nominate your legal personal representative, your death benefit will be paid to your estate and distributed in accordance with your Will or the laws of intestacy. This means that the distribution may be challenged if someone disputes your Will or the distribution of your estate.

If you nominate one or more of your dependants, your death benefit will be paid directly to them.

If a person nominated on your non-lapsing death benefit nomination form is no longer a dependant at the date of your death, then the proportion of your death benefit which would have been payable to that person will be paid to your legal personal representative.

Tax may be withheld from your death benefit when paid to your dependants or distributed from your estate. There are differing tax treatments of death benefits depending on how old you are, how old your nominated beneficiaries are and who you nominate and whether it is paid as a pension or lump sum.

How is my death benefit paid?

At the time of your death, the Trustee will contact the people you have nominated in your non-lapsing death benefit nomination to ensure that they are still a dependant or your legal personal representative.

The Trustee is also generally required to establish the identity of this person before paying out your death benefit.

If you have nominated one or more of your dependants, they will be provided the choice of taking their proportion of the death benefit as a lump sum cash payment or a pension. Please note, however, that from 1 July 2007 if you have nominated a child, the death benefit must be paid to them as a lump sum cash payment unless the child:

- is under age 18
- is under age 25 and is financially dependent on you, or
- has a certain type of disability.

If your child's personal circumstances change so that they no longer meet one of these exceptions, the Trustee will pay the remaining account balance to them as a lump sum cash payment. In addition, if your child does receive your death benefit as a pension, they must commute it to a tax-free lump sum by age 25 unless they remain disabled.

Where a death benefit is paid to your legal personal representative, it must be paid as a lump sum.

What if I don't have a valid non-lapsing death benefit nomination?

Your death benefit will be paid to your legal personal representative if:

- at the time of your death, you have not completed or the Trustee has not received and consented to a valid nonlapsing death benefit nomination
- you have revoked your last non-lapsing death benefit nomination and you have not made a new non-lapsing death benefit nomination
- the person or persons you have nominated cannot be identified or are not your dependant or legal personal representative at the time of your death, or
- the Trustee determines that the whole of your non-lapsing death benefit nomination is otherwise invalid.

This is general information only and does not take into account your personal circumstances. Please talk to your financial adviser for more information on non-lapsing death benefit nominations and your personal estate planning needs.

Important information

It is important to review your nomination regularly to ensure it is still appropriate to your personal circumstances and reflects your wishes. If, after making a non-lapsing death benefit nomination, you marry, separate or divorce, enter a de facto relationship (including same-sex), have a child, or if someone you nominate has died, or someone becomes or is no longer financially dependent upon you or in an interdependency relationship with you, then you should review your non-lapsing death benefit nomination or consider making a new nomination.

Information we send you.

After your application for Total Care Plan Super is accepted, you'll be sent a policy schedule setting out the cover which applies to you. You should read this carefully together with the Total Care Plan Super policy terms and conditions in this document.

If there are any changes to your cover that are materially adverse to you, the trustee of the FirstChoice Trust will notify you of the change in writing.

While your cover is in force, you'll be kept regularly informed about your cover.

As at 30 June each year, we'll send you an annual statement which shows details of the insurance cover under the policy and any changes to contributions (premiums) and fees and charges.

An annual report to members will also be made available to you which provides information on the management of the FirstChoice Trust.

Providing your Tax File Number (TFN).

Under the Superannuation Industry (Supervision) Act 1993 (SIS) the FirstChoice Trust is authorised to collect your TFN and to use it for lawful purposes. These purposes may change due to legislative change.

The lawful purposes for which your TFN can be used are as follows:

- the trustee of the FirstChoice Trust can validate your TFN by means of an electronic validation service provided by the ATO for the purpose of ensuring the information we have about you on our record is accurate and up to date
- the ATO can give your TFN to the trustee of the FirstChoice Trust if:
 - you haven't quoted your TFN to the trustee of the FirstChoice Trust but you have provided your TFN to other providers previously or
 - the TFN you provide to the trustee of the FirstChoice
 Trust doesn't match the records the ATO holds for you.
 Where this occurs, the trustee of the FirstChoice Trust is
 required to update the record it holds for you unless you
 have instructed it not to record your TFN
- your TFN can be communicated to the other fund when you request a rollover, unless you have provided your written instruction to the contrary.

While it's not an offence to withhold your TFN, providing it to the trustee of the FirstChoice Trust has the following advantages:

- tax on contributions won't increase
- other than the tax that ordinarily applies, no additional tax will be deducted when you draw down your super benefits
- it will be easier to trace all your different super accounts so you receive all your super benefits when you retire.

Another advantage is that the FirstChoice Trust can accept all types of contributions that can be made. This is important for Total Care Plan Super for the reasons explained below.

Under super law the trustee of the FirstChoice Trust can't accept member contributions unless it has your TFN. Member contributions include all personal contributions you make and contributions made by any person on your behalf other than your employer. As the trustee can't accept member contributions until it has your TFN, it won't be able to arrange insurance cover for you because it won't have any contributions to pay for the cover.

If employer contributions are to be made for you and the trustee of the FirstChoice Trust doesn't have your TFN, the trustee of the FirstChoice Trust won't be able to arrange insurance cover for you because, after deducting extra tax from the contribution, the contribution won't be enough to pay the premium.

The trustee of the FirstChoice Trust.

The trustee of the FirstChoice Trust is the holder of a Registrable Superannuation Entity (RSE) Licence under the Superannuation Industry (Supervision) Act 1993 (SIS).

As a member of the Commonwealth Bank Group, the trustee of the FirstChoice Trust is covered under the Group's 'Directors and Officers' indemnity and 'Professional' indemnity insurance policies. These policies maintain adequate cover to protect the interests of members.

The trustee of the FirstChoice Trust is responsible for holding the Trust's assets and looking after your rights. The trustee of the FirstChoice Trust must act according to the rules of the Trust as set out in the trust deed, general law and in compliance with SIS.

The rules governing the Trust are in the trust deed, which sets out the rights and obligations of the trustee of the FirstChoice Trust and the members. You can request a copy of the trust deed by contacting a Customer Service Consultant. See Changes and Enquires on page 110 for details.

The trust deed may be changed at any time, but any changes that may adversely affect you can generally only be made if:

- permitted by SIS or
- all affected members agree to the change.

We'll advise you if a change is made to the trust deed that affects you.

Eligible Rollover Fund.

The trustee of the FirstChoice Trust has selected the SuperTrace Eligible Rollover Fund (SuperTrace) as the fund to which the FirstChoice Trust member benefits may be transferred in certain circumstances.

Any member benefits may be transferred if:

- the trustee of the FirstChoice Trust loses contact with you
- where required, you don't elect to transfer your benefits to another superannuation fund.

SuperTrace is part of the Commonwealth Bank Group's range of products and is administered by CMLA. The trustee of SuperTrace is Colonial Mutual Superannuation Pty Ltd ABN 56 006 831 983 AFSL 235025.

If you are transferred to SuperTrace, you cease to be a member of the FirstChoice Trust and become a member of SuperTrace and subject to SuperTrace's governing rules. You may be eligible to use a 'Continuation Option' to continue your insurance cover (see page 35).

Please note that SuperTrace:

- has a different fee structure (see the SuperTrace PDS for more details)
- has a low-risk investment approach, so you will need to consider whether this is appropriate to your circumstances when you transfer to SuperTrace and
- doesn't offer death or disability cover.

Contact details for SuperTrace

If you would like a copy of the SuperTrace PDS please contact a Customer Service Representative at:

SuperTrace Locked Bag 5429 Parramatta NSW 2124 Phone: 1300 788 750

Facsimile: 1300 700 353

Alternatively you may view the SuperTrace PDS at **supertrace.com.au**

Family Law.

Family law legislation allows for the division of superannuation of married, de facto and same-sex couples that have divorced or separated. This legislation doesn't extend to terminating de facto or same-sex relationships in Western Australia. The legislation allows the following key family law processes to occur in relation to your super.

Information request

This is a written request for information about your super and is used to work out the value of the superannuation asset. This request may be made by you, your spouse (including a de facto spouse) or a person intending to enter a superannuation agreement with you (such as a pre-nuptial agreement).

The response to an information request will only be issued to the person making the request. If a request is received from your spouse or intending spouse, the legislation states that you must not be informed of the request.

Payment flag

A payment flag may be placed on your superannuation through an agreement by you and your spouse or through a court order. The presence of this flag requires the trustee of the FirstChoice Trust to prevent certain types of withdrawals being made from your superannuation.

Splitting instructions

Splitting instructions specify how your superannuation is to be divided. This may be expressed as a dollar amount or as a percentage. These splitting instructions may be made in the form of a superannuation agreement between you and your spouse or by court order. In both cases, valid instructions are binding on the trustee of the FirstChoice Trust.

The trustee of the FirstChoice Trust can take action to separate your spouse's entitlement from your superannuation entitlement after receiving valid splitting instructions.

The trustee of the FirstChoice Trust will ask your spouse where to send their entitlement. If the spouse doesn't provide instructions within a specified timeframe, their entitlement will be transferred to SuperTrace.

The provisions of the family law legislation allow for the charging of reasonable fees for the administration of family law transactions. We don't currently charge fees but we will notify you if we decide to introduce them in the future.

For full details about the effect of family law on your superannuation, please contact your financial adviser or call **1300 730 324** between 9 am and 5 pm (Sydney time), Monday to Friday.

Anti-Money Laundering and Counter-Terrorism Financing laws.

These laws establish a regulatory regime to combat money laundering and the financing of terrorism. They impose significant obligations on the trustee of the FirstChoice Trust who is required to comply with these laws, including the need to establish your identity (and if relevant, the identity of a beneficiary and other persons associated with your membership).

The trustee of the FirstChoice Trust may from time to time ask for information to help with this process. The trustee of the FirstChoice Trust will notify you if it needs to establish your identity or needs more information.

The trustee of the FirstChoice Trust may be required to report information about you to the relevant authorities and may not be able to tell you when this occurs. The trustee of the FirstChoice Trust may not be able to transact with you or other persons. This may include delaying, blocking, freezing or refusing to process a transaction. This may have an impact on your benefit and could result in a loss of that benefit.

Part F. Differences in insurance inside and outside super.

The benefits and features of the insurance we offer in the superannuation environment differ in some very important ways from the insurance we offer outside super. Many of these differences exist because superannuation law restricts the benefits and features of the insurance that can be offered inside super. It's important you understand these differences.

There are also some differences across Total Care Plan Super and the SMSF Plan.

Major differences between our insurance inside and outside of super.

Life Care. TPD Cover. Trauma Cover

Two of the major differences between our insurance inside and outside of super are:

- Total Care Plan Super and the SMSF Plan give you the option to include income protection which provides many of the features of our Income Care product – in short, you can have life, TPD and income protection cover all under the one policy.
- Total Care Plan Super and the SMSF Plan don't include Trauma Cover. If Trauma Cover is important to you, you'll need to consider cover outside of super.

Other differences

The following benefits are only available outside super:

- a more comprehensive definition of TPD which includes the 'own occupation' and other TPD definitions not permitted under super law.
- Advance Payment benefit (see page 31)
- Financial Planning benefit (see page 32)
- Accommodation benefit (see page 33)
- TPD Cover benefits for partial and permanent disability (see page 45).

Also, these optional extras aren't available inside super:

- Child Cover (see page 60)
- Guaranteed Insurability (business events) (see page 38)
- Business Safe Cover (see page 38)
- Guaranteed Insurability (personal events) see page 36.
 Note: this option is available under the SMSF Plan

Income protection

Some of the differences between income protection inside and outside of super are as follows:

Death benefit

Total Care Plan Super includes a \$10,000 lump sum death benefit. This isn't included in Income Care, Income Care Plus or Income Care Platinum. Nor is it included in the SMSF Plan.

Business Overheads Cover

Business Overheads Cover isn't available inside super.

Other differences

The following features aren't available inside super:

- Medical Professionals benefit (see page 74)
- Rehabilitation benefit (see page 75)
- Unemployment Cover benefit for CBA Group loans (see page 76).

Also, these optional extras aren't available inside super:

- Permanent Disablement Cover option (see page 82)
- Super Continuance option (see page 83).

Income Care Plus and Income Care Platinum

Income Care Plus and Income Care Platinum aren't available inside super.

Summary of Life Care and TPD differences inside and outside of super across the two super policies

	Outside super Total Care Plan		Inside super			
			Total Care Plan Super		SMSF Plan	
Benefit	Life	TPD	Life	TPD	Life	TPD
Death benefit	~	✓ *	v	_	~	✓ *
Terminal Illness benefit	v	-	V	_	v	_
TPD benefit	-	v	-	V	-	~
TPD 'own occupation' definition	-	V	-	-	-	_
Advance Payment benefit	v	-	_	-	-	-
Severe Hardship Booster benefit	v	v	V	V	v	v
Buy Back (of Life Care after TPD Cover and split TPD Cover claim) benefit	~	-	~	_	~	_
Financial Planning benefit	~	V	-	_		_
Accommodation benefit	V	V	-	-		-
Loyalty Bonus benefit	V	v	V	V	v	~

 $^{^{\}star}\,$ Stand-alone TPD policies only.

	Outside super Total Care Plan			Inside super			
			Total Care Plan Super		SMSF Plan		
Feature	Life	TPD	Life	TPD	Life	TPD	
Automatic indexation	~	~	~	v	~	~	
Interim Accident Cover	V	V	✓	V	v	V	
Continuation option	-	-	v	V	-	-	
Option to convert	-	✓ *	-	=	-	✓ *	
Nominating beneficiaries	V	-	v	-	-	-	
Rollover rebate	-	_	~	V	-	_	

^{*} Stand-alone TPD policies only.

	Outside super Total Care Plan		Inside super			
			Total Care Plan Super		SMSF Plan	
Option	Life	TPD	Life	TPD	Life	TPD
Child Cover	~	_	_	_	_	_
Guaranteed Insurability (personal events)	v	-	-	-	✓	-
Guaranteed Insurability (business events)	V	v	_	-	-	_
Business Safe Cover	v	v	-	_	-	_
Accidental Death Cover	V	-	/ *	-	✓ *	-
Plan Protection	V	_	V	_	✓	_


 $^{^{\}ast}$ Must be taken in conjunction with and not exceed Life Care.

Summary of income protection differences inside and outside of super

	Outside super	Inside super		
Benefit	Income Care/ Income Care Plus/ Income Care Platinum	Total Care Plan Super	SMSF Plan	
Total Disability benefit	·	<i>V</i>	·	
Partial Disability benefit	V	v	V	
Recurrent Disability benefit	V	✓	V	
Boosted Total Disability benefit	v	✓	v	
Death benefit – a payment of up to four times the monthly benefit	Income Care Plus/ Platinum only*	-	-	
Death benefit – Inbuilt death benefit (\$10,000)^	-	v	-	
Medical Professionals benefit	v	_	-	
Reward Cover benefit	V	V	v	
Rehabilitation benefit	V	_	-	
Unemployment Cover benefit for CBA Group loans	~	-	-	

[^] This Death benefit isn't included in Income Care or the SMSF Plan.
* Not available for Essential Cover.

	Outside super	Inside super		
Option	Income Care/ Income Care Plus/ Income Care Platinum	Income Care Super	SMSF Plan	
Permanent Disablement Cover option	V	-	-	
Increasing Claim option	<i>V</i>	✓	v	
Accident option	V	✓	V	
Super Continuance option	V	_	-	



General definitions.

This term	Means
accident	A bodily <i>injury</i> occurring while this policy is in force and which is caused solely and directly by violent, accidental, external and visible means, independent of any other cause.
cover expiry date	The date (if any) shown as such in the policy schedule.
	A cover expiry date is always shown in the policy schedule for income protection cover. A cover expiry date is only shown in the policy schedule for <i>Life Care/TPD/Trauma cover</i> if the cover is to end earlier than the dates shown in 'Our insurance summary' on page 8.
	For a <i>super policy</i> , two cover expiry dates may be shown in the policy schedule – one for <i>Life Care/TPD/Trauma cover</i> and another for income protection – in this case, each cover expiry date applies separately to the cover to which it relates.
date insured from	The date shown as such in the policy schedule.
day one condition	A condition which is cardiomyopathy, primary pulmonary hypertension, major head trauma, motor neurone disease, multiple sclerosis with impairment, muscular dystrophy, paraplegia, quadriplegia, hemiplegia, diplegia, tetraplegia, dementia and Alzheimer's disease, Parkinson's disease with impairment, blindness, loss of speech, loss of hearing, chronic lung disease or severe rheumatoid arthritis.
domestic duties	All of the following duties:
	 cleaning the usual place of dwelling
	 purchasing household food and items used for cleaning
	preparing meals for the household
	 performing for the household laundry services such as washing or ironing driving or transporting family to and from school, sport, work or social events (where applicable)
	 taking care of a child or family member dependents (where applicable).
immediate family member	Includes a spouse, parent, parent-in-law, sibling and a child.
injury	An accidental bodily injury occurring while this policy is in force.
life insured	The person shown as such in the policy schedule.
medical authority	The registered authority, board, association or body that has the power to authorise or license a person to practise as a <i>medical practitioner</i> in the relevant Australian state or territory.
medical practitioner(s)	A person who meets all of the following:
	• the person isn't you, the life insured or an immediate family member or business partner of you or the life insured
	• the person is a legally qualified medical practitioner whose credentials have been formally accepted by the medical authority of the Australian state or territory in which they practise
	 the person is registered by the medical authority to carry out the duties of a medical practitioner according to the authority's rules
	 the person is, if reasonably required by us, a specialist in a relevant field of medicine
	 the person is not an allied health professional such as a chiropractor, physiotherapist, psychologist or alternative therapy provider.
ordinary policy	A policy which is issued by us pursuant to this PDS and which is not a super policy.
policy anniversary date	Each anniversary of the date insured from.
premium due date(s)	The date insured from and each policy anniversary date.
	If we accept the payment of premiums in monthly, quarterly or half-yearly instalments, each date an instalment is due is a premium due date.
relevant medical specialist(s)	A medical practitioner we consider to be a specialist in the relevant field of medicine.
sickness	An illness or disease that becomes apparent while the policy is in force.
spouse	A spouse of a person includes:
	 another person (whether of the same or a different sex) with whom the person is in a relationship that is registered under a prescribed law of a State or Territory as a prescribed kind of relationship and another person who, although not legally married to the person, lives with the person on a genuine domestic basis in a relationship as a couple.
super policy	
super policy	A Total Care Plan Super policy or SMSF Plan policy, as applicable.

Life insurance (lump sum) definitions.

This term	Means
Accidental Death Cover/ Accidental Death Cover benefit	Accidental Death Cover is the cover provided under the Accidental Death Cover option. The amount of the cover is that shown in the policy schedule as increased or decreased under the policy. This amount is the Accidental Death Cover benefit we pay.
automatic indexation	The indexation of cover under the policy as explained on page 33.
buy back period	The period starting on the later of:
	 the date of the Trauma condition or TPD that resulted in the reduction of cover,
	 the date we receive your completed claim form for the Trauma condition or TPD that resulted in the reduction of cover
	and ending on the later of:
	 the date 12 months after the period started,
	the date we pay the claim that resulted in the reduction in cover.
change in employment	Includes a change in employment while the <i>life insured</i> remains employed by the same employer, but does not include a change in employment while the <i>life insured</i> remains self-employed or if the change involves a change to self-employment.
	For this purpose, self-employed and self-employment includes:
	employment by the <i>life insured</i> 's own company
	 employment by an immediate family member of the life insured employment by a company owned by one or more immediate family members of the life insured
	 employment by a trust whose beneficiaries are immediate family members of the life insured
	• employment by another <i>life insured</i> under the policy.
Child Cover/Child Cover benefit	The cover applying to an <i>insured child</i> under the Child Cover option. The amount of the cover is that shown in the policy schedule as increased or decreased under the policy. This amount is the Child Cover benefit we pay. For Partial Child Cover conditions we pay a part of the Child Cover benefit (a Partial Child Cover benefit) as explained on page 60.
child cover expiry date	The policy anniversary date before the insured child's 18th birthday.
de facto relationship	The <i>life insured</i> , although not legally married to a person, lives with the person on a genuine domestic basis in a relationship as a couple.
flexi-linked life insured	The life insured to whom primary Life Care applies under the primary policy and flexi-linked rider cover applies under the flexi-linked policy. The Life Care for this life insured is shown as 'flexi-linked' in the policy schedule. For flexi-linking to apply, the primary Life Care and flexi-linked rider cover must apply to the same life insured.
flexi-linked policy	The Total Care Plan policy shown as the 'flexi-linked policy' in the policy schedule. The flexi-linked policy provides the <i>flexi-linked rider cover</i> .
flexi-linked rider cover	Flexi-linked Trauma Cover or flexi-linked TPD Cover or both, as the context requires.
flexi-linked TPD Cover	TPD Cover applying to the flexi-linked life insured under the flexi-linked policy, being cover to which flexi-linking applies. Flexi-linked TPD Cover includes a benefit payable for partial and permanent disability, the TPD Cover Severe Hardship Booster benefit and the TPD Cover Loyalty Bonus benefit under the flexi-linked policy.
flexi-linked Trauma Cover	Trauma Cover applying to the flexi-linked life insured under the flexi-linked policy, being cover to which flexi-linking applies. Flexi-linked Trauma Cover includes a Partial Trauma Cover benefit, the Trauma Cover Severe Hardship Booster benefit and the Trauma Cover Loyalty Bonus benefit under the flexi-linked policy.
flexi-linking	The arrangement described as such in this PDS where Life Care for a life insured under a primary policy and Trauma and/or TPD Cover for the same life insured under a flexi-linked policy are linked.
insured child	The person shown in the policy schedule as the life insured with the Child Cover option.
Life Care/ Life Care benefit	Life Care is the cover shown as such in the policy schedule as increased or decreased under the policy. This amount is the Life Care benefit we pay.
	If the Life Care is <i>primary Life Care</i> , it's reduced by the amount of any benefit payable under the <i>flexi-linked rider cover</i> applying under the <i>flexi-linked policy</i> .
	If this is a <i>super policy</i> and <i>Life Care</i> applies to a <i>split TPD life insured</i> , it's reduced by the amount of any benefit payable for the <i>split TPD life insured</i> under the Total Care Plan policy to which the <i>split TPD</i> applies.

This term	Means
nominated beneficiary/ies	A natural person, corporation or trust nominated by you to receive any money payable under <i>Life Care</i> or <i>Accidental Death Cover</i> .
own occupation	The life insured's full time gainful occupation immediately before total and permanent disablement or total and temporary disability, as applicable.
partial and permanent disability	The life insured has sustained, as a direct result of sickness or injury: loss of use of one limb or partial blindness.
primary Life Care	Life Care, including the Terminal Illness benefit, applying to the flexi-linked life insured under the primary policy.
primary policy	The super policy shown as the 'primary policy' in the policy schedule. The primary policy provides the primary Life Care.
split TPD life insured	The <i>life insured</i> to whom <i>split TPD Cover</i> applies under a <i>super policy</i> and a Total Care Plan policy. The <i>TPD Cover</i> for this <i>life insured</i> is shown as 'split' in the policy schedule for each policy. For <i>split TPD</i> to apply, the <i>TPD Cover</i> under the <i>super policy</i> and the Total Care Plan policy must apply to the same <i>life insured</i> .
split TPD	The arrangement described as such in this PDS where 'any occupation' <i>TPD Cover</i> for a <i>life insured</i> under a <i>super policy</i> is linked to 'own occupation' <i>TPD Cover</i> for the same <i>life insured</i> under a Total Care Plan policy. The arrangement ends on the <i>policy anniversary date</i> before the <i>split TPD life insured</i> 's 65 th birthday.
split TPD Cover/split TPD Cover benefit	The split TPD Cover is the <i>TPD Cover</i> to which <i>split TPD</i> applies. Split TPD Cover is shown in the policy schedule for each of the <i>super policy</i> and Total Care Plan policy.
	Split TPD Cover includes a benefit payable for <i>partial and permanent disability</i> , the TPD Cover Severe Hardship Booster benefit and the TPD Cover Loyalty Bonus benefit under the <i>split TPD policy</i> . The split TPD Cover benefit is the benefit we pay for split TPD Cover.
split TPD policy	A super policy or Total Care Plan policy under which split TPD Cover applies. A split TPD policy shows in its policy schedule the other split TPD policy.
split TPD super policy	A super policy to which split TPD applies.
terminally ill/	The life insured is terminally ill if all of the following apply:
terminal illness	 two medical practitioners each certify in writing the life insured has a sickness or injury that, despite reasonable medical treatment in the life insured's circumstances, is likely to result in their death within a period (the certification period) that ends not more than 24 months after the date of the certification at least one of the medical practitioners is a specialist practising in an area related to the life insured's sickness or injury
	 based on such medical or other evidence we reasonably require to be provided, we are satisfied with the prognosis reached in each of the certifications and
	 that the prognosis was first made while Life Care applied to the life insured for each of the certificates, the certification period has not ended.
totally and temporarily disabled/total and temporary disability	The life insured is, as a result of sickness or injury, disabled in circumstances where the disability: • has, for a period of three consecutive months: • caused the life insured to be continually and significantly unable to perform their own occupation and • prevented the life insured from engaging in any occupation for wage or profit and • has caused the life insured to be under the regular care and attendance of, or following treatment prescribed by, a medical practitioner throughout the three month period and on an ongoing basis.
TPD Cover/ TPD Cover benefit	TPD Cover is the cover shown as such in the policy schedule as increased or decreased under the policy. This amount is the TPD Cover benefit we pay except for partial and permanent disability. For partial and permanent disability we pay the lesser of \$500,000 and the amount which is 25% of the TPD Cover. If the TPD Cover is flexi-linked TPD Cover, it can't exceed the amount of primary Life Care applying under the primary policy. If the TPD Cover under this policy is split TPD Cover, it can't exceed the amount of split TPD Cover applying under the super policy or Total Care Plan policy, as applicable.

Means...

Total and Permanent Disability/Disablement/ Totally and Permanently Disabled (TPD) For an ordinary policy:

Own Occupation

If the TPD Cover appears as 'own occupation' in the policy schedule, TPD means the life insured:

- has suffered partial and permanent disability or
- has suffered loss of independent existence or
- has suffered loss of use of limbs or sight or
- meets all of the following:
 - they have been absent from their own occupation as a result of sickness or injury for a period of three
 consecutive months
 - at the end of the three months, they continue to be incapacitated to such an extent that they will be unlikely
 to engage in their own occupation ever again
 - they are under the regular treatment, and following the advice, of a medical practitioner

or

- meets all of the following:
 - they have been absent from their own occupation as a result of a day one condition
 - they continue to be incapacitated to such an extent that they will be unlikely to engage in their own occupation ever again
 - they are under the regular treatment, and following the advice, of a medical practitioner.

If the *life insured* has been engaged in full time *domestic duties* at the time of their *sickness* or *injury*, the previous two definitions are replaced by the following two TPD definitions:

- meets all of the following:
 - they have been, through sickness or injury, unable to perform domestic duties and have been confined to the home for a period of three consecutive months
 - they are under the regular treatment, and following the advice, of a medical practitioner
 - they continue to be so incapacitated to the extent that they are unable to engage in (whether or not for reward) any occupation for which they are reasonably suited by education, training or experience
 - they are likely to be so disabled for life

or

- meets all of the following:
 - they have, as a result of a day one condition, been unable to perform domestic duties and have been confined to the home
 - they are under the regular treatment, and following the advice, of a medical practitioner
 - they continue to be so incapacitated to the extent that they are unable to engage in (whether or not for reward) any occupation for which they are reasonably suited by education, training or experience
 - they are likely to be so disabled for life.

If, at the time of the *life insured*'s sickness or injury, the *life insured* is permanently retired from the workforce and is not engaged in full time domestic duties, the *life insured* is only TPD if they have suffered *loss of independent existence*.

Means...

Total and Permanent Disability/Disablement/ Totally and Permanently Disabled (TPD) For an ordinary policy:

Any Occupation

If the TPD Cover appears as 'any occupation' in the policy schedule, TPD means the life insured:

- has suffered partial and permanent disability or
- has suffered loss of independent existence or
- has suffered loss of use of limbs or sight or
- meets all of the following:
 - they have been absent from active employment as a result of sickness or injury for a period of three
 consecutive months
 - throughout the three months, they have as a result of the sickness or injury been unable to engage in any
 occupation for which they are reasonably suited by education, training or experience and which would pay
 remuneration at a rate greater than 25% of their earnings during their last consecutive 12 months of work
 - they are under the regular treatment, and following the advice, of a medical practitioner
 - they are likely to be so disabled for life

or

- meets all of the following:
 - they have been absent from active employment as a result of a day one condition
 - they are as a result of the *day one condition* unable to engage in (whether or not for reward) any occupation for which they are reasonably suited by education, training or experience
 - they are under the regular treatment, and following the advice, of a medical practitioner
 - · they are likely to be so disabled for life.

If the *life insured* has been engaged in full time *domestic duties* at the time of their *sickness* or *injury*, the previous two definitions are replaced by the following two TPD definitions:

- meets all of the following:
 - they have been, through *sickness* or *injury*, unable to perform *domestic duties* and have been confined to the home for a period of three consecutive months
 - they are under the regular treatment, and following the advice, of a medical practitioner
 - they continue to be so incapacitated to the extent that they are unable to engage in (whether or not for reward) any occupation for which they are reasonably suited by education, training or experience
 - they are likely to be so disabled for life

or

- meets all of the following:
 - they have, as a result of a day one condition, been unable to perform domestic duties and have been confined to the home
 - they are under the regular treatment, and following the advice, of a medical practitioner
 - they continue to be so incapacitated to the extent that they are unable to engage in (whether or not for reward) any occupation for which they are reasonably suited by education, training or experience
 - they are likely to be so disabled for life.

If, at the time of the *life insured's sickness* or *injury*, the *life insured* is permanently retired from the workforce and is not engaged in full time *domestic duties*, the *life insured* is only TPD if they have suffered *loss of independent existence*.

Domestic Duties

If the TPD Cover appears as 'domestic duties' in the policy schedule, TPD means the life insured:

- has suffered partial and permanent disability or
- has suffered loss of independent existence or
- has suffered loss of use of limbs or sight or
- meets all of the following:
 - they have been, through sickness or injury, unable to perform domestic duties and have been confined to the home for a period of three consecutive months
 - they are under the regular treatment, and following the advice, of a medical practitioner
 - they continue to be so incapacitated to the extent that they are unable to perform domestic duties
- they are likely to be so disabled for life.

or

- meets all of the following:
 - they have, as a result of a day one condition, been unable to perform domestic duties and have been confined to the home
 - they are under the regular treatment, and following the advice, of a medical practitioner
 - · they are likely to be so disabled for life.

Means...

Total and Permanent Disability/Disablement/ Totally and Permanently Disabled (TPD) For a super policy:

Any Occupation

TPD means the life insured:

- meets all of the following:
 - they have suffered loss of independent existence
 - they have as a result of the loss of independent existence been unable to engage in any occupation for which they are reasonably suited by education, training or experience
 - they are under the regular treatment, and following the advice, of a medical practitioner
 - they are likely to be so disabled for life

or

- meets all of the following:
 - they have suffered loss of use of limbs or sight
 - they have as a result of the *loss of use of limbs or sight* been unable to engage in any occupation for which they are reasonably suited by education, training or experience
 - they are under the regular treatment, and following the advice, of a medical practitioner
 - · they are likely to be so disabled for life

or

- meets all of the following:
 - they have been absent from active employment as a result of sickness or injury for a period of three
 consecutive months
 - throughout the three months, they have as a result of the *sickness* or *injury* been unable to engage in any occupation for which they are reasonably suited by education, training or experience
 - they are under the regular treatment, and following the advice, of a medical practitioner
 - they are likely to be so disabled for life

or

- meets all of the following:
 - they have been absent from active employment as a result of a day one condition
 - they are as a result of the *day one condition* unable to engage in (whether or not for reward) any occupation for which they are reasonably suited by education, training or experience
 - they are under the regular treatment, and following the advice, of a medical practitioner
 - they are likely to be so disabled for life.

If the *life insured* has been engaged in full time *domestic duties* at the time of their *sickness* or *injury*, the previous two definitions are replaced by the following two TPD definitions:

- meets all of the following:
 - they have been, through sickness or injury, unable to perform domestic duties and have been confined to the home for a period of three consecutive months
 - they are under the regular treatment, and following the advice, of a medical practitioner
 - they continue to be so incapacitated to the extent that they are unable to engage in (whether or not for reward) any occupation for which they are reasonably suited by education, training or experience
 - they are likely to be so disabled for life

or

- meets all of the following:
 - they have, as a result of a day one condition, been unable to perform domestic duties and have been confined to the home
 - they are under the regular treatment, and following the advice, of a medical practitioner
 - they continue to be so incapacitated to the extent that they are unable to engage in (whether or not for reward) any occupation for which they are reasonably suited by education, training or experience
 - they are likely to be so disabled for life.

If, at the time of the *life insured's sickness* or *injury*, the *life insured* is permanently retired from the workforce and is not engaged in full time *domestic duties*, the *life insured* is only TPD if they meet all of the following:

- they have suffered loss of independent existence
- they have as a result of the loss of independent existence been unable to engage in any occupation for which they are reasonably suited by education, training or experience
- they are under the regular treatment, and following the advice, of a medical practitioner
- · they are likely to be so disabled for life.

This term... Total and Permanent Disability/Disablement/ Totally and Permanently Disabled (TPD)

Means...

For a super policy:

Domestic Duties

If the TPD Cover appears as 'domestic duties' in the policy schedule, TPD means the life insured:

- meets all of the following:
 - they have suffered loss of independent existence
 - they have as a result of the loss of independent existence been unable to engage in any occupation for which they are reasonably suited by education, training or experience
 - they are under the regular treatment, and following the advice, of a medical practitioner
 - they are likely to be so disabled for life

or

- meets all of the following:
 - they have suffered loss of use of limbs or sight
 - they have as a result of the loss of use of limbs or sight been unable to engage in any occupation for which
 they are reasonably suited by education, training or experience
 - they are under the regular treatment, and following the advice, of a medical practitioner
 - they are likely to be so disabled for life

or

- meets all of the following:
 - they have been, through sickness or injury, unable to perform domestic duties and have been confined to the home for a period of three consecutive months
 - they are under the regular treatment, and following the advice, of a medical practitioner
 - they continue to be so incapacitated to the extent that they are unable to perform domestic duties and to
 engage in any occupation for which they are reasonably suited by education, training or experience and
 - they are likely to be so disabled for life

or

- meets all of the following:
 - they have, as a result of a day one condition, been unable to perform domestic duties and have been confined to the home
 - they are under the regular treatment, and following the advice, of a medical practitioner
 - they continue to be so incapacitated to the extent that they are unable to perform *domestic duties* and to engage in any occupation for which they are reasonably suited by education, training or experience
 - they are likely to be so disabled for life.

Trauma Cover/Trauma Cover benefit

Trauma Cover is the cover shown as such in the policy schedule as increased or decreased under the policy.

This amount is the Trauma Cover benefit we pay. For Partial Trauma Cover conditions we pay a part of the Trauma

Cover benefit (a Partial Trauma Cover benefit) as explained on page 56. If the Trauma Cover is flexi-linked Trauma Cover, it can't exceed the amount of primary Life Care applying under the primary policy.

Income protection & Business Overheads Cover definitions.

This term	Means
accidentally disabled/ accidental disability	Means that, due to <i>injury</i> , the <i>life insured's spouse</i> can't perform <i>domestic duties</i> and is confined to the home and under the regular treatment, and following the advice, of a <i>medical practitioner</i> .
agreed value policy	You have this type of policy if the monthly benefit shown in the policy schedule appears as 'agreed value'.
annualised monthly benefit	This is the amount calculated as follows: 12 x (A minus B) C where:
	 A is the total of the amounts shown in the policy schedule as the 'monthly benefit' and the 'super continuance monthly benefit' (each as increased or decreased under the policy).
	 B is the amount by which the benefit, which would have been payable had you not chosen to receive the <i>Permanent Disablement benefit</i>, would have been reduced due to a benefit offset under the policy (see 'Benefit offsets' on page 88). C is 1, unless the <i>permanent disablement</i> for which the <i>Permanent Disablement benefit</i> is payable is a <i>serious medical condition</i>, in which case C is 0.75.
approved occupational rehabilitation program	A program specifically designed to assist the <i>life insured</i> return to the remunerative work they were performing in their own occupation before their <i>total disability</i> (or, where medically necessary, a new occupation). It's a formal program devised and managed by an accredited occupational rehabilitation provider and which has been approved by the <i>life insured's medical practitioner</i> .
	It excludes any program providing 'hospital treatment' or 'general treatment' within the meaning of the Private Health Insurance Act 2007 (Cth) or any other program which might cause this policy to cease to be exempt from any legislation in connection with health insurance, including the Private Health Insurance Act 2007 (Cth).
bank	The Commonwealth Bank of Australia or other entity within the Commonwealth Bank Group of companies.
benefit period	The period shown as such in the policy schedule, which is the longest period over which a benefit will be paid for any one continuous period of <i>disability</i> . A new period starts from the end of each <i>waiting period</i> .
business	The business or professional practice specified in your application for the policy, to which Business Overheads Cover relates.
business expenses	Business expenses which are necessarily and regularly incurred and are reasonably similar in amount and nature to other expenses incurred in the last 12 months. If an expense exceeds another expense incurred in the last 12 months by more than 20%, then it won't be considered reasonably similar in amount to the other expense.
	If a business expense incurred in a month relates, or is referable, to a period of two or more months, we only treat the proportion of the business expense we consider appropriate as being incurred in that month.
	If a business expense relates, or is referable, to a 12 month period that expense must be reconciled against the relevant financial returns or statements recording the expense for the 12 month period and, if necessary, an adjustment of benefits we paid will be made between you and us to reflect the business expense actually incurred for a month. If we have overpaid benefits, you must refund to us the overpayment. If we have underpaid benefits, we must pay you the shortfall.
Business Overheads monthly benefit	The benefit shown as such in the policy schedule as increased or decreased under the policy.
continuously unemployed	Unemployment which continues without interruption where the life insured is registered as unemployed with a recognised employment agency and actively seeking employment. The life insured does not have to be in receipt of unemployment benefits from the Australian Government to be continuously unemployed.
disability/disabled	Total disability or partial disability/totally disabled or partially disabled.
employed/ employment	Permanently employed/permanent employment or employed/employment under a fixed term contract. This does not include being self-employed or in self-employment.
employer payments	The monthly value of payments the <i>life insured</i> is receiving, or is entitled to receive, from their employer on any account, including sick leave, annual leave or long service leave but excluding <i>monthly income</i> .
extended cover expiry date	The policy anniversary date before the life insured's 70th birthday.

This term	Means
extended indemnity policy	You have this type of policy if the monthly benefit shown in the policy schedule appears as 'extended indemnity'.
exposure-prone medical procedure/s	A procedure where there is potential for contact between the skin (usually finger or thumb) of the person practising a medical profession and sharp surgical instruments, needles or tissues (splinters/pieces of bone/tooth) in body cavities or in poorly visualised or confined body sites such as the mouth. A procedure without these characteristics is not an exposure-prone medical procedure because it's unlikely to pose a risk of transmission of blood-borne viruses from the infected person practising a medical profession to their patient.
financial hardship	Financial hardship means: the life insured's spouse is involuntarily unemployed or
	the life insured's spouse dies.
fixed term contract	One or more contracts providing for at least 20 hours per week of continual and regular employment, where such contract(s) is/are:
	 for salary or wages
	for a term no longer than a specified period
	 with the same employer, being an employer who employs at least five employees and
	 for a combined period of at least 18 consecutive months.
gainfully employed/gainful employment	Employed or self-employed for gain or reward in any business, trade, profession, vocation, calling, occupation or employment.
group income protection policy	A group income protection policy which is issued by a life insurance company and held by: a trustee of a superannuation fund of which the <i>life insured</i> was a standard employer-sponsored member in terms of the Superannuation Industry (Supervision) Act or
	 an employer under which the life insured and others were insured in their capacity as employees of the employer.
guaranteed agreed value policy	You have this type of policy if the <i>monthly benefit</i> shown in the policy schedule appears as 'guaranteed agreed value'.
home care needs	Includes cooking, cleaning, shopping, banking and similar needs. It doesn't include the provision of nursing or similar services.
income producing duty/income	An income producing duty is a duty of the <i>life insured's</i> main <i>occupation</i> we consider primarily essential to producing the <i>life insured's monthly income</i> .
producing duties	Income producing duties are all the duties of the <i>life insured's</i> main <i>occupation</i> we consider primarily essential to producing the <i>life insured's monthly income</i> .
indemnity policy	You have this type of policy if the monthly benefit shown in the policy schedule appears as 'indemnity'.
indexation factor	The most recent annual percentage change in the Consumer Price Index (CPI) (all groups – eight capital cities combined) published by the Australian Bureau of Statistics. If no CPI is published, we use a figure we consider most nearly replaces it.
	Where the <i>indexation factor</i> is applied to the indexation of cover it's the last change that occurred three months before the <i>policy anniversary date</i> of the policy.
involuntary unemployment/	Loss of permanent full-time employment as a result of being terminated or made redundant by an employer for reasons other than disability or misconduct, where such loss of employment is not of a voluntary nature.
involuntarily unemployed	While the person is <i>unemployed</i> they must be actively seeking employment and be either in receipt of unemployment benefits from the Australian Government or, if they are ineligible to receive such benefits, registered as <i>unemployed</i> with a recognised employment agency.
	If the person is ineligible to receive unemployment benefits and they intend to register as <i>unemployed</i> with a recognised employment agency, they must do so within 30 days of first becoming <i>unemployed</i> .
	The person isn't involuntarily unemployed if they were self-employed immediately before their unemployment.
loan/s	A home loan, investment home loan, line of credit facility, business loan, personal loan or margin loan which is funded by the bank.

Means...

minimum monthly repayment/s

The minimum amount the *life insured* must pay under a *loan* for the month commencing on the first day from which the benefit for the relevant *unemployment* accrues. If the relevant *unemployment* continues beyond that month, the minimum monthly repayment will, for each subsequent month during which the relevant *unemployment* continues, be the minimum amount the *life insured* must pay under their *loan* for that month.

When calculating the minimum monthly repayment, we apply the following rules:

- the lowest rate of interest payable under the loan applies
- we disregard any overdue payment or interest on such a payment or any fees, charges, expenses, taxes, duties or
 other imposts payable under the loan as a result of the overdue payment
- we won't take into account any more than the amount required to discharge the life insured's liability under the loan
 when they first became aware of their impending unemployment.

monthly benefit

For a policy other than a super policy:

Guaranteed agreed value

For a guaranteed agreed value policy, the monthly benefit is the amount shown as such in the policy schedule as increased or decreased under the policy.

Agreed value, indemnity or extended indemnity

For an agreed value policy, indemnity policy or extended indemnity policy, the monthly benefit is the lesser of the following amounts:

- the amount shown as such in the policy schedule as increased or decreased under the policy
- 75% of the life insured's pre-disability income but, for an agreed value policy, this amount only applies if the life insured's average monthly income in the 12 months before the present level of cover was applied for was insufficient for us to have accepted the life insured for that level of cover.

Daily benefit

If benefits are payable for part of a month, the monthly benefit is divided by 30 to arrive at a daily benefit.

For a super policy:

Agreed value

For an *agreed value policy* the monthly benefit is the lesser of the following amounts:

- the amount shown as such in the policy schedule as increased or decreased under the policy
- the life insured's pre-disability income
- 75% of the life insured's pre-disability income but this amount only applies if the life insured's average monthly income in the 12 months before the present level of cover was applied for was insufficient for us to have accepted the life insured for that level of cover.

Indemnity

For an *indemnity policy*, the monthly benefit is the lesser of the following amounts:

- the amount shown as such in the policy schedule as increased or decreased under the policy
- ♦ 75% of the life insured's pre-disability income.

Daily benefit

If benefits are payable for part of a month, the monthly benefit is divided by 30 to arrive at a daily benefit.

This term... Means... monthly income For a policy other than a super policy: For a super policy: For a life insured who is not an employee (e.g. For a life insured who is not an employee (e.g. self-employed, a working director or partner in a self-employed, a working director or partner in a partnership) partnership) The monthly income generated by the business or The monthly income generated by the business or practice practice directly due to the life insured's personal directly due to the life insured's personal exertion or activities, exertion or activities, less the life insured's monthly less the life insured's monthly share of business expenses. share of business expenses. For a life insured who is an employee If the Super Continuance option applies, we deduct The total monthly value of remuneration paid for the life from monthly income the monthly value of insured by their employer where remuneration means: superannuation contributions covered under the option. salary, For a life insured who is an employee fees, The total monthly value of remuneration paid for the life commission. insured by their employer where remuneration means: bonuses (as averaged over the previous three years), salary, regular overtime fees, fringe benefits and commission, superannuation guarantee contributions the life insured's bonuses (as averaged over the previous three years), employer pays for the life insured. regular overtime and If split IP applies, all superannuation contributions are fringe benefits. excluded. Superannuation contributions are excluded from total monthly value of remuneration. If, however, the total superannuation contributions made for the life insured's benefit by their employer exceeds 15% of the life insured's remuneration in the relevant 12 month period, 1/12th of the excess is included in the total monthly value of remuneration. The type of business, service, trade or employment encompassing the duties carried out by the life insured. It is not occupation specific to any place of employment, particular employer or position. occupation group The group in which the life insured's occupation is listed under our standard occupation categories. The life insured's occupation group when cover first started for them is shown in the policy schedule. offset payments The offset payments are: payments from a workers' compensation claim, motor accident claim or any claim made under similar state or federal legislation payments from any other insurance that provides income payments due to sickness or injury and • if the life insured's occupation group is A (Aviation), payments due to a temporary loss of a licence granted under the Civil Aviation Act 1988 or any comparable legislation. However, offset payments do not include the following: a lump sum or part of a lump sum paid as compensation for pain and suffering or the loss of use of a part of the body a lump sum total and permanent disablement benefit or a lump sum trauma benefit paid under an insurance policy (but not a Crisis benefit paid under this policy). Lump sum offset payments If a payment is an offset payment and is in the form of, or exchanged for, a lump sum, the lump sum has a monthly equivalent of 1/60th of the lump sum over a period of 60 months.

This term... Means... parental leave Parental leave means: the life insured is employed by an employer and they take temporary leave from employment for the care of a new born or new adopted child for a predetermined period and the leave is approved by the life insured's employer as being on 'parental' leave and the leave is taken by the life insured while they are still employed by the employer that approved the leave, the life insured is self-employed they take temporary leave from their self-employment for the care of a new born or new adopted child and, had they been employed by an employer, they would have been considered by us to be on parental leave and they have been self-employed for a continuous period of six months before the leave started. partial disability/ For a policy other than Income Care Platinum partially disabled The life insured is not totally disabled but, because of sickness or injury: they are unable to work in their own occupation at full capacity they are working in their own occupation in a reduced capacity or working in another occupation their monthly income is less than their pre-disability income and they are under regular medical care. If the life insured becomes unemployed or goes on leave without pay while a Partial Disability benefit is payable, partial disability/partially disabled changes to mean that the life insured is not totally disabled but, because of sickness or injury: they are only capable of working in their main occupation in a reduced capacity or working in another occupation their monthly income would be less than their pre-disability income and they are under regular medical care. For Income Care Platinum The life insured is not totally disabled but, because of sickness or injury: they are unable to work in their main occupation at full capacity they are working in their own occupation in a reduced capacity or working in another occupation their monthly income is less than their pre-disability income and they are under regular medical care. If the life insured becomes unemployed or goes on leave without pay while a Partial Disability benefit is payable, partial disability/partially disabled changes to mean that the life insured is not totally disabled but, because of sickness or injury: they are only capable of working in their main occupation in a reduced capacity or working in another occupation their monthly income would be less than their pre-disability income and they are under regular medical care. permanent The life insured has suffered: disablement/ a work ending condition or permanently a serious medical condition or disabled loss of use of limbs or sight or loss of independent existence.

This term... Means... permanent To age 65 disablement If the benefit period applying to the life insured is to the policy anniversary date before age 65, the Permanent Disablement benefit benefit is the lesser of the following amounts: • the amount which is A x the annualised monthly benefit, where A is: • 15, if the life insured's relevant age is less than 40 years • 13, if the life insured's relevant age is 40 years or more but less than 45 years 11, if the life insured's relevant age is 45 years or more but less than 50 years 9, if the life insured's relevant age is 50 years or more but less than 56 years 65 minus the life insured's relevant age, if the life insured's relevant age is more than 55 years. If the lesser of the above amounts is a nil or negative amount, the Permanent Disablement benefit is nil. To age 70 If the benefit period applying to the life insured is to the policy anniversary date before age 70, the Permanent Disablement benefit is the lesser of the following amounts: the amount which is A x the annualised monthly benefit, where A is: • 16, if the life insured's relevant age is less than 40 years 14, if the life insured's relevant age is 40 years or more but less than 45 years 12, if the life insured's relevant age is 45 years or more but less than 50 years 11, if the life insured's relevant age is 50 years or more but less than 56 years 9, if the life insured's relevant age is 56 years or more but less than 61 years 70 minus the life insured's relevant age, if the life insured's relevant age is more than 60 years. If the lesser of the above amounts is a nil or negative amount, the Permanent Disablement benefit is nil. permanent At least 20 hours per week of continual, permanent and regular employment for salary or wages, where such employment: employment/ • is with an employer who employs at least five employees and permanently is not temporary, seasonal, casual or under a contract based on a specified period or completion of specified work. employed

Means...

pre-disability income

For a policy other than a super policy:

Agreed value or guaranteed agreed value

For an agreed value policy or guaranteed agreed value policy, the life insured's pre-disability income is the life insured's highest average monthly income in any consecutive 12 month period occurring between the date which is 12 months before the present level of cover was applied for and the date of the life insured's most recent period of disability (or, if applicable, the date of the injury or condition which resulted in the Specific Injuries benefit, Crisis benefit or Death benefit becoming payable).

If benefits continue to be paid for more than 12 months, this amount is increased by the *indexation factor* every 12 months on the anniversary of the date benefits started. If there is an indexed increase, the most recent indexed amount will be the minimum pre-disability income for future claims.

Extended Indemnity

For an extended indemnity policy, the life insured's pre-disability income is the highest average monthly income the life insured received in any consecutive 12 month period in the 36 months before their most recent period of disability (or, if applicable, before the injury or condition which resulted in the Specific Injuries benefit, Crisis benefit or Death benefit becoming payable).

If benefits continue to be paid for more than 12 consecutive months, this amount is increased by the *indexation factor* every 12 months on the anniversary of the date benefits started.

Indemnity

For an *indemnity policy*, the *life insured*'s pre-disability income is the average *monthly income* the *life insured* received during the 12 months before their most recent period of *disability* (or, if applicable, before the *injury* or condition which resulted in the Specific Injuries benefit, Crisis benefit or Death benefit becoming payable).

If the *life insured* has been on unpaid employer-approved maternity leave, paternity leave or study leave that commenced at any time in the 12 months before the *life insured's* most recent period of *disability* (or, if applicable, before the *injury* or condition which resulted in the Specific Injuries benefit, Crisis benefit or Death benefit becoming payable), the *life insured's* pre-disability income is the average *monthly income* the *life insured* received during the 12 months before the unpaid leave commenced.

If the *life insured* returns to work from leave on a reduced income, we reduce the *life insured*'s average *monthly income* by the same proportion by which their income decreased compared to what it was immediately before the *life insured* commenced leave.

If benefits continue to be paid for more than 12 months, this amount is increased by the *indexation factor* every 12 months on the anniversary of the date benefits started.

For a super policy:

The *life insured's* pre-disability income is the average *monthly income* the *life insured* received during the 12 months before their most recent period of *disability*.

regular medical care

The person is under the regular treatment, and/or following the advice, of a *medical practitioner* with whom the person has personally consulted, including:

- following all reasonable measures as advised by the medical practitioner to avert or minimise any injury or sickness and
- undergoing review by the medical practitioner on at least a monthly basis, unless the medical practitioner reasonably specifies otherwise.

This term	Means
regular occupation	Regular occupation means:
	 for a life insured who was actively working for reward for 20 or more hours per week at any time in the 12 months immediately before the sickness or injury that causes their disability or permanent disablement, the occupation in which the life insured last performed that work before suffering the sickness or injury or
	 for a life insured who does not fall within the preceding bullet point, any occupation for which the life insured is reasonably suited by education, training or experience
	A life insured won't be taken to be actively working if they are on parental or long service leave.
relevant age	The age in years the <i>life insured</i> will reach on their next birthday after the date the <i>Permanent Disablement benefit</i> first becomes payable for the <i>life insured</i> . The date the <i>Permanent Disablement benefit</i> first becomes payable can't be a date earlier than the date on which we are satisfied the <i>life insured</i> is <i>permanently disabled</i> and we have been asked to pay the <i>Permanent Disablement benefit</i> .
self-employed/ self-employment	The life insured:
	 is working in a business or an enterprise for at least 20 hours per week
	 has power or control over the business or enterprise because they own it or are a shareholder in the company that owns it or are a partner in the partnership that owns it and
	is working for payment or reward and they aren't an employee.
serious medical	The life insured is, as a result of a day one condition:
condition	under regular medical care
	 neither in active employment nor any type of work (whether or not for reward) and
	 incapacitated to such an extent that they are completely unable to engage in their regular occupation (whether or not for reward) and are unlikely to do so ever again.
split IP	The arrangement described as such in this PDS where income protection for a <i>life insured</i> is spread across both a <i>super policy</i> and an <i>ordinary policy</i> so that any benefits that can be paid inside superannuation are paid under the <i>super policy</i> and any benefits that can't are paid under the <i>ordinary policy</i> .
split IP policy	A split IP super policy or split IP ordinary policy. Each split IP policy shows in its policy schedule the other split IP policy to which split IP applies.
split IP ordinary policy	An ordinary policy to which split IP applies, as shown in the policy schedule for the policy.
split IP super policy	A super policy to which split IP applies, as shown in the policy schedule for the policy.
super continuance	The lesser of the following amounts:
monthly benefit	 the amount shown as such in the policy schedule as increased or decreased under the policy
	1/12th of the amount of total superannuation contributions made for the life insured's benefit by them or their employer in the 12 months immediately before their most recent period of disability (or, if applicable, before the injury or condition which resulted in the Specific Injuries benefit, Crisis benefit or Death benefit becoming payable).
	If benefits are payable for part of a month, the super continuance monthly benefit is divided by 30 to arrive at a daily benefit.

Means...

total disability/ totally disabled

For an Income Care or Income Care Plus policy:

The life insured is, because of sickness or injury:

- unable to perform an income producing duty and
- under regular medical care and
- not working.

The above definition changes

١f٠

- the life insured's occupation group is H, X or Y in the policy schedule and
- the life insured's benefit period is greater than two years and
- the life insured has been totally disabled for two years

the definition changes to mean that the life insured is, because of sickness or injury:

- unable to perform any occupation for which they are reasonably suited by education, training or experience and
- under regular medical care and
- not working.

lf:

- the life insured's occupation group is A in the policy schedule and
- the life insured is an eligible commercial airline pilot or flight engineer within that occupation group and
- the life insured is aged 55 or more

then, for the life insured, total disability/totally disabled means the life insured is, because of sickness or injury:

- unable to perform any occupation for which they are reasonably suited by education, training or experience and
- under regular medical care and
- not working.

If, for 12 months or more immediately before a claim, the *life insured* has been:

- unemployed (excluding sabbatical leave) or
- on parental or long service leave

then, for the life insured, total disability/totally disabled means the life insured is, because of sickness or injury:

- unable to perform any occupation for which they are reasonably suited by education, training or experience and
- under regular medical care and
- not working.

Business Overheads Cover

For Business Overheads Cover, total disability/totally disabled means that, because of sickness or injury, the life insured is:

- unable to perform at least one income producing duty and under regular medical care and
- not working for more than ten hours per week.

If the *life insured* works for more than ten hours per week, whether or not they're working for reward or working in the *business*, we don't consider them to be totally disabled.

Means...

total disability/ totally disabled

For Income Care Platinum

The life insured is under regular medical care for a sickness or injury and, because of the sickness or injury, is:

- unable to perform an income producing duty and
- not working

Or

- unable to generate, in their main occupation, monthly income greater than 20% of their pre-disability income and
- not generating monthly income greater than 20% of their pre-disability income

Or

- unable to perform their income producing duties for more than the required number of hours; and
- not working for more than the required number of hours,

where the required number of hours is 10 hours per week, except where the life insured was on average working 20 hours or less a week in the 12 months before their sickness or injury, in which case the required number of hours is 5 hours per week.

The above definition changes

lf٠

- the life insured's occupation group is X in the policy schedule and
- the life insured's benefit period is greater than two years and
- the life insured has been totally disabled for two years

the definition changes to mean that the life insured is, because of sickness or injury:

- unable to perform any occupation for which they are reasonably suited by education, training or experience and
- under regular medical care and
- not working.

lf:

- the life insured's occupation group is A in the policy schedule and
- the life insured is an eligible commercial airline pilot or flight engineer within that occupation group and
- the life insured is aged 55 or more

then, for the life insured, total disability/totally disabled means the life insured is, because of sickness or injury:

- unable to perform any occupation for which they are reasonably suited by education, training or experience and
- under regular medical care and
- not working.

If, for 12 months or more immediately before a claim, the *life insured* has been unemployed (excluding sabbatical leave) or on parental or long service leave then, for the *life insured*, total disability/totally disabled means the *life insured* is, because of *sickness* or *injury*:

- unable to perform any occupation for which they are reasonably suited by education, training or experience and
- under regular medical care and
- not working.

This term... Means... total disability/ For a super policy: The life insured suffers from sickness or injury and, because of that sickness or injury, all of the following apply: totally disabled the life insured has ceased to be gainfully employed the life insured is unable to perform an income producing duty the life insured is under regular medical care the life insured is not working. The above definition changes • the life insured's occupation group is H, X or Y in the policy schedule and the life insured's benefit period is greater than two years and the life insured has been totally disabled for two years The definition changes to mean that the life insured is, because of sickness or injury: unable to perform any occupation for which they are reasonably suited by education, training or experience and under regular medical care and not working. lf: the life insured's occupation group is A in the policy schedule and the life insured is an eligible commercial airline pilot or flight engineer within that occupation group and the life insured is aged 55 or more Then, for the life insured, total disability/totally disabled means the life insured suffers from sickness or injury and, because of that sickness or injury, all of the following apply: the life insured has ceased to be gainfully employed the life insured is unable to perform any occupation for which they are reasonably suited by education, training or experience and the life insured is under regular medical care and the life insured is not working. If, for 12 months or more immediately before a claim, the life insured has been on parental or long service leave, then, for the life insured, total disability/totally disabled means the life insured suffers from sickness or injury and, because of that sickness or injury, all of the following apply: the life insured has ceased to be gainfully employed the life insured is unable to perform any occupation for which they are reasonably suited by education, training or experience and the life insured is under regular medical care and the life insured is not working. unemployed/ if permanently employed, loss of employment as a result of being terminated or made redundant by one's employer, unemployment where such loss is not of a voluntary basis if employed on a fixed term contract, loss of employment before the expiry date of the contract as a result of being terminated or made redundant by one's employer, where such loss is not of a voluntary nature In either case, this definition isn't met if the person's loss of employment was immediately preceded by a period of self-employment. Unemployment The lesser of the following amounts: benefit the amount shown as the monthly benefit in the policy schedule, as increased or decreased under the policy

waiting period

the minimum monthly repayment.

If there is no minimum monthly repayment, the Unemployment benefit is nil.

If benefits are payable for part of a month, the Unemployment benefit is divided by 30 to arrive at a daily benefit.

The period shown as such in the policy schedule. How the waiting period works is explained on page 22.

This term... Means... work ending A life insured has a work ending condition if all of the following applies: condition • we have paid benefits under this policy for the life insured's total disability or partial disability for a period of 24 consecutive months (the '24 month disability period') during the 24 month disability period, the life insured actively participated in, and co-operated with, any rehabilitation programs or activities we reasonably requested the life insured to participate in immediately after the 24 month disability period, the life insured is, as a result of the sickness or injury that gave rise to the claim for total disability or partial disability benefits, neither in active employment nor any type of work (whether or not for reward) and this status continues for a period of 3 consecutive months during the 3 consecutive months, the life insured is under regular medical care immediately after the 3 consecutive months, the life insured is, as a result of the sickness or injury that gave rise to the claim for total disability or partial disability benefits, incapacitated to such an extent that they are completely unable to engage in their regular occupation (whether or not for reward) and are unlikely to do so ever again.

Medical definitions.

This term	Means
activities of daily living	Dressing – putting on and taking off clothing.
	Toileting – using the toilet, including getting on and off.
	Mobilising – getting in and out of bed and a chair.
	Maintaining continence – having good control of bowel and bladder function.
	Feeding – getting food from a plate into the mouth.
advanced diabetes mellitus	Advanced diabetes mellitus (either insulin or non-insulin dependent) resulting in at least two of the following criteria:
	 Severe Diabetic Retinopathy resulting in visual acuity uncorrected and corrected of 6/36 or worse in both eyes
	 Severe Diabetic Neuropathy causing motor and/or autonomic impairment
	 Severe Diabetic Nephropathy causing chronic irreversible renal impairment (as measured by a corrected creatinine clearance below the laboratory/ies measured normal range)
	Diabetic Gangrene leading to surgical intervention
	as certified by a relevant medical specialist.
	Other diabetes mellitus complications are excluded.
aplastic anaemia	Bone marrow failure which results in anaemia, neutropenia and thrombocytopenia requiring treatment, with at least one of the following:
	♦ blood product transfusions
	 marrow stimulating agents
	→ immunosuppressive agents or
	 bone marrow transplantation.
bacterial meningitis	The unequivocal diagnosis of bacterial meningitis resulting in a neurological deficit causing permanent and significant functional impairment. The bacterial meningitis must be caused by a proven organism.
benign brain tumour	Diagnosis of:
	a non-malignant tumour arising in the brain,
	◆ an acoustic neuroma or
	◆ a meningioma
	giving rise to increased intracranial pressure which results in neurological deficit.
	The condition must require:
	◆ chemotherapy
	radiotherapy or
	cranial surgery
	for its treatment or removal within 12 months.
	The diagnosis must be confirmed by a <i>relevant medical specialist</i> . The presence of the condition and intracranial pressure must be confirmed by imaging studies such as CT scan or MRI.
	The definition excludes diagnosis of cysts, granulomas, cerebral abscesses, malformations in or of the arteries or veins of the brain, haematomas and tumours in the pituitary gland or spine.
benign brain tumour of	Diagnosis of:
limited extent	a non-malignant tumour arising in the brain or
	an acoustic neuroma.
	The diagnosis must be confirmed by a <i>relevant medical specialist</i> . The presence of the condition must be confirmed by imaging studies such as CT scan or MRI.
	The definition excludes diagnosis of cysts, granulomas, cerebral abscesses, malformations in or of the arteries or veins of the brain, haematomas, meningiomas and tumours in the pituitary gland or spine.
blindness	The permanent loss of sight in both eyes due to sickness or injury to the extent that:
	→ visual acuity is 6/60 or less in both eyes or
	 the visual field is reduced to 20 degrees or less of arc
	whether aided or unaided, and all as certified by a relevant medical specialist.

This term	Means
cancer	Cancer is the presence of one or more malignant tumours that are characterised by the uncontrolled growth and spread of malignant cells and the invasion and destruction of normal tissue.
	This definition of 'cancer' includes each of the following conditions:
	1. Lymphoma (including Hodgkin's and non-Hodgkin's disease)
	2. Leukaemia other than Chronic Lymphocytic Leukaemia equivalent to Rai Stage 0
	3. Multiple myeloma
	4. Malignant bone marrow disorders
	5. Carcinoma in situ of the breast which has resulted in:
	i. the removal of the entire breast, or
	ii. breast conserving surgery and radiotherapy, or
	iii. breast conserving surgery and chemotherapy (chemotherapy means the use of drugs specifically designed to kill or destroy cancer cells)
	6. Carcinoma in situ of the testis
	7. Prostatic cancers that are classified as:
	i. T1bN0M0 or greater, or
	ii. T1aN0M0 with a Gleason Score of 6 or more
	This definition of 'cancer' excludes each of the following conditions:
	1. Cervical dysplasia, LSIL, HSIL, CIN1, CIN2, CIN2/3 and CIN3.
	2. Non melanoma skin cancers including:
	i. intraepidermal carcinomas
	ii. basal cell carcinomas, and
	iii. squamous cell carcinomas of skin
	which have not spread to another organ.
	3. Melanomas which are classified as less than stage T1bN0M0.
	4. A prostatic cancer that is not included in the definition of 'cancer' under the list of inclusions above.
	5. Chronic Lymphocytic Leukaemia equivalent to Rai Stage 0.
	6. A tumour which meets both of the following:
	i. it is described histologically as premalignant or carcinoma in situ; and
	ii. it is not included in the definition of 'cancer' under the list of inclusions above.
	7. A cancer which meets both of the following:
	i. it is classified as less than T1N0M0 as defined by the American Joint Committee for Cancer (AJCC); and
	ii. it is not included in the definition of 'cancer' under the list of inclusions above.
cardiac arrest	Cardiac arrest which meets all of the following:
	• it is due to:
	cardiac asystole or
	ventricular fibrillation with or without ventricular tachycardia
	 it isn't associated with any medical procedure
	 its occurrence is confirmed by an electrocardiogram or, if an electrocardiogram is not available, by such alternative medical evidence we consider reasonable in the circumstances (for example, ambulance or hospital medical reports).
cardiomyopathy	The diagnosis of cardiomyopathy by a <i>relevant medical specialist</i> resulting in significant physical impairment which is classified as Class 3 or greater under the New York Heart Association classification of cardiac impairment.
chronic kidney failure	End stage renal failure presenting as chronic irreversible failure of both kidneys to function as a result of which regular renal dialysis is instituted or renal transplantation is performed.
chronic liver disease	Permanent liver failure resulting in permanent jaundice, ascites and/or encephalopathy.
chronic lung disease	Permanent end stage respiratory failure with FEV1 test results of less than one litre and requiring continuous permanent oxygen therapy.

This term	Means
coma	A state of unconsciousness resulting in the following for at least 72 continuous hours:
	a documented Glasgow Coma Scale score of 6 or less and
	the use of a life support system.
coronary artery bypass surgery	The undergoing of bypass surgery to treat coronary artery disease but excluding angioplasty and intra-arterial procedures.
coronary artery angioplasty	The undergoing of coronary artery angioplasty that is considered necessary by a <i>relevant medical specialist</i> to treat coronary artery disease. The specialist's opinion that the procedure is necessary must be supported by angiographic evidence.
coronary artery angioplasty – triple vessel	Undergoing in the same procedure (or in two procedures no more than 60 days apart) coronary artery angioplasty to three or more different coronary arteries, where a relevant medical specialist considers the procedure(s) necessary to treat coronary artery disease.
critical care	A sickness or injury that has for the first time resulted in the person requiring continuous mechanical ventilation by means of tracheal intubation for ten consecutive days (24 hours per day) in an authorised intensive care unit of an acute care hospital. Sickness or injury as a result of alcohol or non-prescribed drug intake or other self-inflicted means is excluded.
dementia and	Clinical diagnosis of dementia (including Alzheimer's disease) as confirmed by a relevant medical specialist.
Alzheimer's disease	The diagnosis must confirm irreversible failure of brain function resulting in significant cognitive impairment.
	Significant cognitive impairment means a deterioration in the person's Mini-Mental State Examination score to 24 or less, where the deterioration would continue but for any effective treatments.
diabetes mellitus	Diagnosis of Type 1 insulin dependent diabetes mellitus resulting in at least two of the following criteria:
complications	 urinary protein excretion of more than 300mg per day
	 diabetic retinopathy with a minimum severity of at least exudates and/or dot-blot haemorrhages
	 persistent sensory neuropathy
	as certified by a relevant medical specialist.
diplegia	The total and permanent loss of use of both sides of the body, resulting from sickness or injury.
early-stage breast cancer	Diagnosis of carcinoma in situ of the breast.
early-stage cancer	Means any one of the following:
of the cervix uteri	 Cervical intraepithelial neoplasia of the cervix (CIN) of at least CIN2/3.
	 High grade squamous intraepithelial lesions of the cervix (HSIL) categorised as HSIL, HSIL CIN2/3 or HSIL CIN3.
	 Carcinoma in situ of the cervix (CIS).
	All pathology must be confirmed histologically by biopsy.
	Lesions categorised as LSIL, CIN1, CIN2 or HSIL CIN2 are excluded.
early-stage cancer of the fallopian tubes	Diagnosis of carcinoma in situ (limited to tubal mucosa) of a fallopian tube.
early-stage cancer of the vagina	The diagnosis of a carcinoma in situ (or intraepithelial neoplasia) of the vagina.
early-stage cancer of the vulva or perineum	Any tumour described by a <i>relevant medical specialist</i> as carcinoma in situ of the vulva or perineum, which meets the criteria for classification as FIGO Stage I (including Stages IA and IB).
early-stage chronic lymphocytic leukaemia	The diagnosis of Chronic Lymphocytic Leukaemia (CLL) classified as Rai Stage 0.
early-stage melanoma	The diagnosis of a malignant melanoma on biopsy which is classified as stage T1aN0M0.
early-stage ovarian cancer	Diagnosis of carcinoma in situ of an ovary.
early-stage penile cancer	Diagnosis of carcinoma in situ of the penis.
early-stage prostate cancer	Prostatic cancers that are classified as T1aN0M0 and have a Gleason Score of less than 6.
encephalitis	The severe inflammation of brain substance which results in significant neurological sequelae causing either:
	• a permanent whole person impairment of at least 25% (as defined in the 6 th edition of the American Medical
	Association's publication 'Guides to the Evaluation of Permanent Impairment'); or
	 Association's publication 'Guides to the Evaluation of Permanent Impairment'); or the permanent and irreversible inability to perform, without the assistance of another person any one of the activities of daily living

This term	Means
heart attack	The death of part of the heart muscle (myocardial infarction) as a result of inadequate blood supply to the relevant area.
	The diagnosis of myocardial infarction must be confirmed by a relevant medical specialist and evidenced by:
	 a typical rise and/or fall of cardiac biomarkers with at least one biomarker result above the upper limit of the reference range, and
	b. at least one of the following:
	 signs and symptoms of ischaemia consistent with a myocardial infarction;
	 confirmatory new, or presumed new, electrocardiogram (ECG) changes consistent with myocardial infarction; or
	 imaging evidence confirming the new loss of viable myocardium or new regional wall motion abnormality.
	If the above evidence is inconclusive or superseded by technological advances, we will consider other appropriate and medically recognised tests that unequivocally diagnose the occurrence of a myocardial infarction of at least the degree of severity set out above.
	Other acute coronary syndromes where death of the heart muscle has not occurred are excluded.
hemiplegia	The total and permanent loss of use of one side of the body, resulting from sickness or injury.
loss of hearing	Complete and irrecoverable loss of hearing from both ears as a result of sickness or injury, as certified by a relevant medical specialist. This definition isn't met if the person's hearing has been restored through any natural or assisted means, unless the assisted means is a device implanted in the cochlea.
loss of independent	As a result of sickness or injury:
existence	 there is permanent and irreversible inability to perform without the assistance of another person any two of the activities of daily living or
	• the person suffers cognitive impairment that results in them requiring permanent and constant supervision for a continuous period of at least six months. The person's impairment must be established by a medical practitioner we nominate.
	Loss of independent existence due to alcohol or drug abuse is excluded.
loss of speech	The total and irrecoverable loss of the ability to produce intelligible speech as a result of <i>sickness</i> or <i>injury</i> which causes permanent damage to the larynx or its nerve supply or the speech centres of the brain. The loss must be certified by a <i>relevant medical specialist</i> .
loss of use of limbs	The person has suffered, as a result of sickness or injury:
or sight	the total and permanent loss of use of two limbs; or
	 blindness in both eyes; or
	 the total and permanent loss of the use of one limb and blindness in one eye;
	where:
	'limb' means the whole hand below the wrist or whole foot below the ankle
	'blindness' means the permanent loss of sight to the extent that:
	 visual acuity is 6/60 or less or
	 the visual field is reduced to 20 degrees or less of arc
	whether aided or unaided and all as certified by a relevant medical specialist.
loss of use of one limb	The person has suffered, as a result of <i>sickness</i> or <i>injury</i> , the total and permanent loss of use of one 'limb', where limb means the whole hand below the wrist or whole foot below the ankle.
major head trauma	Injury to the head resulting in neurological deficit causing either:
	 the permanent and irreversible inability to perform without the assistance of another person any one of the activities of daily living, or
	• permanent cognitive impairment, where the person has a Mini-Mental State Examination score of 24 or less
	as certified by a relevant medical specialist.

	l
This term	Means
major organ or bone marrow transplant	The person undergoes, or has been placed on a waiting list for, an organ transplant from a human donor for one or more of the following organs:
	kidney
	lung
	pancreas
	heart
	• liver
	small bowel or
	bone marrow.
	The treatment must be considered medically necessary and the condition affecting the organ deemed untreatable by any means other than organ transplant, as confirmed by a <i>relevant medical specialist</i> .
	A 'waiting list' means the waiting list of a Transplantation Society of Australia and New Zealand recognised transplant unit.
medically acquired HIV	Accidental infection with Human Immunodeficiency Virus (HIV) which we believe, on the balance of probabilities, arose from one of the following medically necessary events:
	a blood transfusion
	 transfusion with blood products
	organ transplant to the person
	 assisted reproductive techniques, or
	 a procedure or operation performed by a medical/paramedical practitioner or dentist
	where the relevant event occurred to the person in Australia by a recognised and registered health professional.
	Access to all blood samples taken is required for independent tests, with the right to take additional samples as necessary.
	We won't pay a benefit for medically acquired HIV if, before the accidental infection occurred, the Australian government approved a medical treatment which if applied to the person would:
	 render their HIV inactive and non-infectious to others
	 prevent them from developing AIDS or
	 where they have developed AIDS, cure the AIDS.
meningococcal disease	The diagnosis by a relevant medical specialist of meningococcal septicaemia or meningitis resulting in:
	 permanent whole person impairment of at least 25% (as defined in the 6th edition of the American Medical Association's publication 'Guides to the Evaluation of Permanent Impairment'), or
	the permanent and irreversible inability to perform without the assistance of another person any one of the activities of daily living.
mental illness	Any disorder listed in the Diagnostic and Statistical Manual of Mental Disorders, fifth edition, published by the American Psychiatric Association (APA) or such successor or replacement publication (or, if none, such comparable publication selected by us) current at the time the <i>disability</i> or condition, to which the relevant claim relates, first became apparent.
	It includes, but isn't limited to, mood and anxiety disorders, depressive illness, eating disorders and disorders related to substance abuse or dependency.
	It doesn't include Alzheimer's disease or dementia or any illness or disorders caused by head injuries (except where the dementia or head injury is related to any substance abuse or dependency).
motor neurone disease	The diagnosis of motor neurone disease as certified by a relevant medical specialist.
multiple sclerosis with	The diagnosis of multiple sclerosis as certified by a relevant medical specialist, where the condition:
impairment	 is characterised by demyelination in the brain and spinal cord, evidenced by magnetic resonance imaging or other investigations acceptable to us; and
	 has resulted in more than one episode of well-defined neurological deficit with persisting neurological abnormalities.

This term	Means
multiple sclerosis of	The diagnosis of multiple sclerosis as certified by a relevant medical specialist, where the condition:
limited extent	 is characterised by demyelination in the brain and spinal cord, evidenced by magnetic resonance imaging or other investigations acceptable to us; and
	 has resulted in more than one episode of well-defined neurological deficit without persisting neurological abnormalities.
muscular dystrophy	The diagnosis of muscular dystrophy as certified by a relevant medical specialist.
occupationally acquired hepatitis B or C	Occupationally acquired hepatitis B or hepatitis C where:
	 the virus was acquired by the person as a result of an accident occurring while they were engaging in their occupation as a medical professional and
	there is proof of sero-conversion from: The strict Part of t
	a) Hepatitis B surface antigen negative to hepatitis B surface antigen positive; or
	b) Hepatitis C antibody negative to hepatitis C antibody positive,
	which is demonstrated by testing within six months after the accident.
	Hepatitis B or hepatitis C acquired in any other manner is excluded.
	Any accident that gives rise to a claim must be treated in accordance with the relevant infection control guidelines for the relevant practice body or state health service including, at a minimum, baseline screening with regular screening at six weeks, twelve weeks and six months post event. This screening requires a supporting negative hepatitis B or hepatitis C test performed on material taken after the date of the accident. Blood product and all other blood samples used need to be made available to us for independent testing.
occupationally	Infection with Human Immunodeficiency Virus (HIV) where all of the following are satisfied:
acquired HIV	 the HIV was acquired as a result of an accident, which accident occurred while the person was carrying out their normal occupational duties and while Trauma Cover applied to them
	 an HIV antibody test was taken by the person within seven days after the accident and the test was reported to us in writing within 30 days of the accident
	 the HIV antibody test produced negative results
	 sero-conversion indicating HIV infection occurred within six months of the accident.
	Payment of a benefit for occupationally acquired HIV is subject to:
	 us having access to all blood samples taken by the person for the purpose of enabling us to conduct independent testing and
	the person providing us with such additional samples as we consider necessary.
open heart surgery	Open heart surgery for treatment of cardiac defect(s), cardiac aneurysm or benign cardiac tumour(s).
paraplegia	The total and permanent loss of use of both legs or both arms, resulting from spinal cord sickness or injury.
Parkinson's disease	The diagnosis of Parkinson's disease certified by a relevant medical specialist.
Parkinson's disease with impairment	The diagnosis of Parkinson's disease certified by a <i>relevant medical specialist</i> , confirming that the condition has caused significant progressive physical impairment, likely to continue progressing but for any treatment benefit.
partial blindness	The permanent loss of sight in one eye due to sickness or injury to the extent that:
	 visual acuity is 6/60 or less in one eye or
	A the viewel field is reduced to 20 degrees or loss of are
	 the visual field is reduced to 20 degrees or less of arc
	whether aided or unaided, and all as certified by a relevant medical specialist.
partial loss of hearing	
partial loss of hearing pneumonectomy	whether aided or unaided, and all as certified by a <i>relevant medical specialist</i> . Complete and irrecoverable loss of hearing from one ear as a result of <i>sickness</i> or <i>injury</i> , as certified by a <i>relevant medical specialist</i> . This definition isn't met if the person's hearing has been restored through any natural or
	whether aided or unaided, and all as certified by a <i>relevant medical specialist</i> . Complete and irrecoverable loss of hearing from one ear as a result of <i>sickness</i> or <i>injury</i> , as certified by a <i>relevant medical specialist</i> . This definition isn't met if the person's hearing has been restored through any natural or assisted means, unless the assisted means is a device implanted in the cochlea. The medically necessary and appropriate removal of an entire lung on the recommendation of a <i>relevant medical</i>

This term	Means
repair and replacement of a heart valve	Surgery to replace or repair heart valves, but doesn't include percutaneous valvuloplasty, trans-arterial procedures or other non-surgical techniques.
second primary cancer	A cancer, the cells of which: are found in a different part of the body and are unrelated (as determined by biopsy or equivalent medical evidence) to the Trauma Cover condition, listed under 'Cancer and tumours' in the tables on pages 53 and 54, for which we paid the claim under the original Trauma Cover.
serious injury	An <i>injury</i> that has for the first time resulted in the person being confined to an acute care hospital for a period of 30 consecutive days (24 hours per day) under the full time care of a <i>medical practitioner</i> . <i>Injury</i> as a result of alcohol or non-prescribed drug intake or other self-inflicted means is excluded.
severe burns	Tissue injury caused by thermal, electrical or chemical agents causing deep (third degree) burns to: 20% or more of the body surface area as measured by the age appropriate use of 'The Rule of Nines' or the Lund and Browder Body Surface Chart or both hands, requiring surgical debridement and/or grafting or the face, requiring surgical debridement and/or grafting.
severe Crohn's disease	The confirmed diagnosis of Crohn's disease with ongoing signs and symptoms of inflammatory bowel disease with altered bowel function that: has failed to be controlled by standard therapy including cortisone treatment, and requires permanent immunosuppressive medication.
severe osteoporosis	The person suffers at least two vertebral body fractures or a fracture of the neck of femur due to osteoporosis and has a bone mineral density reading with a T-score of –2.5 or worse (i.e. 2.5 standard deviations below the young adult mean for bone density). This must be measured in at least two sites by dual energy x-ray absorptiometry (DEXA).
	The person must suffer from this condition before they reach their 50th birthday and must at the time be covered for this condition.
severe rheumatoid	The person meets one of the following:
arthritis	 Diagnosis of severe rheumatoid arthritis by a relevant medical specialist where all of the following applies:
	the diagnosis has been confirmed by appropriate radiology and blood tests
	 the person has undergone all reasonable treatment regimens, including but not limited to immunosuppressive and biological agents, as recommended by the person's medical specialist for the rheumatoid arthritis
	 despite undergoing all reasonable treatment regimens as recommended by the specialist, the rheumatoid arthritis has caused the person permanent whole person impairment of at least 25% (as defined in the 6th edition of the American Medical Association's publication 'Guides to the Evaluation of Permanent Impairment').
	The unequivocal diagnosis of severe rheumatoid arthritis by a rheumatologist. The diagnosis must be supported by, and evidence, all of the following criteria:
	 at least a six week history of severe rheumatoid arthritis which involves three or more of the following joint areas:
	 proximal interphalangeal joints in the hands
	 metacarpophalangeal joints in the hands
	 metatarsophalangeal joints in the foot, wrist, elbow, knee or ankle
	• simultaneous bilateral and symmetrical joint soft tissue swelling or fluid (not bony overgrowth alone)
	typical rheumatoid joint deformity and at least two of the following criteria:
	 morning stiffness
	 rheumatoid nodules
	 erosions seen on x-ray imaging
	 the presence of either a positive rheumatoid factor or the serological markers consistent with the diagnosis of severe rheumatoid arthritis.
	Degenerative osteoarthritis and all other arthritides are excluded.

This term	Means
severe ulcerative colitis	The confirmed diagnosis of ulcerative colitis with ongoing signs and symptoms of inflammatory bowel disease with altered bowel function that:
	 has failed to be controlled by standard therapy including cortisone treatment, and
	 requires permanent immunosuppressive medication.
stroke	An infarct or haemorrhage involving the brain or spinal cord, producing neurological symptoms. There must be evidence consistent with stroke on CT, MRI or other appropriate imaging scan. The following are excluded:
	migraines
	 transient ischemic attacks, and
	brain injury resulting from:
	a. trauma, or
	b. vascular disease affecting the eye, optic nerve or vestibular function.
subacute sclerosing panencephalitis	The unequivocal diagnosis of subacute sclerosing panencephalitis.
surgery of the aorta	Surgery to correct a narrowing, dissection or aneurysm of the thoracic or abdominal aorta but not its branches.
surgical removal of a hydatidiform mole	Surgical removal of a hydatidiform mole.
tetraplegia	The total and permanent loss of use of both arms and both legs, together with loss of head movement, resulting from brain or spinal cord sickness or injury.

This page has been left blank intentionally.

Interim Accident Cover Certificate

Comminsure Protection
Income Care, Income Care Plus,
Income Care Platinum
and Business Overheads Cover

The Colonial Mutual Life Assurance Society Limited ABN 12 004 021 809 (CMLA)

We provide interim accident cover (cover) while we are considering your application for Income Care, Income Care Plus, Income Care Platinum or Business Overheads Cover or for an increase in cover (application).

Cover is provided on the terms and conditions set out in this Interim Accident Cover Certificate. You do not have to pay an extra premium for this cover. To the extent that they are relevant, the conditions relating to payment of a claim in the policy you applied for (for an application for an increase in cover, the existing policy conditions apply), apply to your cover.

This cover does not apply to you:

- if the cover you are applying for is intended to replace other cover you have with CMLA, or
- if, at the time this certificate is issued, cover of the same type exists in respect of the life to be insured and that cover relates to an application for cover which is the same as, or similar to, the cover the subject of the application to which this cover relates.

I Commencement of cover

Cover commences on the date CMLA holds your fully completed application and a cheque in payment of the first premium or, if premium payment is not by cheque, an effective direct debit request/credit card authority. Cover is subject to your premium payment being credited to CMLA by the relevant financial institution.

2 Period of cover

Your cover will automatically end on the earliest of the following dates:

- 90 days from the date this cover commences
- the date we accept your application on standard or special terms
- the date we decline your application
- the date your application is withdrawn, and
- the date we advise you that this cover is cancelled.

3 Monthly accident benefit

Income Care/Income Care Plus/Income Care Platinum

If your application is for cover under Income Care, Income Care Plus or Income Care Platinum, we will, on a monthly basis, pay you a monthly accident benefit if the life to be insured suffers total disability as a result of an accident. We will start paying the monthly accident benefit if total disability as a result of the same accident continues after the waiting period selected in your application for the relevant cover (for an application for an increase in cover, the existing waiting period applies), and the benefit will only be paid for the period of total disability or six months, whichever is the lesser. The monthly accident benefit is payable for only one period of total disability and is not payable for any subsequent period. The monthly accident benefit in this case is the lesser of the following amounts:

- \$5,000
- the total of the monthly benefit and any super continuance monthly benefit you applied for in your application for the relevant cover in respect of the life to be insured
- the total of the monthly benefit and any super continuance monthly benefit which would normally be offered by us based on underwriting rules.

Business Overheads Cover

If your application is for Business Overheads Cover, we will, on a monthly basis, pay you a monthly accident benefit if the life to be insured suffers total disability as a result of an accident. We will start paying the monthly accident benefit if total disability as a result of the same accident continues after the waiting period selected in your Business Overheads Cover application (for an application for an increase in cover, the existing waiting period applies), and the benefit will only be paid for the period of total disability or six months, whichever is the lesser. The monthly accident benefit is payable for only one period of total disability and is not payable for any subsequent period.

This certificate must be retained by the applicant/life to be insured.

Continued overleaf.



The monthly accident benefit in this case is the lesser of the following amounts:

- \$5,000
- the business overheads monthly benefit you applied for in your application for the cover in respect of the life to be insured
- the business overheads monthly benefit which would normally be offered by us based on underwriting rules.

We will pay the monthly accident benefit in the month immediately following the month during which you became entitled to it. Where the benefit is payable for part of a month, the monthly accident benefit is divided by 30 to arrive at a daily benefit.

4 Definitions

For the purposes of this cover:

- 'accident' means bodily injury caused solely and directly by violent, accidental, external and visible means, independent of any other cause and which occurs while this cover applies
- 'life to be insured' means the person named as such in the application
- 'total disability' has, to the extent relevant, the meaning set out in the policy you applied for (for an application for an increase in cover, the existing policy meaning applies), but must be the result of an accident
- 'waiting period' is the waiting period you selected in your application for the relevant policy (for an application for an increase in cover, the existing policy meaning applies) and otherwise has, to the extent relevant, the meaning set out in that policy
- 'you' the person or persons named as the applicant in the application.

5 Exclusions

A monthly accident benefit will not be paid under this cover if the total disability is caused directly or indirectly by:

- suicide or any attempt at suicide
- self-inflicted injury or infection
- the taking of drugs other than prescribed by a medical practitioner
- the taking of alcohol
- an injury the life to be insured suffers while outside of Australia
- a physical condition which you knew about before this cover commenced
- engaging in any pursuit or occupation that we would not normally cover on standard terms
- participation in criminal activity
- an act of war (whether declared or not).

6 Application for insurance

If you are eligible to make a claim under this cover, it may not prevent your application from being accepted. However, we will take into account the change in the health of the life to be insured when assessing your application and we may decline your application or apply special loadings, conditions and exclusions.

Interim Accident Cover Certificate

Comminsure Protection Total Care Plan Super (including Income Care Super) and SMSF Plan

The Colonial Mutual Life Assurance Society Limited ABN 12 004 021 809 (CMLA)

We provide interim accident cover (cover) while we are considering your application for Total Care Plan, Total Care Plan Super or the SMSF Plan or for an increase in cover under one of these policies (application).

The circumstances in which we will pay a benefit under this cover and the amount of the benefit vary according to the benefits you applied for in your application.

Cover is provided on the terms and conditions set out in this Interim Accident Cover Certificate. You do not have to pay an extra premium for this cover. To the extent that they are relevant, the conditions in the policy you applied for relating to payment of a claim apply to your cover (for an application for an increase in cover, the existing policy conditions apply).

This cover does not apply to you if:

- the cover you are applying for is intended to replace other cover you have with CMLA;
- the cover you are applying for is income protection cover under the SMSF Plan or Total Care Plan Super to which the split IP arrangement described in the Comminsure Protection PDS is to apply; or
- the cover you are applying for is TPD Cover under the SMSF Plan or Total Care Plan Super to which the split TPD Cover arrangement described in the Comminsure Protection PDS is to apply.

Also, the income protection cover set out in paragraph 4 of this certificate does not apply to you if, at the time this certificate is issued, cover of the same type exists in the respect of the life to be insured and that cover relates to an application for income protection cover which is the same as, or similar to, income protection cover under Total Care Plan Super or the SMSF Plan.

A lump sum benefit is payable only once under this cover.

I Commencement of cover

Cover commences on the date CMLA holds your fully completed application and a cheque in payment of the first premium or, if premium payment is not by cheque, an effective direct debit request/credit card authority or rollover authority. Cover is subject to your premium payment being credited to CMLA by the relevant financial institution or superannuation fund.

2 Period of cover

Your cover will automatically end on the earliest of the following dates:

- 90 days from the date this cover commences
- the date we accept your application on standard or special terms or decline your application
- the date your application is withdrawn, and
- the date we advise you that this cover is cancelled.

3 Lump sum benefits

Life Care

If you applied for Life Care, we will pay a benefit if the life to be insured dies as a result of an accident. Death must occur within 90 days of the accident.

The amount of the benefit is the lesser of:

- \$1,000,000, and
- the amount of Life Care you applied for.

Trauma Cover

If you applied for Trauma Cover, we will pay a benefit if the life to be insured survives for 14 days after suffering one of the following medical conditions as a result of an accident:

- Major Head Trauma
- Tetraplegia
- Paraplegia
- Blindness
- Quadriplegia
- Severe Burns
- Hemiplegia
- Loss of use of Limbs or Sight
- Diplegia.

These medical conditions have the meanings set out in the Total Care Plan policy you applied for (for an application for an increase in cover, the existing policy definitions apply), but the medical condition must be the result of an accident.

The amount of the benefit payable is the lesser of:

- \$1,000,000, and
- the amount of Trauma Cover you applied for.

Total and Permanent Disablement (TPD) Cover

If you applied for TPD Cover, we will pay a benefit if the life to be insured is totally and permanently disabled as a result of an accident. The TPD definition that applies is that which would have applied under the policy had we accepted your application, but TPD must be the result of an accident.

This certificate must be retained by the applicant/life to be insured.

Continued overleaf.



The amount of the benefit payable is the lesser of:

- \$1,000,000, and
- the amount of TPD Cover you applied for.

Child Cover

If you applied for Child Cover, we will pay a benefit if the child life to be insured dies as a result of an accident or suffers one of the following medical conditions as a result of an accident:

- Major Head Trauma
- Tetraplegia
- Paraplegia
- Blindness
- Quadriplegia
- Severe Burns
- Hemiplegia
- Loss of use of limbs or Sight
- Diplegia.

These medical conditions have the meanings set out in the Total Care Plan policy you applied for (for an application for an increase in cover, the existing policy definitions apply), but the medical condition must be the result of an accident.

In the event the child life to be insured dies, the death must occur within 90 days of the accident for a benefit to be payable under this cover.

If we pay a benefit for death, we will not pay a benefit for any of the medical conditions and if we pay a benefit for one of the medical conditions, we will not pay the benefit for death or any other medical condition.

The amount of the benefit payable is the lesser of:

- \$100,000, and
- the amount of the Child Cover you applied for.

4 Income Protection

If you applied for new income protection cover under Total Care Plan Super or the SMSF Plan or for an increase in cover under one of these policies, we will, on a monthly basis, pay you a monthly accident benefit if you, as the life to be insured, suffers total disability as a result of an accident.

We will start paying the monthly accident benefit if total disability as a result of the same accident continues after the waiting period, and the benefit will only be paid for the period of total disability or six months, whichever is the lesser. The monthly accident benefit is payable for only one period of total disability and is not payable for any subsequent period.

The monthly accident benefit in this case is the lesser of the following amounts:

- \$5,000
- the total of the monthly benefit you applied for in your application
- the total of the monthly benefit which would normally be offered by us based on underwriting rules
- the average monthly income you received during the 12 months before your total disability.

5 Definitions

For the purposes of this cover:

- 'accident' means bodily injury caused solely and directly by violent, accidental, external and visible means, independent of any other cause and which occurs while this cover applies
- 'child to be insured' means the person named as such in the application
- 'life to be insured' means the person named as such in the application
- 'monthly income' has, to the extent relevant, the meaning set out in the income protection cover you applied for (for an application for an increase in cover, the existing meaning applies)
- 'total disability' has, to the extent relevant, the meaning set out in the income protection cover you applied for (for an application for an increase in cover, the existing meaning applies), but must be the result of an accident
- 'waiting period' is the waiting period you selected in your application (for an application for an increase in cover, the existing meaning applies) and otherwise has, to the extent relevant, the meaning set out in the income protection cover you applied for
- 'you' means the person or persons named as the applicant in the application.

6 Exclusions

A benefit will not be paid if death, a medical condition, total and permanent disablement or total disability is caused directly or indirectly by:

- suicide or any attempt at suicide
- self-inflicted injury or infection
- the taking of drugs other than prescribed by a medical practitioner
- the taking of alcohol
- an injury the life to be insured or child life to be insured suffers while outside Australia
- a physical condition which the policy owner/s or the life to be insured knew about before this cover commenced
- engaging in any pursuit or occupation that we would not normally cover on standard terms
- participation in criminal activity
- an act of war (whether declared or not).

Nor will we pay a benefit under this cover if the child life to be insured's death or medical condition is caused directly or indirectly by an injury or infection inflicted on a child life to be insured by you or a life to be insured or by the child life to be insured's parent or legal guardian or by any other person who has responsibility for the care of the child life to be insured or who resides with the child life to be insured.

7 Application for insurance

If you are eligible to make a claim under this cover, it will not prevent your application from being accepted. However, we will take into account the change in the health of the life to be insured when assessing your application and we may decline your application or apply special loadings, conditions and exclusions. If you are eligible to make a claim under this cover in respect of a child life to be insured, we will not accept your application for Child Cover.

